

OKLAHOMA COUNTY ADOPTED BUDGET FY 2020-21 TABLE OF CONTENTS

Elected Officials and Board Members	1
Excise Board Members and District Attorney	2
Transmittal Letter	3
Adoption of Budget	5
Certification of Excise Board	6
Affidavit of Publication	7
Summary Schedules:	
Budget Summary	11
Fund Schedules:	
General Fund	12
Special Revenue Funds	26
Capital Projects Funds	53
Debt Service	64
Internal Service Funds	68
Departmental Summaries	
Elected Officials	72
BOCC Departments	82
Appendix	
Fund and Cost Center Listings	119
Vehicles by Department	121

Oklahoma County Elected Officials



Carrie Blumert, **Commissioner District 1**



Brian Maughan, **Commissioner District 2**



Kevin Calvey, **Commissioner District 3**



David B. Hooten, **County Clerk**





Forrest "Butch" Freeman, **County Treasurer**



Larry Stein, **County Assessor**



Rick Warren, **Court Clerk**



P.D. Taylor, **County Sheriff**

Oklahoma County Excise Board Members







Melvin Combs, Vice-Chairman



Patrick Crawley-Member

The Excise Board is responsible for examination and final approval of the County budget. The Board is comprised of three members one appointed by each of the following: Oklahoma Tax Commission, Board of County Commissioners, and the District Judges.



David Prater, District Attorney

Budget EvaluationTeam

The County Elected Officials established a team of finance and management staff to assist in evaluation of the budget requests and budget process improvements. Special thanks to the following individuals who served on this team:

Cody Compton, Commissioner's Office, District 1 Christie Tretheway-Miller, County Treasurer's Office Danny Lambert, County Clerk's Office Danny Honeycutt, County Sheriff's Office Amy Laurent, County Court Clerk's Office Mike Morrison, County Assessor's Office Brandi Mertens, Commissioner's Office, District 2 Myles Davidson, Commissioner's Office, District 3



DAVID B. HOOTEN

OKLAHOMA COUNTY CLERK

TO THE CITIZENS OF OKLAHOMA COUNTY, OKLAHOMA

June 18, 2020

The Budget Board of Oklahoma County met in a special meeting on May 21st to develop the 2020-2021 Budget. The Board received estimates of needs from all County Departments for the fiscal year 2020-2021. The total General Fund budget requests along with estimated transfers out totaled \$106,915,054. Available general fund revenues including budgetary fund balance for the fiscal year 2020-2021 were estimated at \$105,693,802.

After much deliberation, the Board reduced requests to available revenues and proposed a balanced budget for public hearing on June 11, 2020. The final Budget was adopted on May 21, 2020.

The Board's commitment to fiscal responsibility by appropriating tax dollars prudently without requesting new sources of income from the taxpayers is commendable.

Oklahoma County follows the guidelines of the County Budget Act as set out in Title 19, Section 1410 of Oklahoma Statutes in developing and approving a balanced budget:

- § 1410. Fund Budgets required Format Contents
- A. At least thirty (30) days prior to the beginning of each fiscal year, a budget for each fund of the county for which a budget is required shall be completed by the county budget board. Each budget shall provide a complete financial plan for the budget year. The budget format shall be as prescribed by the State Auditor and Inspector. The format shall contain at least the following in tabular form for each fund, itemized by department and account within each fund:
 - 1. Actual revenues and expenditures for the immediate prior fiscal year;
 - 2. Estimated actual revenues and expenditures for the current fiscal year; and
 - 3. Estimated revenues and proposed expenditures for the budget year.

The Board has made every effort to comply with the purpose of the Budget Act which is:

- 1. Establish uniform and sound fiscal procedures for the preparation, adoption, execution and control of budgets;
- 2. Enable counties to make financial plans for both current and capital expenditures and to ensure that their executive staffs administer their respective functions in accordance with adopted budgets;
- 3. Make available to the public and investors sufficient information as to the financial conditions, requirements and expectations of the county government;

4. Assist county governments to improve and implement generally accepted accounting principles as applied to governmental accounting, auditing, and financial reporting and standards of governmental finance management.

The Budget Board plan as presented herein is an estimate and cannot be finalized because it is not possible to know with certainty the operating reserve or actual income before June 30th of any fiscal year. These estimates will be adjusted and presented for final approval at the same time the ad valorem levies for the general fund and debt service fund are presented for Excise Board approval. Depending on revised figures, budgets may be increased or decreased in September.

The Chairman of the Board would like to thank every member of the Budget Board for their dedication to fiscal responsibility and cooperation in the meetings, leading to a balanced budget.

Very truly yours,

Kevin Calvey, Chairman

Oklahoma County Budget Board

Forrest "Butch" Freeman,

Vice-Chairman

Oklahoma County Budget Board

ATTEST:

David B. Hooten, Secretary

Oklahoma County Budget Board

ADOPTION OF COUNTY BUDGET

STATE OF OKLAHOMA, COUNTY OF OKLAHOMA

We, the members of the Budget Board of said County and State, do hereby certify that we have adopted the Oklahoma County Budget as is herewith presented this 18th day of June, 2020. Please be aware that the budget plan as presented herein is an estimate and cannot be finalized because it is not possible to know with certainty the operating reserve or actual income before June 30th of any fiscal year. These estimates will be adjusted and presented for final approval at the same time the ad valorem levies for the general fund and debt service fund are presented to this Board for approval. Depending on revised figures, budgets may be increased or decreased. Final approval on this Budget will be done by this Board in September.

OKLAHOMA COUNTY BUDGET BOARD

KEVIN CALVEY CHAIRMAN

FORREST "BUTCH" FREEMAN VICE-CHAIRMAN

ATTEST:

DAVID B. HOOTEN, SECRETARY TO OKLAHOMA COUNTY BUDGET BOARD

CERTIFICATION OF EXCISE BOARD

STATE OF OKLAHOMA, COUNTY OF OKLAHOMA

We, the undersigned members of the Oklahoma County Excise Board, certify that we have examined the recommended budget of the Oklahoma County Budget Board and do herewith approve said Budgets this 15th day of June, 2020. Please be aware that the Budget plan as presented herein is an estimate and cannot be finalized because it is not possible to know with certainty the operating reserve or actual income by June 30th of any fiscal year. These estimates will be adjusted and presented for final approval at the same time the ad valorem levies for the general fund and debt service fund are presented to this Board for approval. Depending on revised figures, budgets may be increased or decreased. Final approval on this Budget will be done by this Board in September.

OKLAHOMA COUNTY EXCISE BOARD

RANDEL SHADID, CHAIRMAN

MELVÍN COMBS JR, VICE-CHAIRMAN

PATRICK CRAWLEY

MEMBER

ATTEST:

DAVID B. HOOTEN, COUNTY CLERK

SECRETARY TO THE BOARD

AFFIDAVIT OF PUBLICATION

STATE OF OKLAHOMA, COUNTY OF OKLAHOMA:

Personally appeared before me, the undersigned notary public, David B. Hooten, County Clerk of Oklahoma County and State aforesaid, who being first duly sworn according to law, deposes and says: that she complied with the law by having the notice of the date, time and place of the public hearing, together with the proposed budget summaries, for the fiscal year 2020-2021 published in one issue of the Journal Record, a legally-qualified newspaper of general circulation in said County; a copy of the proof of publication is herewith attached and made a part hereof.

19007420

DAVID B. HOOTEN

OKLAHOMA COUNTY CLERK

Subscribed and sworn to before me this 16 day of June, 2020.

THE CUBLICATION OF THE PROPERTY OF THE PROPERT

My commission number 19007420

500

This page intentionally left blank

NOTICE OF PUBLIC HEARING

Notice is hereby given that the County Budget Board of Oklahoma County, Oklahoma, will hold a public hearing beginning at 10:00 a.m. on Thursday, June 11, 2020, at the Oklahoma County Office Building, Meeting Room 204, 320 Robert S. Kerr Avenue for the purpose of accepting the following proposed budget.

OKLAHOMA COUNTY, OKLAHOMA Fiscal Year 2020-2021 Proposed Budget Summary Revenues

Fis	scal Year 2020-2021 Proposed Budget Summary Revenues		PROPRIETARY			
		GOVERNMENT	TAL FUNDS		FUNDS	Total
SOURCE	General	Special	Capital	Debt	Internal	Proposed
PROPERTY TAX	Fund	Revenue	Projects	Service	Service	Revenues
Advalorem Tax - Current	73,652,445			6,106,642		79,759,087
Interest and Penalties on Del. Taxes						-
Advalorem Tax - Prior	2,217,019			242,965		2,459,984
Misc. Property Taxes	354,776			77,767		432,543
CHARGES FOR SERVICES						
County Clerk Fees	4,660,504	296,823				4,957,327
County Treasurer Fees	6,950					6,950
Public Records Sheriff's Service Fees	7,837	2 924 500				7,837
Sheriff's Fees & Reimb		3,824,590				3,824,590
Bail Bond Fees		42,438				42,438
Planning Commission Fees		300,373				300,373
Treasurer Mtg Fee		133,169				133,169
Assessor Revolving Fees		15,441				15,441
Court Services Fees		67,411				67.411
Drug Court-User Fees		87,980				87,980
Juvenile Fees		10,801				10,801
Misc Charges	3,030	ŕ				3,030
INTERGOVERNMENTAL						
FROM STATE						
Motor Vehicle Stamps	340,017					340,017
Motor Vehicle Collections	1,058,324	5,121,144				6,179,468
Court Fund	670,986					670,986
Gas Tax		3,657,326				3,657,326
Fuel Tax		1,685,531				1,685,531
Gross Production	2 002 000	578,599				578,599
Juvenile Detention Services	2,883,880					2,883,880
Election Board Reimb	148,892					148,892
DA Revolving	150,000	1 010 066				150,000
Inmate Boarding Fees-State		1,010,066				1,010,066
Road Projects-City/State/Federal Sheriff Grants		2,289,162 648,310				2,289,162 648,310
FROM LOCAL		046,510				046,510
Revaluation - Cities & Schools	4,648,156					4,648,156
Inmate Boarding Fees-Cities	1,010,130	510,340				510,340
Jail-Other County Reimb		341,159				341,159
Offender Fees		373				373
Reimbursements-City		-				-
FROM FEDERAL:						
Juvenile Grants		317,183				317,183
Emergency Mgmt Grants		98,855				98,855
U.S. Treasury		47,291,598				47,291,598
MISCELLANEOUS:						
UCC/Record Preservation Fees		1,802,133				1,802,133
Resale Property		6,849,348				6,849,348
Commissary Fees		1,523,578				1,523,578
Drug Court -Mental Health		522,410				522,410
Contributions/Donations	112 211	-				-
Public Bldg Authority Admin Overhead/Reimt	113,311	572.012				113,311
Criminal Justice Authority Reimb	64,934	572,013				636,947
Royalty Rental	29,305 34,070					29,305 34,070
Remington Park-Off Track	30,926					30,926
Insurance Premiums/Reimbursements	30,920				20,487,427	20,487,427
All Other Miscellaneous	421,574	677,260	1,238,554		20,707,727	2,337,388
INTEREST INCOME	200,000	299,807	85,687	87,517	9	673,019
TOTAL REVENUES	91,696,933	80,575,221	1,324,241	6,514,891	20,487,436	200,598,723
OPERATING TRANSFERS IN (OUT)	(6,298,466)	-	1,228,466	- ,- -	4,270,000	(800,000)
BEGINNING FUND BALANCE	13,996,869	32,311,598	5,813,765	6,279,603	1,404,436	59,806,270
TOTAL REVENUES & FUND BALANCE	99,395,336	112,886,819	8,366,472	12,794,494	26,161,871	259,604,993

OKLAHOMA COUNTY, OKLAHOMA Fiscal Year 2020-2021 Proposed Budget Summary Expenditures

Comman	Fiscal Yo	ear 2020-2021 P	roposed Budget	PROPRIETARY			
Central Covernment	-		Special	Capital			
General Government	GENERAL FUND	Fund	Revenue	Projects	Service	Service	Expenditures
General Reserve							
Commissioners							
Ausson Kerbalanian							
Assess Revisitation							
Tensarer							
County Clerk							
Excise and Equalization							
County Audit							
District Attorney- Scalet							
District Attermers - Country		,					
Purchasiang 435.97	District Attorney - County						
Election Board 1,690,109							
Health & Safety/BOCCHR							
Semilation							
Facilities Management-Main	3						
Facilities Mgmr - Custodial							
Cours Services 982,098 982,0							
Public Safery Sheriff- Devention	2						
Sherif-Dennion Sp.218.508 Sherif-Law Enforcement 10,149.214 Juvenile Instice-Detention 5,300,019 5,3		702,070					702,070
Juvenile Justice-Bueranin		30,218,508					30,218,508
Junealie Justice-Buream							
Emergency Management							
Healink Welfare							
Social Services		303,140					303,140
Calure & Recreation Free Fair 62,245		2,291,649					
Fee Fair		200,000					200,000
Rodax Highway District		62.245					62.245
Highway - District		62,243					62,243
Highway - District 2 394,936 418,140 Highway - District 3 418,140 418,140 Planning Commission 187,140 187,140 Engineer 605,928 SPECIAL REVENUE FUNDS Highway Cash 16,396,216 50,962,16 CBRI (County Bridge and Road Improvement) 1,071,957 1,071,957 Resale Property 5,046,410 5,046,410 Treasurer's Mortgage Fee 203,838 50 203,841 County Clerk Lien Fee 534,844 534,844 534,844 County Clerk Records Mgmt & Preservation 1,148,710 1,148,710 Sheriff Special Revenues 3,833,419 5,449,816 Sheriff Special Revenues 3,833,419 5,493,414 Sheriff Special Revenues 3,833,419 5,492,41 Juvenile Pobation Fees 92,700 9 9,200 Juvenile Pobation Fees 92,700 9 9,200 Juvenile Pobation Fees 96,18 9,618 Local Emergency Hanning Committee 56,232 9 Emergency Mana		568,613					568,613
Panning Commission 187,140 605,928 575CLL REVENUE FUNDS 605,928 575CLL REVENUE FUNDS 605,928 575CLL REVENUE FUNDS 605,928 605,		394,936					394,936
Engineer 605,928 SPECTAL REVENUE FUNDS 605,928 Highway Cash 16,396,216 6.396,216 CBRI (County Bridge and Road Improvement) 1,071,957 6.306,216 1,071,957 Resale Property 5,046,410 5,046,410 5,046,410 Treasurer's Mortgage Fee 203,983 323,3680 203,3680 County Clerk UCC Central Filing Fee 534,844 4 534,844 534,844 54,449,816 533,844 534,844 54,449,816 54,249,816 54,449,816 54,449,816 54,449,816 54,449,816							
PSPECTAL REVENUE FUNDS							
Highway Cash 16,396,216 1		005,928					003,928
Sold-6,110 Sol			16,396,216				16,396,216
Tensurer's Mortgage Fee			, ,				
County Clerk Lien Fee							
County Clerk WCC Central Filing Fee 534,844 534,844 County Clerk Records Mgmt & Preservation 1,148,710 1,148,710 Sheriff Special Revenues 3,583,419 3,583,419 Sheriff Grant Funds 289,385 289,385 Assessor Revolving Fee 56,452 3,583,419 Juvenile Probation Fees 92,700 92,700 Juvenile Work Restitution 1,000 305,263 Planning Commission Fund 254,543 305,263 Planning Commission Fund 254,543 365,252 Local Emergency Planning Committee 9,618 9,618 Emergency Management 556,230 56,230 Court Services Fees 177,272 98,801 Drug Court Funds 98,801 98,801 SHINE Program Fund 98,801 98,801 MIS Special Revenue Fund 589,446 47,291,598 CAPTAL PROJECTS 47,291,598 47,291,598 CAPTAL PROJECTS 1228,466 12,284,66 CAPTAL PROJECTS 1228,466 12,284,66 CAPTAL PROJECTS 47							
County Clerk Records Mgmt & Preservation 1,148,710 5,449,816							
Sheriff Special Revenues 3,583,419 Sheriff Grant Funds 289,385 Assessor Revolving Fee 56,452 Juvenile Probation Fees 92,700 Juvenile Work Restitution 1,000 Juvenile Work Restitution 1,000 Juvenile Grant Fund 305,263 Planning Commission Fund 254,543 Local Emergency Planning Committee 9,618 Emergency Management 556,230 Court Services Fees 177,272 Community Sentencing 177,272 Drug Court Funds 589,446 Mental Health Court Funds 98,801 Special Revenue Fund 98,801 Special Revenue Fund 98,801 Special Revenue Fund CARES Act 47,291,598 Capital Regular 47,291,598 Capital Regular 1,228,466 Capital Regular 1,228,466 Capital Regular 1,228,466 Capital Regular 316,584 Tinker Clearing I 316,584 Jail Facility 7,511 Sale of Property 27,983 <td></td> <td></td> <td></td> <td></td> <td></td> <td></td> <td>1,148,710</td>							1,148,710
Sheriff Grant Funds 289,385 Assessor Revolving Fee 56,452 Juvenile Probation Fees 92,700 Juvenile Work Restitution 1,000 Juvenile Work Restitution 1,000 Juvenile Grant Fund 305,263 Planning Commission Fund 254,543 Local Emergency Planning Committee 9,618 Emergency Management 556,230 Court Services Fees 177,272 Community Sentencing 556,230 Drug Court Funds 589,446 Mental Health Court Funds 98,801 Special Revenue Fund 98,801 Special Projects Fund-CARES Act 47,291,598 CAPITAL PROJECTS Capital Regular 1,228,466 Capital Projects Fund-CARES Act 47,291,598 Tinker Clearing II Sale of Property 316,584 Jail Facility 7,511 Sale of Property 27,983 County Bond 2008 27,983 County Bond 2008 8,927,020 DEBT SERVICE FUND 8,927,020							
Assessor Revolving Fee 56,452 Juvenile Probation Fees 92,700 Juvenile Work Restitution 1,000 Juvenile Work Restitution 1,000 Juvenile Grant Fund 305,263 Planning Commission Fund 254,543 Local Emergency Planning Committee 9,618 Emergency Management 556,230 Court Services Fees 177,272 Community Sentencing 589,446 Mental Health Court Funds 589,446 Mental Health Court Funds 98,801 SHINE Program Fund 89,801 MISS Special Revenue Fund 47,291,598 Special Projects Fund-CARES Act 47,291,598 CAPITAL PROJECTS 47,291,598 CAPITAL PROJECTS 1,228,466 Capital Districts 47,291,598 Tinker Clearing I 1,228,466 Capital Property 1,228,466 Capital Property 2,716,908 Tinker Clearing II 316,584 Jail Facility 8,927,020 County Bod 2008 1,449,259 DEBT SERVICE FUND							
Juvenile Probation Fees 92,700 1,000 1			,				
Juvenile Work Restitution	•						
Planning Commission Fund 254,543 Local Emergency Planning Committee 9,618 9,618 Emergency Management 556,230 556,230 Court Services Fees 177,272 177,272 Community Sentencing 589,446 \$89,446 Drug Court Funds 98,801 \$89,446 Mental Health Court Funds 98,801 \$89,801 SHINE Program Fund \$89,801 \$89,801 MIS Special Revenue Fund \$89,801 \$89,801 SPETAL PROJECTS \$89,801 \$89,801 Capital Projects Fund-CARES Act \$47,291,598 \$47,291,598 CAPITAL PROJECTS \$89,801 \$1,228,466 \$1,228,466 Capital Districts \$474,489 \$474,489 \$1,698 Tinker Clearing I \$1,698 \$1,698 \$1,698 Tinker Clearing II \$7,511 \$1,7511 \$1,698 Tinker Clearing II \$1,492,599 \$8,927,020 \$2,998 County Bond 2008 \$1,449,259 \$8,927,020 \$8,927,020 Total ESTINAL SERVICE FUND \$8,927,02	Juvenile Work Restitution						
Local Emergency Planning Committee							
Emergency Management 556,230 556,230 556,230 177,272 <td></td> <td></td> <td></td> <td></td> <td></td> <td></td> <td></td>							
Court Services Fees							
Community Sentencing							
Mental Health Court Funds SHINE Program Fund 98,801 99,801 99,801 99,801 99,801 99,801 99,801 99,801 99,801 99,801 99,801 99,801 90,801 90,801							
SHINE Program Fund MIS Special Revenue Fund 47,291,598 47,291,598 Special Projects Fund-CARES Act 47,291,598 47,291,598 CAPITAL PROJECTS Capital Regular 1,228,466 1,228,466 Capital Districts 474,489 474,489 Tinker Clearing I 16,908 716,908 Tinker Clearing II 316,584 316,584 Jail Facility 7,511 57,511 Sale of Property 7,511 7,511 7,511 Sale of Property-OSU 27,983 27,983 27,983 County Bond 2008 1,449,259 8,927,020 8,927,020 DEBT SERVICE FUND 8,927,020 8,927,020 8,927,020 INTERNAL SERVICE FUNDS Employee Benefits Fund 25,001,478 25,001,478 Worker's Compensation Fund 25,001,478 799,579 799,579 Self Insurance Fund 8,927,020 25,857,891 221,992,790 TOTAL ESTIMATED EXPENDITURES 99,395,336 83,391,344 4,221,199 8,927,0							
MIS Special Revenue Fund Special Projects Fund-CARES Act			98,801				98,801
Special Projects Fund-CARES Act 47,291,598 CAPITAL PROJECTS 47,291,598 Capital Regular 1,228,466 1,228,466 Capital Districts 474,489 474,489 Tinker Clearing I 716,908 716,908 Tinker Clearing II 316,584 316,584 Jail Facility 7,511 5 7,511 Sale of Property 27,983 27,983 27,983 27,983 County Bond 2008 27,983 8,927,020 8,927,020 8,927,020 INTERNAL SERVICE FUND 8,927,020 8,927,020 799,579 799,579 Employee Benefits Fund 25,001,478 25,001,478 979,579 799,579 799,579 Self Insurance Fund 56,834 76,834 56,834 707AL ESTIMATED EXPENDITURES 99,395,336 83,391,344 4,221,199 8,927,020 25,857,891 21,792,790 TOTAL ESTIMATED ENDING FUND BALANCE 29,495,475 4,145,273 3,867,473 303,981 37,812,203							
Capital Regular 1,228,466 1,228,466 Capital Districts 474,489 474,489 Tinker Clearing I 716,908 716,908 Tinker Clearing II 316,584 316,584 Jail Facility 7,511 5 Sale of Property 7,511 7,511 Capital Property-OSU 27,983 27,983 County Bond 2008 1,449,259 8,927,020 8,927,020 INTERNAL SERVICE FUND 8,927,020 8,927,020 8,927,020 Employee Benefits Fund 25,001,478 25,001,478 799,579 Worker's Compensation Fund 56,834 799,579 799,579 Self Insurance Fund 56,834 56,834 56,834 TOTAL ESTIMATED EXPENDITURES 99,395,336 83,391,344 4,221,199 8,927,020 25,857,891 221,792,790 TOTAL ESTIMATED ENDING FUND BALANCE 29,495,475 4,145,273 3,867,473 303,981 37,812,203			47,291,598				47,291,598
Capital Districts 474,489 474,489 Tinker Clearing I 716,908 716,908 Tinker Clearing II 316,584 316,584 Jail Facility 7,511 5,7511 Sale of Property 27,983 27,983 County Bond 2008 1,449,259 8,27,020 DEBT SERVICE FUND 8,927,020 8,27,020 INTERNAL SERVICE FUNDS 25,001,478 25,001,478 Employee Benefits Fund 25,001,478 799,579 Worker's Compensation Fund 56,834 799,579 799,579 Self Insurance Fund 56,834 56,834 TOTAL ESTIMATED EXPENDITURES 99,395,336 83,391,344 4,221,199 8,927,020 25,857,891 221,792,790 TOTAL ESTIMATED ENDING FUND BALANCE 29,495,475 4,145,273 3,867,473 303,981 37,812,203							
Tinker Clearing I 716,908 716,908 Tinker Clearing II 316,584 316,584 Jail Facility 7,511 5,511 Sale of Property - - Capital Property-OSU 27,983 27,983 County Bond 2008 1,449,259 8,927,020 DEBT SERVICE FUND 8,927,020 8,927,020 INTERNAL SERVICE FUNDS 25,001,478 25,001,478 Employee Benefits Fund 25,001,478 25,001,478 Worker's Compensation Fund 56,834 799,579 799,579 Self Insurance Fund 56,834 4,221,199 8,927,020 25,877,891 21,792,790 TOTAL ESTIMATED EXPENDITURES 99,395,336 83,391,344 4,221,199 8,927,020 25,877,891 21,792,790 TOTAL ESTIMATED ENDING FUND BALANCE 29,495,475 4,145,273 3,867,473 303,981 37,812,203							
Tinker Clearing II 316,584 316,584 316,584 316,584 316,584 316,584 316,584 316,584 316,584 7,511 7,511 7,511 7,511 7,511 7,511 7,511 32,7983 27,983 27,983 27,983 27,983 27,983 27,983 27,983 27,920 27,983 27,920 28,927,020 8,927,020 8,927,020 8,927,020 8,927,020 25,001,478 25,001,478 25,001,478 25,001,478 27,9579 799,579 799,579 799,579 799,579 799,579 799,579 707AL ESTIMATED EXPENDITURES 99,395,336 83,391,344 4,221,199 8,927,020 25,857,891 221,792,790 707AL ESTIMATED ENDING FUND BALANCE 29,495,475 4,145,273 3,867,473 303,981 37,812,203							
Jail Facility 7,511 7,511 7,511 Sale of Property 2,783 27,983 27,983 Capital Property-OSU 27,983 1,449,259 1,449,259 DEBT SERVICE FUND 8,927,020 8,927,020 8,927,020 INTERNAL SERVICE FUNDS 25,001,478 25,001,478 25,001,478 Worker's Compensation Fund 25,001,478 799,579 799,579 Self Insurance Fund 56,834 56,834 56,834 TOTAL ESTIMATED EXPENDITURES 99,395,336 83,391,344 4,221,199 8,927,020 25,857,891 221,792,790 TOTAL ESTIMATED ENDING FUND BALANCE 29,495,475 4,145,273 3,867,473 303,981 37,812,203							
Capital Property-OSU 27,983 27,983 County Bond 2008 1,449,259 8,927,020 DEBT SERVICE FUND 8,927,020 8,927,020 INTERNAL SERVICE FUNDS Employee Benefits Fund 25,001,478 25,001,478 Worker's Compensation Fund 799,579 799,579 Self Insurance Fund 56,834 56,834 TOTAL ESTIMATED EXPENDITURES 99,395,336 83,391,344 4,221,199 8,927,020 25,857,891 21,792,790 TOTAL ESTIMATED ENDING FUND BALANCE 29,495,475 4,145,273 3,867,473 303,981 37,812,203							
County Bond 2008 1,449,259 1,449,25 1,449,259 1,449,259				-			
DEBT SERVICE FUND 8,927,020 INTERNAL SERVICE FUNDS 25,001,478 25,001,478 Employee Benefits Fund 25,001,478 25,001,478 25,001,478 Worker's Compensation Fund 799,579 799,579 799,579 Self Insurance Fund 56,834 56,834 56,834 TOTAL ESTIMATED EXPENDITURES 99,395,336 83,391,344 4,221,199 8,927,020 25,857,891 221,792,790 TOTAL ESTIMATED ENDING FUND BALANCE 29,495,475 4,145,273 3,867,473 303,981 37,812,203							
INTERNAL SERVICE FUNDS Employee Benefits Fund 25,001,478 25,001,478 25,001,478 25,001,478 279,579 799,579 799,579 799,579 799,579 799,579 56,834 56,834 56,834 56,834 56,834 70TAL ESTIMATED EXPENDITURES 99,395,336 83,391,344 4,21,199 8,927,020 25,857,891 221,792,790 20,495,475 4,145,273 3,867,473 303,981 37,812,203				1,449,259	9 027 020		
Employee Benefits Fund 25,001,478 25,001,478 Worker's Compensation Fund 799,579 799,579 Self Insurance Fund 56,834 56,834 TOTAL ESTIMATED EXPENDITURES 99,395,336 83,391,344 4,221,199 8,927,020 25,857,891 221,792,790 TOTAL ESTIMATED ENDING FUND BALANCE 29,495,475 4,145,273 3,867,473 303,981 37,812,203					0,941,020		0,947,040
Worker's Compensation Fund 799,579 799,579 Self Insurance Fund 56,834 56,834 TOTAL ESTIMATED EXPENDITURES 99,395,336 83,391,344 4,221,199 8,927,020 25,857,891 221,792,790 TOTAL ESTIMATED ENDING FUND BALANCE 29,495,475 4,145,273 3,867,473 303,981 37,812,203						25,001,478	25,001,478
TOTAL ESTIMATED EXPENDITURES 99,395,336 83,391,344 4,221,199 8,927,020 25,857,891 221,792,790 TOTAL ESTIMATED ENDING FUND BALANCE 29,495,475 4,145,273 3,867,473 303,981 37,812,203	Worker's Compensation Fund					799,579	799,579
TOTAL ESTIMATED ENDING FUND BALANCE 29,495,475 4,145,273 3,867,473 303,981 37,812,203	-	00 205 225	02 201 244	4 221 100	0.007.000		
		99,395,336					
		99,395,336					

Detail of the Budget Summary is on file and available for public review in the County Clerk's office, Room 206, Oklahoma County Office Building.

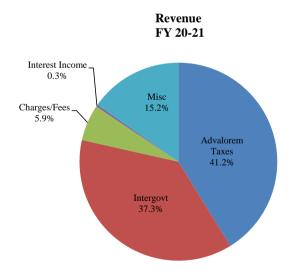
OKLAHOMA COUNTY BUDGET BOARD

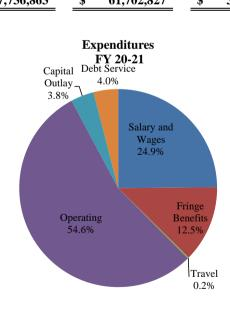
Kevin Calvey, Commissioner District 3

Forrest "Butch" Freeman, Treasurer Vice-Chairman David B. Hooten, County Clerk Secretary

Oklahoma County Budget Summary All Funds FY 2020-21

		Estimated	A	Adopted and		
		Actual	Actual	Estimated FY 2020-21		
		FY 2018-19	 FY 2019-20			
Beginning Fund Balance	\$	56,622,410	\$ 61,481,447	\$	59,806,270	
Revenue						
Property Taxes	\$	87,496,602	\$ 87,751,435	\$	82,651,614	
Intergovernmental		28,650,870	30,748,830		74,852,325	
Charges for Services/Fees		12,043,703	12,329,873		11,835,430	
Interest Income		2,001,943	1,182,991		673,019	
Miscellaneous		32,896,381	33,321,111		30,586,335	
Total Revenues	\$	163,089,498	\$ 165,334,240	\$	200,598,723	
Net Transfers		(7,682,250)	(2,492,534)		(800,000)	
Total Resources	\$	212,029,658	\$ 224,323,153	\$	259,604,993	
Expenditures						
Salary and Wages	\$	50,423,892	\$ 52,391,648	\$	55,129,914	
Fringe Benefits		23,602,032	25,542,514		27,717,184	
Travel		268,937	390,016		480,564	
Operating		61,321,102	63,759,722		121,147,992	
Capital Outlay		8,619,874	11,131,950		8,390,117	
Debt Service		10,056,959	 9,404,476		8,927,020	
Total Expenditures	\$	154,292,795	\$ 162,620,326	\$	221,792,790	
Ending Fund Balance	\$	57,736,863	\$ 61,702,827	\$	37,812,203	





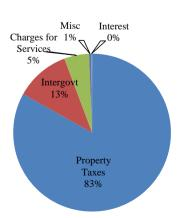
General Fund



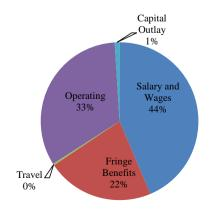
General Fund Budget Summary FY 2020-21

	1	Actual FY 2018-19	Estimated Actual FY 2019-20			dopted and Estimated FY 2020-21
Beginning Fund Balance		12,093,243	\$	15,974,410	\$	13,996,869
Revenue						
Ad valorem Taxes	\$	77,660,586	\$	78,621,748	\$	76,224,239
Intergovernmental		9,740,614		10,236,088		10,234,253
Charges for Services		5,030,820		5,198,134		4,678,320
Interest Income		1,573,634		641,192		200,000
Miscellaneous		316,726		452,085		360,120
Total Revenue	\$	94,322,381	\$	95,149,246	\$	91,696,933
Transfers To:						
Employee Benefits Fund	\$	(8,400,000)	\$	(4,500,000)	\$	(3,400,000)
Workers Compensation Fund		(1,000,000)		(500,000)		(810,000)
Self Insurance Fund		(20,000)		(111,000)		(60,000)
Capital Projects Fund		(1,068,250)		(2,460,000)		(1,228,466)
Defined Benefit Plan		(400,000)		(800,000)		(800,000)
Total Transfers (Net)	\$	(10,888,250)	\$	(8,371,000)	\$	(6,298,466)
Total Resources	\$	95,527,373	\$	102,752,656	\$	99,395,336
Expenditures						
Salary and Wages	\$	39,362,086	\$	42,497,828	\$	43,334,788
Fringe Benefits		18,270,546		20,659,175		21,856,133
Travel		190,852		307,379		343,921
Operating		23,423,218		22,566,324		32,867,244
Capital Outlay		2,050,840		828,524		993,252
Total Expenditures	\$	83,297,543	\$	86,859,229	\$	99,395,336
Ending Fund Balance	\$	12,229,831	\$	15,893,427	\$	0

Revenue FY 20-21



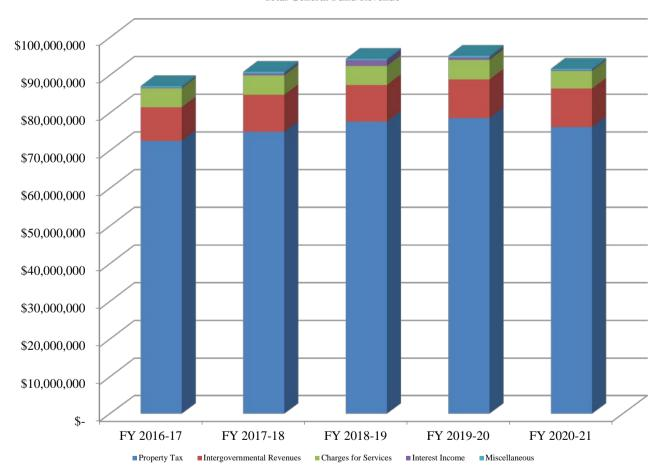
Expenditures FY 20-21



General Fund Operating Revenue Summary Revenue Trend - FY 2016-17 to FY 2020-21

Source:]	FY 2016-17	1	FY 2017-18	FY 2018-19	FY 2019-20	F	FY 2020-21
Property Tax	\$	72,578,573	\$	74,995,886	\$ 77,660,586	\$ 78,621,748	\$	76,224,239
Intergovernmental Revenues		8,922,844		9,796,899	9,740,614	10,236,088		10,234,253
Charges for Services		5,004,035		5,152,603	5,030,820	5,198,134		4,678,320
Interest Income		204,797		528,706	1,573,634	641,192		200,000
Miscellaneous		380,343		418,650	316,726	452,085		360,120
Total Revenue	\$	87,090,592	\$	90,892,743	\$ 94,322,381	\$ 95,149,246	\$	91,696,933
Net Transfers		(11,483,154)		(10,888,250)	(6,386,000)	(5,993,466)		(6,298,466)
Fund Balance		9,356,366		9,770,334	12,093,243	15,974,410		13,996,869
Total Resources	\$	84,963,804	\$	89,774,827	\$ 100,029,623	\$ 105,130,190	\$	99,395,336

Total General Fund Revenue



FY 2016-17, 2017-18, and FY 2017-18 are actual revenue collections; FY 2019-20 and FY 2020-21 reflect projected annual collections.

This page intentionally left blank

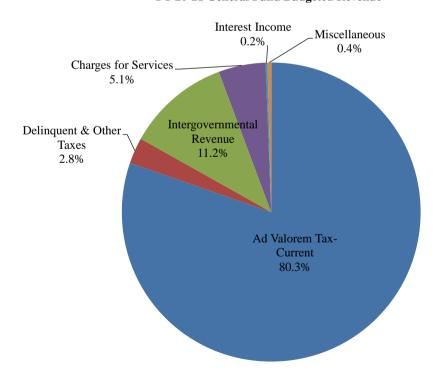
General Fund Revenue Sources FY 2020-21

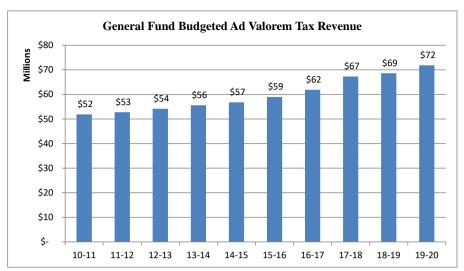
J	F Y 2 0	20-21						
		Actual		Estimated Actual	Adopted and Estimated			
		Revenue		Revenues	Budget			
	1	Y 2018-19		Y 2019-20	F	Y 2020-21		
Property Tax		1 2010-17		1 2017-20		1 2020-21		
Advalorem Tax - Current	\$	73,267,469	\$	75,764,198	\$	73,652,445		
Advalorem Tax - Prior	Ψ	2,438,603	Ψ	2,463,354	Ψ	2,217,019		
Protest Taxes Released		-		-		-,217,019		
Misc Property Taxes		1,954,515		394,196		354,776		
Total Property Taxes	\$	77,660,586	\$	78,621,748	\$	76,224,239		
Intergovernmental Revenue								
Motor Vehicle Stamps		375,630		377,796		340,017		
Motor Vehicle Collections		1,178,781		1,175,915		1,058,324		
Revaluation - Cities & Schools		4,014,591		4,439,365		4,648,156		
Juvenile Detention - Lunches		113,856		93,675		84,307		
Juvenile Detention Services		2,050,981		2,227,230		2,227,230		
Juvenile Justice - Maintenance		81,290		79,972		79,972		
Juvenile Justice - DHS Rent		481,392		481,392		481,392		
Juvenile Justice - Alt to Detention/Transportation		11,684		11,172		10,055		
Juvenile Justice - Link		1,820		1,027		924		
Pharmacy Reimb for Social Services		319,719		280,114		334,000		
Sheriff- SCAAP Grant		69,008		76,332		-		
D A Revolving		147,575		80,104		150,000		
Election Board - Salary		80,150		76,450		91,732		
Election Board - Expense		31,225		63,510		57,159		
Election Board - Municipality Reimb		90,644		101,049		-		
Court Fund Maintenance		692,269		670,986		670,986		
Total Intergovernmental Revenue	\$	9,740,614	\$	10,236,088	\$	10,234,253		
Charge for Services								
County Clerk Fees		5,011,928		5,178,338		4,660,504		
County Treasurer Fees		6,137		7,722		6,950		
Public Records		7,568		8,708		7,837		
Miscellaneous Charge for Services		5,186		3,367		3,030		
Total Charges for Services	\$	5,030,820	\$	5,198,134	\$	4,678,320		
Interest Income	\$	1,573,634	\$	641,192	\$	200,000		

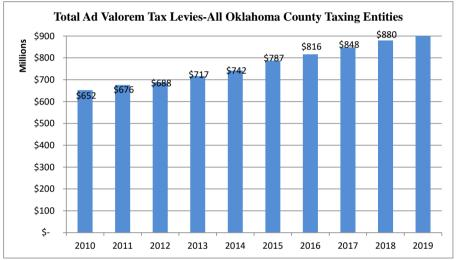
General Fund Revenue Sources FY 2020-21

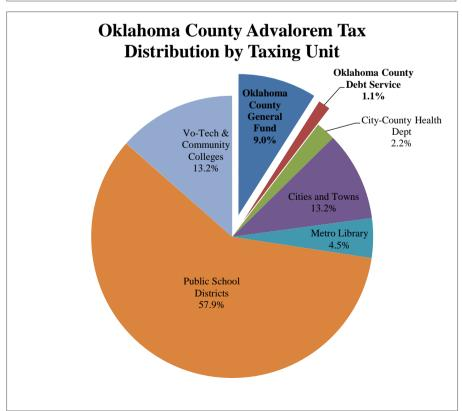
	Actual		Estimated Actual		dopted and Estimated	
		Revenue	Revenues	Budget		
		FY 2018-19	 FY 2019-20	1	FY 2020-21	
Miscellaneous Revenue						
PBA Residual/Admin Overhead		50,000	50,000		50,000	
PBA reimb. For Utilities		80,424	67,966		63,311	
Criminal Justice Authority Reimb			24,181		64,934	
Royalty		41,548	32,561		29,305	
Rental		36,235	34,070		34,070	
Retirement Reimb for Bailiff's		4,044	4,164		4,592	
Remington Park - Sales Tax		37,288	34,363		30,926	
Miscellaneous Reimbursements		67,186	204,780		82,982	
Total Miscellaneous Revenue	\$	316,726	\$ 452,085	\$	360,120	
Total General Fund Revenue	\$	94,322,381	\$ 95,149,246	\$	91,696,933	
Other Sources						
Transfers In		-	-			
Transfers Out		(6,386,000)	(5,993,466)		(6,298,466)	
Fund Balance		12,093,243	15,974,410		13,996,869	
Total All Sources	\$	100,029,623	\$ 105,130,190	\$	99,395,336	

FY 20-21 General Fund Budgeted Revenue



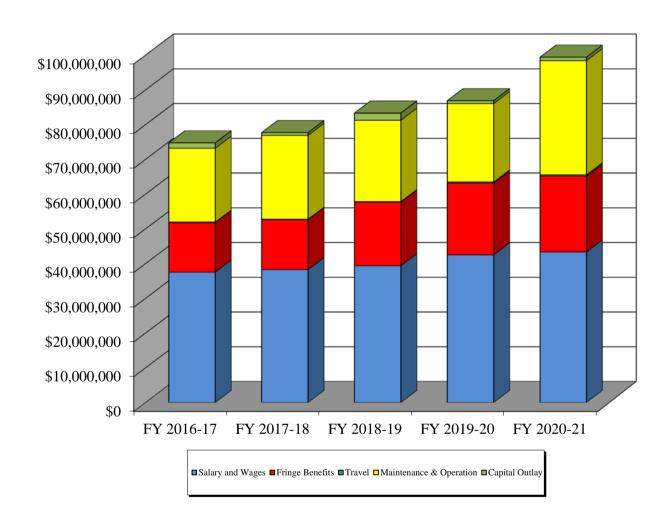






General Fund Operating Budget Summary Expenditure Trend - FY 2016-17 to FY 2020-21

Category of Expenditure:	F	Y 2016-17	F	Y 2017-18	F	FY 2018-19	F	FY 2019-20	F	Y 2020-21
Salary and Wages	\$	37,532,485	\$	38,239,505	\$	39,362,086	\$	42,497,828	\$	43,334,788
Fringe Benefits		14,225,977		14,366,256		18,270,546		20,659,175		21,856,133
Travel		172,715		145,946		190,852		307,379		343,921
Maintenance & Operation		21,253,515		24,138,068		23,423,218		22,566,324		32,867,244
Capital Outlay		1,535,091		788,646		2,050,840		828,524		993,252
Total General										
Fund Expenditures	\$	74,719,784	\$	77,678,421	\$	83,297,543	\$	86,859,229	\$	99,395,336



 $FY\ 2016-17, FY\ 2017-18, and\ FY\ 2018-19\ are\ actual\ expenditures;\ FY\ 2019-20\ represents\ estimated\ expenditures;\ FY\ 2020-21\ is\ the\ adopted\ budget.$

	FY 2020-21				
		Estimated	Adopted and Estimated		
	Actual	Actual			
	Expenditures	Expenditures	Budget		
	FY 2018-19	FY 2019-20	FY 2020-21		
Total General Fund					
51000 Salary and Wages	\$ 39,362,086	\$ 42,497,828	\$ 43,334,788		
52000 Fringe Benefits	18,270,546	20,659,175	21,856,133		
53000 Travel	190,852	307,379	343,921		
54000 Operating Expend.	23,423,218	22,566,324	32,867,244		
55000 Capital Outlay	2,050,840	828,524	993,252		
Total General Fund	\$ 83,297,543	\$ 86,859,229	\$ 99,395,336		
General Administration					
110 General Government					
51000 Salary and Wages	600	800	1,200		
52000 Fringe Benefits	4,438	3,123	4,692		
53000 Travel	-	3,123	1,022		
54000 Operating Expend.	5,780,012	4,449,085	7,647,751		
	1,428	4,449,063			
55000 Capital Outlay		4 452 007	1,428		
Total	5,786,478	4,453,007	7,655,071		
120 Commissioners					
51000 Salary and Wages	316,189	315,788	315,788		
52000 Fringe Benefits	100,359	105,331	105,581		
53000 Travel	21,600	24,000	24,000		
54000 Operating Expend.	2,203	1,980	2,160		
55000 Capital Outlay	-	=	=		
Total	440,351	447,099	447,529		
130 County Assessor					
51000 Salary and Wages	1,812,009	1,903,834	1,903,834		
52000 Fringe Benefits	776,337	870,726	870,726		
53000 Travel	· ·	*	*		
	15,472	22,775	27,775		
54000 Operating Expend.	160,961	177,100	177,100		
55000 Capital Outlay	74,725	29,200	29,200		
Total	2,839,505	3,003,635	3,008,635		
140 Assessor Revaluation					
51000 Salary and Wages	2,652,540	2,791,260	2,891,260		
52000 Fringe Benefits	1,250,566	1,287,292	1,412,292		
53000 Travel	85,343	107,000	109,000		
54000 Operating Expend.	567,546	831,386	831,386		
55000 Capital Outlay	139,957	21,950	39,950		
Total	4,695,952	5,038,888	5,283,888		
150 Treasurer					
51000 Salary and Wages	404,925	472,649	472,649		
52000 Fringe Benefits	178,089	253,067	253,067		
53000 Travel	4,800	5,600	5,600		
54000 Operating Expend.	84,646	109,400	145,621		
55000 Capital Outlay	2,522	4,000			
Total			4,000		
1 Otai	674,982	844,716	880,937		

	FY 2020-21		
	Actual Expenditures FY 2018-19	Estimated Actual Expenditures FY 2019-20	Adopted and Estimated Budget FY 2020-21
170 County Clerk			
51000 Salary and Wages	1,734,040	1,634,619	1,640,759
52000 Fringe Benefits	695,892	659,807	655,859
53000 Travel	16,686	18,401	18,540
54000 Operating Expend.	153,803	87,308	136,179
55000 Capital Outlay	36,691	38,769	39,892
Total	2,637,111	2,438,905	2,491,229
180 Excise & Equalization			
51000 Salary and Wages	13,575	16,800	29,025
52000 Fringe Benefits	1,039	1,285	2,221
53000 Travel	2,945	3,495	6,550
54000 Operating Expend.	658	1,500	2,780
55000 Capital Outlay	<u> </u>		2,000
Total	18,217	23,080	42,576
190 County Audit			
51000 Salary and Wages	-	-	-
52000 Fringe Benefits	-	-	-
53000 Travel	-	-	-
54000 Operating Expend.	541,689	537,196	720,392
55000 Capital Outlay	1,590	1,590	6,600
Total	543,279	538,786	726,992
240 Purchasing			
51000 Salary and Wages	192,610	254,558	254,558
52000 Fringe Benefits	104,890	147,170	159,769
53000 Travel	36	1,450	1,450
54000 Operating Expend.	10,322	14,660	14,660
55000 Capital Outlay	1,501	5,500	5,500
Total	309,360	423,338	435,937
250 Election Board			
51000 Salary and Wages	983,181	992,387	1,005,093
52000 Fringe Benefits	330,624	367,995	373,195
53000 Travel	7,532	31,381	38,106
54000 Operating Expend.	226,078	160,301	260,200
55000 Capital Outlay	5,377	12,447	13,575
Total	1,552,792	1,564,511	1,690,169
260 BOCC HR/Environmental Health & Safety			
51000 Salary and Wages	396,383	436,074	447,948
52000 Fringe Benefits	177,094	198,497	211,487
53000 Travel	1,360	9,381	12,000
54000 Operating Expend.	23,302	19,919	26,860
55000 Capital Outlay	24,556	8,571	9,500
Total	622,695	672,442	707,795

	FY 2020-21				
	Actual Expenditures FY 2018-19	Estimated Actual Expenditures FY 2019-20	Adopted and Estimated Budget FY 2020-21		
265 Employee Benefits Department					
51000 Salary and Wages	217,369	223,478	223,611		
52000 Fringe Benefits	106,000	109,858	111,560		
53000 Travel	876	3,000	6,000		
54000 Operating Expend.	8,283	11,900	11,900		
55000 Capital Outlay	3,032	2,257	2,257		
Total	335,561	350,493	355,328		
270 MIS					
51000 Salary and Wages	1,206,110	1,292,718	1,295,011		
52000 Fringe Benefits	530,247	581,076	584,033		
53000 Travel	4,967	7,238	11,500		
54000 Operating Expend.	1,628,373	1,993,751	1,997,038		
55000 Capital Outlay	161,513	333,404	339,411		
Total	3,531,210	4,208,187	4,226,993		
280 Facilities Management					
51000 Salary and Wages	779,372	890,416	850,416		
52000 Fringe Benefits	347,450	437,401	437,401		
53000 Travel	-	3,000	-		
54000 Operating Expend.	276,506	296,260	326,260		
55000 Capital Outlay	102,084	63,768	63,768		
Total	1,505,412	1,690,845	1,677,845		
285 Facilities Management - Custodial					
51000 Salary and Wages	-	-	-		
52000 Fringe Benefits	-	-	-		
53000 Travel	-	-	-		
54000 Operating Expend.	256,874	270,209	283,209		
55000 Capital Outlay	256.054		- 202 200		
Total	256,874	270,209	283,209		
300 Planning Commission					
51000 Salary and Wages	-	118,978	120,640		
52000 Fringe Benefits	-	54,657	56,000		
53000 Travel	-	7,184	7,800		
54000 Operating Expend.	105,800	2,700	2,700		
55000 Capital Outlay					
Total	105,800	183,519	187,140		
910 District -1					
51000 Salary and Wages	251,712	294,882	294,882		
52000 Fringe Benefits	98,824	124,805	130,116		
53000 Travel	4,542	10,000	10,000		
54000 Operating Expend.	112,687	128,115	128,115		
55000 Capital Outlay	5,091	5,261	5,500		
Total	472,855	563,064	568,613		

	FY 2020-21	Estimated	Adopted and
	A -41		Adopted and Estimated
	Actual	Actual	
	Expenditures FY 2018-19	Expenditures FY 2019-20	Budget FY 2020-21
920 District -2			
51000 Salary and Wages	129,868	134,292	179,706
52000 Fringe Benefits	29,835	53,867	82,730
53000 Travel	-	-	2,500
54000 Operating Expend.	110,642	122,500	122,500
55000 Capital Outlay	2,405	7,500	7,500
Total	272,750	318,159	394,936
930 District -3			
51000 Salary and Wages	199,291	239,292	239,292
52000 Fringe Benefits	73,047		· ·
	· ·	89,357	89,357
53000 Travel	105	4,300	4,300
54000 Operating Expend.	8,756	79,633	80,191
55000 Capital Outlay	64,781	5,000	5,000
Total	345,980	417,582	418,140
950 Economic Development			
51000 Salary and Wages	-	-	-
52000 Fringe Benefits	-	-	-
53000 Travel	-	-	-
54000 Operating Expend.	200,000	200,000	200,000
55000 Capital Outlay	-	-	-
Total	200,000	200,000	200,000
995 General Fund Reserve			
51000 Salary and Wages	<u>-</u>	-	_
52000 Fringe Benefits	_	_	_
53000 Travel	_	_	_
54000 Operating Expend.			6,355,176
55000 Capital Outlay	_		0,333,170
Total			6,355,176
Durklin Cafata			
Public Safety			
517 Sheriff - Detention			
51000 Salary and Wages	16,854,661	12,035,801	12,356,081
52000 Fringe Benefits	8,189,077	5,918,885	6,991,190
53000 Travel	-	-	-
54000 Operating Expend.	10,957,704	10,574,115	10,782,246
55000 Capital Outlay	1,144,951	12,098	88,991
Total	37,146,392	28,540,900	30,218,508
518 Sheriff - Law Enforcement			
51000 Salary and Wages		6,341,951	6,499,419
52000 Fringe Benefits		3,525,971	3,514,106
53000 Travel			
		12,800	12,800
54000 Operating Expend.		40,326	122,889
55000 Capital Outlay Total		9,921,047	10,149,214
10111	-	J,J21,U+1	10,149,214

	FY 2020-21		
	Actual Expenditures	Estimated Actual Expenditures	Adopted and Estimated Budget
	FY 2018-19	FY 2019-20	FY 2020-21
525 Juvenile Justice Detention			
51000 Salary and Wages	3,116,163	3,299,200	3,263,463
52000 Fringe Benefits	1,441,679	1,558,116	1,411,999
53000 Travel	3,766	3,417	4,000
54000 Operating Expend.	434,179	551,249	553,493
55000 Capital Outlay	35,824	67,064	67,064
Total	5,031,611	5,479,046	5,300,019
526 Juvenile Justice Bureau			
51000 Salary and Wages	1,210,301	1,139,145	1,322,297
52000 Fringe Benefits	653,443	682,340	715,367
53000 Travel	144	8,932	13,500
54000 Operating Expend.	159,197	215,445	217,458
55000 Capital Outlay	14,850	33,031	33,031
Total	2,037,934	2,078,893	2,301,653
550 Emergency Management			
51000 Salary and Wages	200,574	242,406	242,406
52000 Fringe Benefits	77,596	112,625	112,624
53000 Travel	2,241	112,023	1,500
54000 Operating Expend.	59,524	93,481	96,510
55000 Capital Outlay	164,677	109,867	110,100
Total	504,611	558,379	563,140
Legal/Judicial			
160 Court Clerk			
51000 Salary and Wages	5,105,384	5,645,987	5,704,936
52000 Fringe Benefits	2,398,864	2,698,384	2,667,773
53000 Travel	6,780	7,720	10,000
54000 Operating Expend.	166,807	167,684	167,919
55000 Capital Outlay	708	107,004	50,000
Total	7,678,543	8,519,776	8,600,628
200 District Attorney - State			
51000 Salary and Wages	-	-	-
52000 Fringe Benefits	-	-	-
53000 Travel	-	-	-
54000 Operating Expend.	105,807	113,515	113,515
55000 Capital Outlay	30,975	36,485	36,485
Total	136,782	150,000	150,000
210 District Attorney - County			
51000 Salary and Wages	-	-	-
52000 Fringe Benefits	-	-	-
53000 Travel	203	306	1,000
54000 Operating Expend.	65,933	63,128	66,398
55000 Capital Outlay	4,205	3,698	5,000
Total	70,341	67,132	72,398

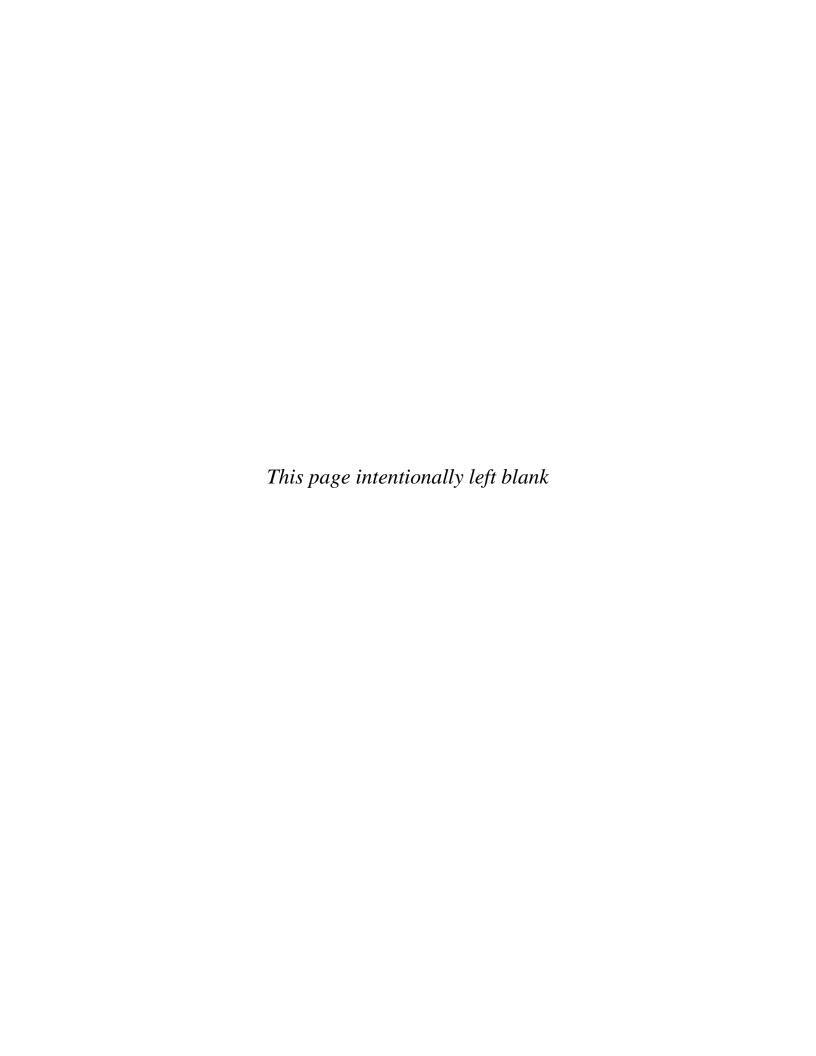
	FY 2020-21 Actual	Estimated Actual	Adopted and Estimated
	Expenditures FY 2018-19	Expenditures FY 2019-20	Budget FY 2020-21
230 Public Defender			
51000 Salary and Wages	-	-	
52000 Fringe Benefits	-	-	
53000 Travel	4,500	5,000	5,000
54000 Operating Expend.	43,608	40,113	43,72
55000 Capital Outlay	7,329	10,561	11,00
Total	55,437	55,674	59,72
301 Court Services			
51000 Salary and Wages	537,901	593,498	593,15
52000 Fringe Benefits	304,353	333,728	379,50
53000 Travel	-	-	
54000 Operating Expend.	1,440	1,440	9,44
55000 Capital Outlay	-	-	
Total	843,694	928,666	982,09
Health and Welfare			
610 Social Services			
51000 Salary and Wages	696,822	803,999	807,38
52000 Fringe Benefits	246,707	336,170	339,00
53000 Travel	1,758	3,000	3,00
54000 Operating Expend.	1,086,792	1,129,688	1,132,25
55000 Capital Outlay	7,603	10,000	10,00
Total	2,039,682	2,282,858	2,291,64
Culture and Recreation			
710 Free Fair			
51000 Salary and Wages	5,510	7,950	4,90
52000 Fringe Benefits	422	608	37
53000 Travel	_	-	
54000 Operating Expend.	56,122	48,978	56,96
54000 Operating Expend.55000 Capital Outlay	56,122	48,978	56,96
1 0 1	56,122 	48,978 - 57,536	
55000 Capital Outlay	<u> </u>	-	
55000 Capital Outlay Total Roads and Highway	<u> </u>	-	
55000 Capital Outlay Total Roads and Highway 940 County Engineer	<u> </u>	-	62,24
55000 Capital Outlay Total Roads and Highway 940 County Engineer 51000 Salary and Wages	62,054	57,536	62,24
55000 Capital Outlay Total Roads and Highway 940 County Engineer 51000 Salary and Wages 52000 Fringe Benefits	344,996 153,675	57,536 375,064 147,032	375,06 184,10
55000 Capital Outlay Total Roads and Highway 940 County Engineer 51000 Salary and Wages 52000 Fringe Benefits 53000 Travel	344,996 153,675 5,197	375,064 147,032 8,000	375,06 184,10 8,00
55000 Capital Outlay Total Roads and Highway 940 County Engineer 51000 Salary and Wages 52000 Fringe Benefits	344,996 153,675	57,536 375,064 147,032	56,96 62,24 375,06 184,10 8,00 32,26 6,50

General Fund - General Government 1100 FY 2020-21 Budget Comparison - Detail

Description	Fiscal Year 2018-19 Actual Exp	Fiscal Year 2019-20 Estimated Exp	Fiscal Year 2020-2021 Adopted Budget
Salaries and Benefits		Dominion Emp	Duager
Retirement Board Members	\$ 600	\$ 1,200	\$ 1,200
FICA - Retirement Board Members	46	92	92
Retirement paid by General Fund	4,392	4,500	4,500
Total Salaries and Benefits	5,038	5,792	5,792
Travel Reimb	_	_	_
Total Travel			
Utilities			
Heating and Cooling (Vicinity)	1,159,743	1,303,349	1,303,349
Electricity (OG&E)	632,535	665,000	665,000
Sewer and Water (City of OKC)	812,753	850,000	850,000
Natural Gas (ONG)	11,313	24,000	24,000
Utilities Subtotal	2,616,344	2,842,349	2,842,349
<u>Lease-Purchase Debt</u>		• • • • • • • • • • • • • • • • • • • •	•••
Bond Administrative Fees	320	20,000	20,000
Lease-Purchase Debt Subtotal	320	20,000	20,000
<u>Memberships</u>			
NACO annual membership dues	14,373	14,373	14,373
ACCO annual membership dues	9,500	9,500	9,500
ACOG & COMEA annual membership dues	6,532	7,000	7,000
CODA annual membership dues Memberships Subtotal	2,400 32,805	2,400 33,273	2,400 33,273
Other Operating Expenditures Postage Machine and Postage	8,000	8,000	8,000
Liability policies on equipment and property; blanket bonds	359,873	444,500	444,500
Inmate Medical for Cap Excess	337,073	1,000,000	1,000,000
Publication of Commissioners Proceedings/Ads	31,523	36,000	36,000
Metro Parking Garage-Judges parking		1,380	1,380
Lincoln (county-occupied space) rent expense	255,231	261,000	261,000
ICB (county-occupied space) rent expense	126,473	130,000	130,000
Storage Court Clerk Building Lease	334,752	350,000	350,000
Storage for Court Clerk records	42,350		
Postage Machine and Postage			
Equipment Maintenance		1 000	1 000
Paper and Printing District Attorney Civil Division Contract	703,009	1,000 719,437	1,000 719,437
Outside legal services	121,139	100,000	100,000
Contract liability contingency	121,137	100,000	100,000
Downtown Business Improvement District Assessment		5,000	5,000
Professional Services-Bank Fees	20,847	-,	,,,,,
Investrust Management Fees	394,989	400,000	400,000
Criminal Justice Authority		550,000	550,000
Criminal Justice Advisory Committee	150,000	150,000	150,000
Professional Services-Arbitrage	520.000	15,000	15,000
OSU Extension Contract	530,000	549,512	549,512
Move DA files to new warehouse MGT of America Consulting Agreement	31,941		
ODOT Rodent Damage Control Program			
Tuition Reimbursement			
Alcohol and drug screening for county employees	17,992	20,000	20,000
USID Assessment - Services Other	1.,,,,2	5,000	5,000
Misc. (Judges cell, oil list, shipping, Emp Bene etc)	2,425	6,400	6,400
Other Operating Subtotal	3,130,543	4,752,229	4,752,229
Total Maintenance and Operations - 54000	5,780,012	7,647,851	7,647,851
Capital Outlay			
Copier Lease	1,428	1,428	1,428
Total Capital Outlay - 55000	1,428	1,428	1,428
Grand Total - General Government	\$ 5,786,478	\$ 7,655,071	\$ 7,655,071
Grand Ival - General Government	Ψ 3,700,470	ψ /,055,0/1	φ /,055,0/1

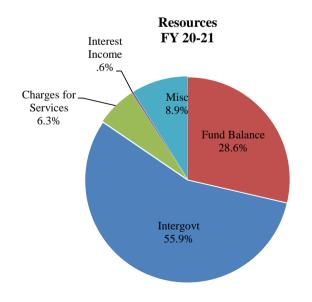
Special Revenue

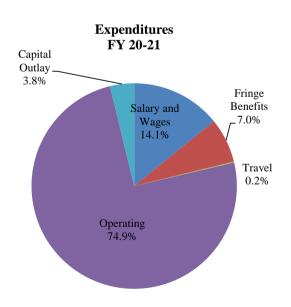




Special Revenue Funds Budget Summary FY 2020-21

	1	Actual FY 2018-19		Estimated Actual FY 2019-20		Adopted and Estimated FY 2020-21	
Beginning Fund Balance	\$	28,786,421	\$	29,917,867	\$	32,311,598	
Revenue							
Property Taxes	\$	-	\$	-	\$	-	
Intergovernmental Revenue		18,493,736		18,836,291		63,104,779	
Charges for Services		7,012,883		7,131,739		7,157,109	
Interest Income		231,516		349,341		299,807	
Miscellaneous		11,049,528		10,463,494		10,013,526	
Total Revenue	\$	36,787,664	\$	36,780,865	\$	80,575,221	
Total Transfers (Net)		(4,740,000)		-		-	
Total Resources	\$	60,834,085	\$	66,698,733	\$	112,886,819	
Expenditures							
Salary and Wages	\$	11,061,806	\$	9,893,820	\$	11,795,127	
Fringe Benefits		5,331,485		4,883,339		5,861,050	
Travel		78,084		82,636		136,643	
Operating		12,020,214		14,830,975		62,422,858	
Capital Outlay		2,424,627		4,696,363		3,175,666	
Total Expenditures	\$	30,916,218	\$	34,387,134	\$	83,391,344	
Ending Fund Balance	\$	29,917,867	\$	32,311,598	\$	29,495,475	





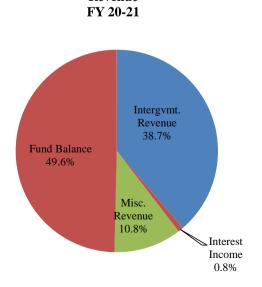
Highway Cash Fund 1110 FY 2020-21

Highway Cash Fund - O.S. Title 68 § 500.7, 500.6, 704 (A), 1004 and O.S. Title 47 § 1104 F.1 & G.1 Accounts for state, local and miscellaneous revenues and expenditures for the purpose of constructing and maintaining County roads and bridges. Derived from percentages of state motor fuel and motor vehicle taxes that are apportioned on formulas using population, road mileage and land area with funds from gross production taxes to counties with oil and gas and mineral production.

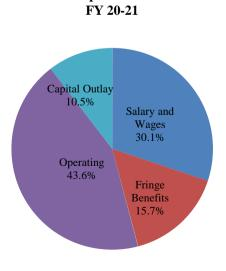
and gas and inineral production.		Actual Revenue		Estimated Actual		dopted and Estimated
Revenue	1	FY 2018-19		Revenues FY 2019-20	I	Budget FY 2020-21
Intergovernmental Revenues:		1 2010 15		1 2010 20		1 2020 21
Gas Tax	\$	4,196,333	\$	4,308,342	\$	3,657,326
Fuel Tax	Ψ	1,963,711	Ψ	1,985,560	Ψ	1,685,531
Motor Vehicle Tax		5,083,733		5,064,765		4,299,449
Gross Production		834,696		681,592		578,599
Total Intergovernmental Revenues		12,078,473		12,040,259		10,220,905
Interest Income		159,586		259,079		219,931
Miscellaneous Revenue:		,		,		,
Gasoline Reimbursement		20,026		21,468		18,224
Parts & Supplies Reimbursement		7,608		8,870		7,530
Sale of Material		28,374		56,455		47,924
FEMA		20,574		50,455		47,724
Sale of Equipment		_		115,999		98,471
Road Projects - Cities/State/Federal		1,904,190		2,496,667		2,119,406
Reimbursement Paving Projects		57,173		199,972		169,755
Miscellaneous Highway Reimbursements		130,324		457,385		388,271
Total Miscellaneous Revenues		2,147,695		3,356,816		2,849,581
Total Operating Revenue		14,385,754		15,656,153		13,290,417
Operating Transfers In		_		_		_
Operating Transfers Out		_		_		_
Budgetary Fund Balance		12,400,965		13,509,090		13,096,133
Total Revenues, Transfers and Fund Balance	\$	26,786,720	\$	29,165,244	\$	26,386,551
				Estimated		
		Actual		Actual		Adopted
		Expenditures		xpenditures		Budget
Expenditures		FY 2018-19	I	FY 2019-20	I	FY 2020-21
51000 Salary and Wages	\$	3,963,161	\$	4,170,577	\$	4,942,489
52000 Fringe Benefits	Ψ	1,998,646	Ψ	2,185,911	Ψ	2,576,044
53000 Travel		2,475		2,156		7,950
54000 Operating Expend.		5,964,198		7,497,765		7,156,233
55000 Capital Outlay		1,349,149		2,212,701		1,713,500
Total Expenditures	\$	13,277,629	\$	16,069,110	\$	16,396,216
Ending Fund Balance	\$	13,509,090	\$	13,096,133	\$	9,990,335

Highway Cash Fund 1110 FY 2020-21

		Estimated	
	Actual	Actual	Adopted
	Expenditures	Expenditures	Budget
	FY 2018-19	FY 2019-20	FY 2020-21
1110 - 9100 Highway Cash - District 1			
51000 Salary and Wages	1,418,921	1,361,225	1,735,817
52000 Fringe Benefits	737,108	734,929	836,882
53000 Travel	1,323	1,624	6,300
54000 Operating Expend.	2,038,056	1,790,731	1,679,809
55000 Capital Outlay	771,911	942,216	401,500
Total	4,967,319	4,830,726	4,660,308
1110 9200 Highway Cash - District 2	<u>_</u>		
51000 Salary and Wages	1,041,963	1,291,486	1,677,727
52000 Fringe Benefits	495,883	643,035	952,197
53000 Travel	50		
54000 Operating Expend.	1,436,607	3,026,067	2,867,400
55000 Capital Outlay	210,418	477,747	961,500
Total	3,184,921	5,438,335	6,458,824
1110 9300 Highway Cash - District 3	<u></u>		
51000 Salary and Wages	1,502,277	1,517,866	1,528,945
52000 Fringe Benefits	765,655	807,946	786,966
53000 Travel	1,102	532	1,650
54000 Operating Expend.	2,489,535	2,680,967	2,609,024
55000 Capital Outlay	366,820	792,738	350,500
Total	5,125,390	5,800,049	5,277,084



Revenue



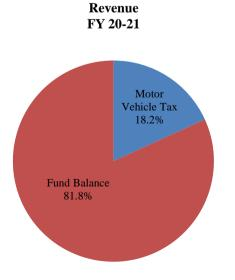
Expenditures

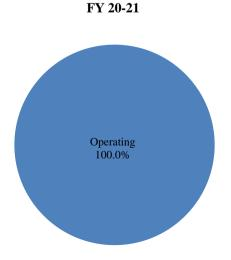
County Bridge and Road Improvement Fund 1111 FY 2020-21

County Bridge and Road Improvement Fund O.S. Title 69 § 659-666

Established for the construction, replacement and repair of county roads and bridges. The program is funded by motor fuel excise tax and gross production taxes received by the Oklahoma Department of Transportation (ODOT). The monies received are based on formulas that take into account county population, miles of county roads, and county land area.

Revenue		Actual Revenue FY 2018-19		Estimated Actual Revenues FY 2019-20		Adopted and Estimated Budget FY 2020-21	
Motor Vehicle Tax	\$	888,958	\$	912,994	\$	821,695	
Total Operating Revenue		888,958		912,994		821,695	
Operating Transfers In Operating Transfers Out		- - 2 220 222		- - 2 100 173		- 2.092.700	
Budgetary Fund Balance Total Revenues, Transfers and Fund Balance	\$	3,339,222 4,228,180	\$	3,198,172 4,111,166	\$	2,982,790 3,804,485	
Expenditures							
Expenditures		Actual apenditures Y 2018-19	Ex	Estimated Actual spenditures Y 2019-20		Adopted Budget 'Y 2020-21	
51000 Salary and Wages		penditures	Ex	Actual spenditures		Budget	
51000 Salary and Wages 52000 Fringe Benefits 53000 Travel	<u>F</u>	y 2018-19 - - -	Ex F	Actual spenditures	F	Budget 'Y 2020-21	
51000 Salary and Wages52000 Fringe Benefits53000 Travel54000 Operating Expend.55000 Capital Outlay	F	rpenditures Y 2018-19 - - - 1,030,008	Ex F \$	Actual spenditures Y 2019-20	F	Budget Y 2020-21 1,071,957	
51000 Salary and Wages52000 Fringe Benefits53000 Travel54000 Operating Expend.	<u>F</u>	y 2018-19 - - -	Ex F	Actual spenditures Y 2019-20	F	Budget 'Y 2020-21	





Expenditures

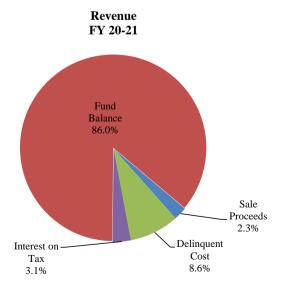
Resale Property Fund 1130 FY 2020-21

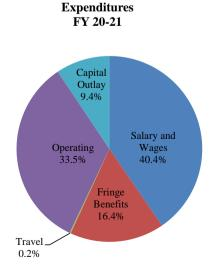
Resale Property Fund O.S. Title 68 § 3137

All penalties, interest and forfeitures which may accrue on delinquent ad valorem taxes; the proceeds of sale or management control and operation of property acquired by the county at resale. The funds are authorized to be expended for the following purposes: 1) purchase of records, printing, supplies and equipment, and the employment of necessary clerical personnel in connection with delinquent, delinquent real estate tax lists 2) payment of the cost of advertising or publication or posting 3) reimbursement of the purchaser at resale or at commissioners' sale of any parcel of real estate, collected.

			Estimated		Adopted and	
	Actual		Actual			Estimated
		Revenue	Revenues			Budget
Revenue	FY 2018-19		FY 2019-20		FY 2020-21	
Resale Property Sale Proceeds	\$	253,476	\$	225,056	\$	214,507
Interest on Delinquent Property Tax		6,547,369		5,813,270		5,540,776
Cost on Delinquent Property Tax		948,480		842,135		802,660
Interest on Weed-Cleaning-Nuisance Tax		344,344		305,736		291,405
Total Operating Revenue		8,093,670		7,186,197		6,849,348
Operating Transfers In		-		-		-
Operating Transfers Out		(4,740,000)		N/A		N/A
Budgetary Fund Balance		5,090,553		4,965,873		8,010,957
Total Revenues, Transfers and Fund Balance	\$	8,444,222	\$	12,152,070	\$	14,860,304

Expenditures	Actual expenditures Y 2018-19	Ex	Estimated Actual xpenditures Y 2019-20	Adopted Budget FY 2020-21		
51000 Salary and Wages	\$ 1,557,499	\$	1,679,012	\$	2,039,880	
52000 Fringe Benefits	745,333		826,913		829,060	
53000 Travel	3,160		5,525		10,800	
54000 Operating Expend.	1,120,571		1,380,234		1,692,570	
55000 Capital Outlay	51,787		249,429		474,100	
Total Expenditures	\$ 3,478,350	\$	4,141,113	\$	5,046,410	
Ending Fund Balance	\$ 4,965,873	\$	8,010,957	\$	9,813,894	





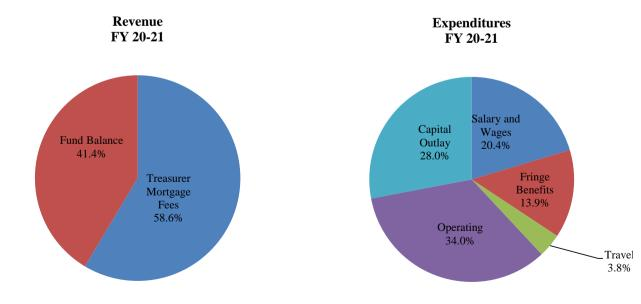
Treasurer's Mortgage Fee Fund 1140 FY 2020-21

Treasurer Mortgage Fee Fund O.S. Title 68 § 1904 (b)

A fee of \$5.00 is collected by the Treasurer on each mortgage presented for certification. Monies from this account shall be expended by the County Treasurer in the lawful operation of the Treasurer's office.

Revenue	F	Actual Revenue / 2018-19	F	stimated Actual Revenues Y 2019-20	Adopted and Estimated Budget FY 2020-21		
Treasurer Mortgage Fees	\$	133,511	\$	143,159	\$	133,169	
Total Operating Revenue		133,511		143,159		133,169	
Operating Transfers In							
Operating Transfers Out		-		-		-	
Budgetary Fund Balance		143,003		154,134		94,136	
Total Revenues, Transfers and Fund Balance	\$	276,514	\$	297,293	\$	227,305	

Expenditures	Exp	Actual Expenditures FY 2018-19		Estimated Actual Expenditures FY 2019-20		Adopted Budget FY 2020-21	
51000 Salary and Wages	\$	33,660	\$	39,775	\$	41,556	
52000 Fringe Benefits		27,869		29,823		28,398	
53000 Travel		8,134		9,310		7,650	
54000 Operating Expend.		49,348		89,332		69,280	
55000 Capital Outlay		3,369		34,917		57,100	
Total Expenditures	\$	122,380	\$	203,157	\$	203,983	
Ending Fund Balance	\$	154,134	\$	94,136	\$	23,322	



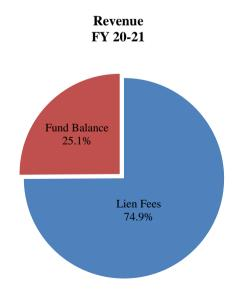
County Clerk Lien Fee Fund 1150 FY 2020-21

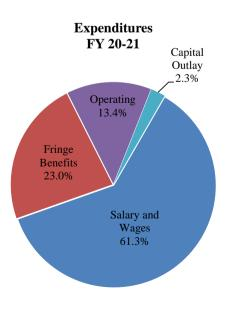
Lien Fee Fund O.S. Title 19 § 265

The fee for preparing and mailing the notice of mechanic's and materialmens' lien and costs shall be paid by the person filing the lien. A fee of \$1.00 is also collected for furnishing photographic copies of photographic records, or typewritten script or printed records. Monies from this account may be used by the county clerk for the lawful operation of the office.

Revenue	Actual Revenue FY 2018-19		Estimated Actual Revenues FY 2019-20		Adopted and Estimated Budget FY 2020-21	
Lien Fees	\$	94,718	\$	329,803	\$	296,823
Total Operating Revenue		94,718		329,803		296,823
Operating Transfers In						
Operating Transfers Out						
Budgetary Fund Balance		151,044		205,532		99,529
Total Revenues, Transfers and Fund Balance	\$	245,762	\$	535,335	\$	396,352

Expenditures	Exp	Actual Expenditures FY 2018-19		Estimated Actual Expenditures FY 2019-20		Adopted Budget FY 2020-21	
51000 Salary and Wages	\$	1,396	\$	160,178	\$	143,186	
52000 Fringe Benefits		274		70,919		53,648	
53000 Travel		2,850		10,000		-	
54000 Operating Expend.		15,349		35,267		31,410	
55000 Capital Outlay		20,361		159,442		5,436	
Total Expenditures	\$	40,231	\$	435,806	\$	233,680	
Ending Fund Balance	\$	205,532	\$	99,529	\$	162,672	





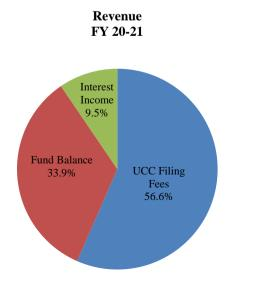
County Clerk UCC Central Filing Fund 1151 FY 2020-21

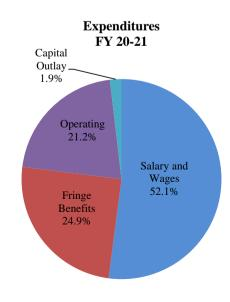
UCC Central Filing Fund - O.S. Title 12A. Article 9 § 1-9-525.1

Fees collected for filing, indexing, recording and copying documents collected pursuant to Section 1-9-525.1. Monies in this account shall be expended in the following amounts for the following purposes: 1) of the fees collected pursuant to paragraphs 1 and 2 of subsection (1) \$5 shall be paid monthly to the general fund as a liquidated fee for capital and other expenses associated with operation of the filing office; and 2) all other fees or parts of fees and any interest accuring to this account shall be expended by the county clerk for the lawful operation of the filing office.

Revenue		Actual Revenue Y 2018-19]	Actual Revenues Y 2019-20	Adopted and Estimated Budget FY 2020-21		
UCC Filing Fees	\$	704,073	\$	700,503	\$	630,453	
Interest Income		6,197		6,680		6,012	
Total Operating Revenue		710,270		707,183		636,464	
Operating Transfers In							
Operating Transfers Out		-		-		-	
Budgetary Fund Balance		383,142		451,884		378,083	
Total Revenues, Transfers and Fund Balance	\$	1,093,412	\$	1,159,067	\$	1,014,547	

		Estimated								
		Actual		Actual		Adopted				
Erman dituma	•	Expenditures		Expenditures		Budget FY 2020-21				
Expenditures		Y 2018-19	FY 2019-20		F 1 2020-21					
51000 Salary and Wages	\$	334,046	\$	274,777	\$	278,518				
52000 Fringe Benefits		148,897		127,043		133,041				
53000 Travel						-				
54000 Operating Expend.		154,028		297,772		113,285				
55000 Capital Outlay		4,557		81,393		10,000				
Total Expenditures	\$	641,528	\$	780,984	\$	534,844				
Ending Fund Balance	\$	451,884	\$	378.083	\$	479,703				





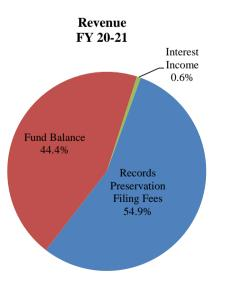
County Clerk Records Management and Preservation Fund 1152 FY 2020-21

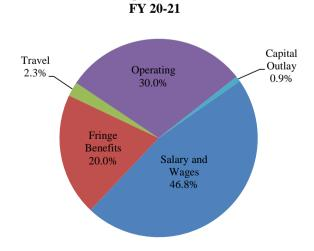
Records Preservation O.S. Title 28 § 32

A \$10 fee collected for each instrument recorded with the Registrar of Deeds. Monies accruing to the fund are to be expended by the clerk and not transferred to any other fund. For the purpose of preserving, maintaining, and archiving recorded instruments including, but not limited to, records management, records preservation, automation, modernization, and related lawful expenditures. Revenue collections started in fiscal year 01/02 and are being used to preserve over one-hundred years of county records maintained by the County Clerk's Office.

Revenue		Actual Revenue Y 2018-19		Estimated Actual Revenues Y 2019-20	Adopted and Estimated Budget FY 2020-21		
Records Preservation Filing Fees	\$	878,949	\$	1,296,861	\$	1,167,175	
E-File Refunds		6,203		5,006		4,505	
Interest Income		14,204		15,128		13,615	
Total Operating Revenue		899,356		1,316,995		1,185,296	
Operating Transfers In							
Operating Transfers Out							
Budgetary Fund Balance		707,198		996,905		944,664	
Total Revenues, Transfers and Fund Balance	\$	1,606,553	\$	2,313,900	\$	2,129,960	
			_		_		

Actual Expenditu Expenditures FY 2018-		penditures	Estimated Actual Expenditures FY 2019-20		Adopted Budget FY 2020-21		
51000 Salary and Wages	\$	286,920	\$	531,480	\$	537,310	
52000 Fringe Benefits		126,773		236,475		229,697	
53000 Travel						26,750	
54000 Operating Expend.		190,431		161,893		344,952	
55000 Capital Outlay		5,524		439,388		10,000	
Total Expenditures	\$	609,649	\$	1,369,236	\$	1,148,710	
Ending Fund Balance	\$	996,905	\$	944,664	\$	981,251	





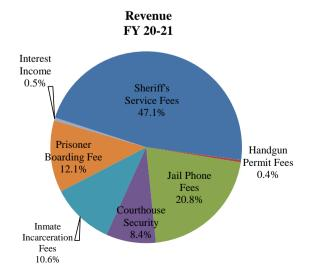
Expenditures

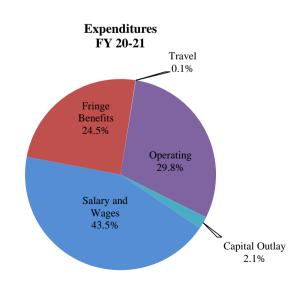
Sheriff Service Fee Fund 1160 FY 2020-21

Sheriff Service Fee Fund O.S. Title 19 § 514, 514.1 and 514.3

Funds from Civil and Criminal process and miscellaneous fees to include finger printing. Monies from the account shall be expended by the Sheriff in the lawful operation of his office.

	Actual Revenue FY 2018-19			Estimated Actual Revenues		dopted and Estimated Budget	
`			FY 2019-20			FY 2020-21	
Inmate Boarding Fees-Cities	\$	-	\$	680,454	\$	510,340	
Sheriff's Service Fees		2,572,625		2,201,272		2,129,249	
Handgun Permit Fees		46,775		16,500		16,740	
Jail Phone Fees		891,917		973,000		875,696	
Courthouse Security		410,912		392,537		356,206	
Inmate Incarceration Fees		703,171		496,331		446,698	
Reimbursements and Misc Fees	423					572,013	
Interest Income		13,408		19,778		18,984	
Total Operating Revenue		4,639,232		4,779,872		4,925,927	
Operating Transfers In Operating Transfers Out Budgetary Fund Balance Total Revenues, Transfers and Fund Balance	\$	897,779 5,537,011	\$	719,083 5,498,955	\$	1,563,126 6,489,053	
		Estimated					
		Actual appenditures	Actual Expenditures			Adopted Budget	
Expenditures	<u>F</u>	Y 2018-19	<u>F</u>	Y 2019-20		FY 2020-21	
51000 Salary and Wages	\$	2,523,355	\$	1,616,043	\$	2,372,232	
52000 Fringe Benefits		1,187,106		796,204		1,337,344	
53000 Travel		6,683		3,304		4,000	
54000 Operating Expend.		1,064,388		1,302,658		1,623,041	
55000 Capital Outlay		36,395		217,620		113,200	
Total Expenditures	\$	4,817,928	\$	3,935,829	\$	5,449,816	
Ending Fund Balance	\$	719,083	\$	1,563,126	# \$	1,039,238	



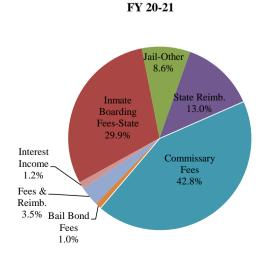


Sheriff Special Revenue Fund 1161 FY 2020-21

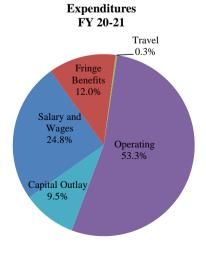
Sheriff Special Revenue Fund O.S. Title 19 § 180.43

Established to account for the collection and expenditures of prisoner boarding fees, for the operation of the jail commissary, housing of federal prisoners, drug enforcement, travel activities and training activities of the Sheriff's office.

		Actual Revenue		Estimated Actual Revenues	Adopted and Estimated Budget		
Revenue	FY 2018-19		FY 2019-20		F	Y 2020-21	
Inmate Boarding Fees-Cities	\$	538,220	\$	-	\$	-	
Inmate Boarding Fees-State		1,228,257		1,184,965		1,010,066	
Jail-Other		386,906		339,120		66,420	
State Reimbursement		499,099		513,874		462,487	
Commissary Fees		1,896,231		1,692,864		1,523,578	
Bail Bond Fees		51,540		39,503		42,438	
Fees & Reimb.		227,085		138,966		388,016	
Interest Income		38,120		48,676		41,265	
Total Operating Revenue	\$	4,865,458	\$	3,957,968	\$	3,534,270	
Operating Transfers In		47,281					
Operating Transfers Out		(50,000)		-		-	
Budgetary Fund Balance		2,844,171		2,716,482		2,482,870	
Total Revenues, Transfers and Fund Balance	\$	7,706,910	\$	6,674,450	\$	6,017,140	
			Estimated				
		Actual		Actual		Adopted	
		xpenditures		xpenditures		Budget	
Expenditures	<u>F</u>	Y 2018-19	F	Y 2019-20	F	Y 2020-21	
51000 Salary and Wages	\$	1,689,250	\$	786,988	\$	889,889	
52000 Fringe Benefits		804,427		368,674		430,031	
53000 Travel		14,247		22,541		10,000	
54000 Operating Expend.		1,885,077		2,037,639		1,911,350	
55000 Capital Outlay		597,429		975,737		342,149	
Total Expenditures	\$	4,990,429	\$	4,191,580	\$	3,583,419	
Ending Fund Balance	\$	2,716,482	\$	2,482,870	\$	2,433,722	



Revenue

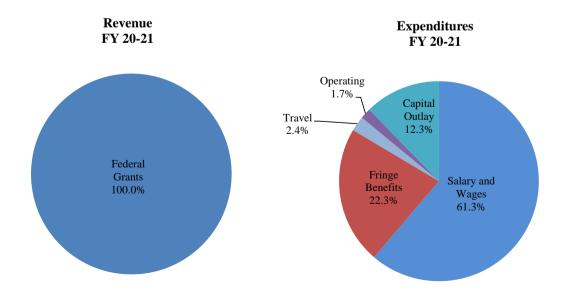


Sheriff Grant Fund 1162 FY 2020-21

Sheriff Grant Fund O.S. Title 19 § 529

Established to account for the collection and expenditures of monies received from state and federal granting agencies.

Revenue	Actual Revenue FY 2018-19		Estimated Actual Revenues FY 2019-20		Adopted and Estimated Budget FY 2020-21	
Federal Grants	\$	323,244	\$	95,359	\$	85,822.87
State Grants		-		2,952		
Technology Grant		100,000		100,000		100,000
Interest Income		-		-		-
Total Operating Revenue		423,244		198,309		185,823
Operating Transfers In		50,000		-		-
Operating Transfers Out		(47,281)		-		-
Budgetary Fund Balance		602,611		686,886		400,923
Total Revenues, Transfers and Fund Balance	\$	1,028,574	\$	885,195	\$	586,746
			E	stimated		
		Actual		Actual	Adopted	
	Ex	xpenditures	$\mathbf{E}\mathbf{x}$	penditures		Budget
Expenditures	<u>F</u>	Y 2018-19	F	Y 2019-20	F	Y 2020-21
51000 Salary and Wages	\$	97,634	\$	206,701	\$	177,299
52000 Fringe Benefits		27,811		29,829		64,436
53000 Travel		2,249				7,050
54000 Operating Expend.		2,712		11,161		5,000
55000 Capital Outlay		211,281		236,582		35,600
Total Expenditures	\$	341,688	\$	484,272	\$	289,385
Ending Fund Balance	\$	686,886	\$	400,923	\$	297,361



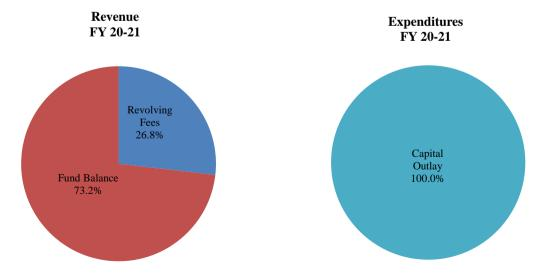
Assessor's Revolving Fee Fund 1201 FY 2020-21

Assessor Fee Revolving Fund O.S. Title 68 § 2829.1

Consists of fees collected by the Assessor for furnishing all records available for copying and for furnishing standard maps. Monies deposited to the fund shall be expended by the County Assessor and shall not be transferred to any other account for a purpose other than 1) For maintenance, replacement and upgrade of computer hardware and software associated with County Assessor databases and geographic information systems; and 2) To provide products and services generated from the database and geographic information.

Revenue	F	Actual Revenue 7 2018-19	R	Actual Revenues 7 2019-20	Adopted and Estimated Budget FY 2020-21		
Revolving Fees	\$	14,145	\$	17,157	\$	15,441	
Total Operating Revenue		14,145		17,157		15,441	
Operating Transfers In		-		-		-	
Operating Transfers Out		-		-		-	
Budgetary Fund Balance		125,320		86,878		42,118	
Total Revenues, Transfers and Fund Balance	\$	139,466	\$	104,035	\$	57,559	

Expenditures	Actual Expenditures FY 2018-19		Estimated Actual Expenditures FY 2019-20		Adopted Budget FY 2020-21	
51000 Salary and Wages	\$	-	\$	-	\$	-
52000 Fringe Benefits		-		-		-
53000 Travel		-		-		-
54000 Operating Expend.		-		-		-
55000 Capital Outlay		52,587		61,917		56,452
Total Expenditures	\$	52,587	\$	61,917	\$	56,452
Ending Fund Balance	\$	86,878	\$	42,118	\$	1,107



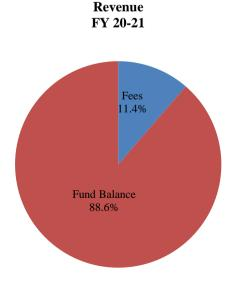
Juvenile Probation Fee Fund 1231 FY 2020-21

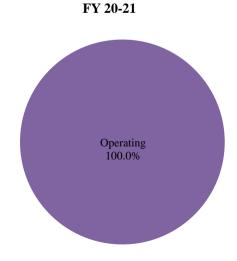
Juvenile Probation Fee Fund - O.S. Title 10A, Article 2 § 2-2-503

If the child is placed on probation, the court may impose a probation fee of no more than \$25 per month, if the court finds that the child or parent or legal guardian of the child has ability to pay the fee. Fees collected shall be used to purchased needed services for Bureau clients such as sanctions, sex offenders' services, counseling, and psychological counseling.

Revenue		Actual Revenue Y 2018-19	R	Actual Revenues 7 2019-20	Adopted and Estimated Budget FY 2020-21	
Fees	\$	17,811	\$	11,902	\$	10,711
Total Operating Revenue	'	17,811		11,902		10,711
Operating Transfers In		-		-		-
Operating Transfers Out		-		-		-
Budgetary Fund Balance		123,546		113,296		83,475
Total Revenues, Transfers and Fund Balance	\$	141,356	\$	125,198	\$	94,187

Expenditures	 Actual Expenditures FY 2018-19		Estimated Actual Expenditures FY 2019-20		Adopted Budget FY 2020-21	
51000 Salary and Wages	\$ -	\$	-	\$	-	
52000 Fringe Benefits	-		-		-	
53000 Travel	-		-		-	
54000 Operating Expend.	28,060		41,723		92,700	
55000 Capital Outlay	_		-		_	
Total Expenditures	\$ 28,060	\$	41,723	\$	92,700	
Ending Fund Balance	\$ 113,296	\$	83,475	\$	1,487	





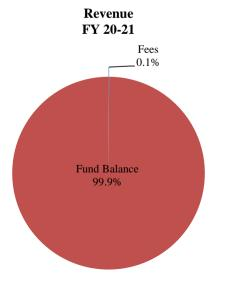
Expenditures

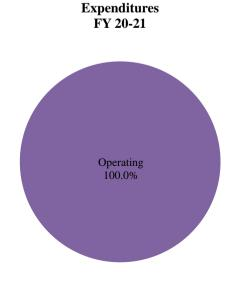
Juvenile Work Restitution Fund 1232 FY 2020-21

Juvenile Work Restitution FundO.S. Title 10A, Article 2 § 2-2-503

The court can order the child to pay the fine which would have been imposed had such a child been convicted of such crime as an adult. Any such fine collected shall be used to allow children otherwise unable to pay restitution to work in community service projects in the private or public sector to earn money to compensate their victims.

Revenue	R	Actual evenue 2018-19	Estimated Actual Revenues FY 2019-20		Adopted and Estimated Budget FY 2020-21	
Fees	\$	250	\$	100	\$	90
Total Operating Revenue	250			100	·	90
Operating Transfers In Operating Transfers Out						
Budgetary Fund Balance		88,624		88,874		88,474
Total Revenues, Transfers and Fund Balance	\$	88,874	\$	88,974	\$	88,564
Expenditures	Exp	Actual enditures 2018-19	Exp	stimated Actual penditures 7 2019-20	I	dopted Budget 2020-21
Expenditures 51000 Salary and Wages	Exp	enditures	Exp	Actual enditures	I	Budget
51000 Salary and Wages 52000 Fringe Benefits	Exp FY	enditures	Exp FY	Actual enditures	FY	Budget
51000 Salary and Wages 52000 Fringe Benefits 53000 Travel	Exp FY	enditures	Exp FY	Actual penditures 2019-20	FY	Budget ' 2020-21
51000 Salary and Wages52000 Fringe Benefits53000 Travel54000 Operating Expend.	Exp FY	enditures	Exp FY	Actual enditures	FY	Budget
51000 Salary and Wages52000 Fringe Benefits53000 Travel54000 Operating Expend.55000 Capital Outlay	Exp FY \$	enditures	Exp FY \$	Actual penditures 7 2019-20	FY	Budget ' 2020-21 1,000
51000 Salary and Wages52000 Fringe Benefits53000 Travel54000 Operating Expend.	Exp FY	enditures	Exp FY	Actual penditures 2019-20	FY	Budget ' 2020-21





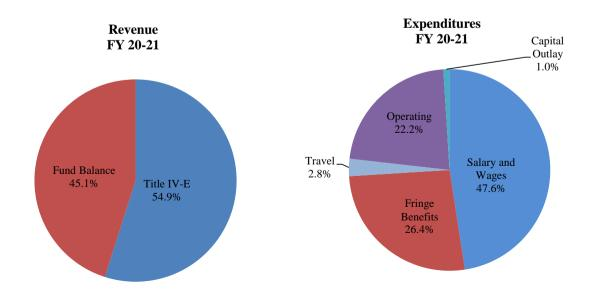
Juvenile Grant Fund 1233 FY 2020-21

Juvenile Grant Fund

Established to account for collections and expenditures of grants received from federal and state agencies.

Revenue	Actual Revenue FY 2018-19		R	stimated Actual Revenues Y 2019-20	Adopted and Estimated Budget FY 2020-21	
State Grants	\$	-	\$	-	\$	-
Federal Grants		-		-		
Title IV-E		314,013		352,425		317,183
Total Operating Revenue		314,013	\$	352,425	\$	317,183
Operating Transfers In						
Operating Transfers Out						
Budgetary Fund Balance		159,354	\$	187,208		260,537
Total Revenues, Transfers and Fund Balance	\$	473,367	\$	539,633	\$	577,720

Expenditures	$\mathbf{E}\mathbf{x}_{\mathbf{j}}$	Actual Actu Expenditures Expend		stimated Actual penditures Y 2019-20	itures Adopted Budget		
51000 Salary and Wages	\$	132,430	\$	131,493	\$	145,204	
52000 Fringe Benefits		77,075		79,387		80,709	
53000 Travel		14,000		1,000		8,500	
54000 Operating Expend.		62,655		65,215		67,830	
55000 Capital Outlay				2,000		3,020	
Total Expenditures	\$	286,159	\$	279,096	\$	305,263	
Ending Fund Balance	\$	187,208	\$	260,537	\$	272,456	



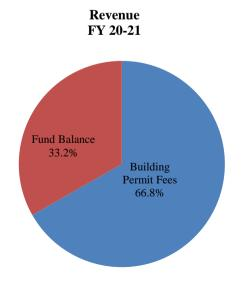
Planning Commission Fund 1240 FY 2020-21

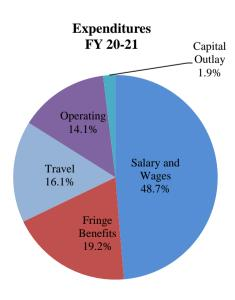
Planning Commission Fee Fund O.S. Title 19 § 868.4

Fees collected for permits and hearings before the Planning Commission, Floodplain Management Board and Board of Adjustment. The funds shall be expended by the planning commission for salaries of the staff, for mailing cost to potentially affected members of the public concerning notice of petitions for amendment to zoning regulations, for books records, supplies, fixtures and other necessary expenses incurred in the operation of the Planning Commission.

Revenue	Actual Revenue FY 2018-19		Estimated Actual Revenues FY 2019-20		Adopted and Estimated Budget FY 2020-21	
Building Permit Fees	\$	301,129	\$	333,748	\$	300,373
Total Operating Revenue		301,129		333,748		300,373
Operating Transfers In						
Operating Transfers Out						
Budgetary Fund Balance		314,332		134,775		149,419
Total Revenues, Transfers and Fund Balance	\$	615,460	\$	468,523	\$	449,792

		Estimated							
		Actual		Actual		Adopted			
Expenditures	•	Expenditures FY 2018-19		Expenditures FY 2019-20		Budget FY 2020-21			
51000 Salary and Wages	\$	300,692	\$	192,267	\$	125,864			
52000 Fringe Benefits		121,608		79,101		49,619			
53000 Travel		24,287		23,137		41,500			
54000 Operating Expend.		27,277		23,378		36,560			
55000 Capital Outlay		6,821		1,221		1,000			
Total Expenditures	\$	480,686	\$	319,103	\$	254,543			
Ending Fund Balance	\$	134,775	\$	149,419	\$	195,249			

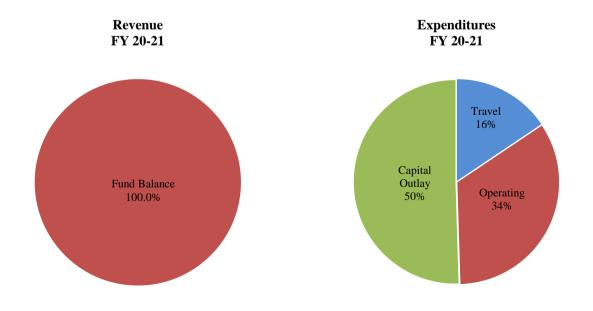




Local Emergency Planning Committee Fund 1250 FY 2020-21

Local Emergency Planning Committee HMEP Grant O.S. Title 27A § 4-2-103 Grant funds received from the U.S. Department of Transportation through the Oklahoma Department of Civil Emergency Management. Restricted for the LEPC for Hazardous Materials Emergency Planning activities.

Revenue	Actual Revenue FY 2018-19		Re	timated Actual evenues 2019-20	Adopted and Estimated Budget FY 2020-21		
HMEP Grant Revenues	\$	9,618	\$	-	\$	-	
Total Operating Revenue		9,618		-		-	
Operating Transfers In							
Operating Transfers Out							
Budgetary Fund Balance		0		9,618		9,618	
Total Revenues, Transfers and Fund Balance	\$	9,618	\$	9,618	\$	9,618	
Expenditures	Actual Expenditures FY 2018-19		Exp	timated Actual enditures 2019-20	В	dopted Sudget	
		2018-19		2019-20		2020-21	
51000 Salary and Wages	\$	-	\$	-	\$	2020-21	
52000 Fringe Benefits		- - -		- -		<u>2020-21</u> - -	
52000 Fringe Benefits 53000 Travel		- - -		- - -		2020-21 - - 1,500	
52000 Fringe Benefits53000 Travel54000 Operating Expend.		- - - -		- - - -		1,500 3,262	
52000 Fringe Benefits 53000 Travel		- - - - -		- - - - -		1,500	



\$

9,618

\$

9,618

\$

Ending Fund Balance

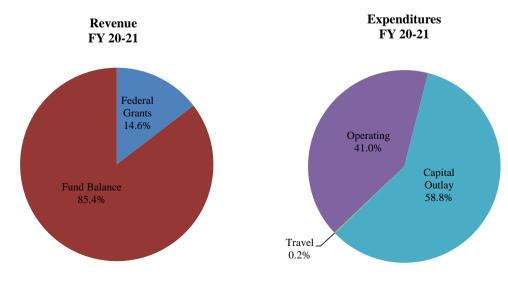
Emergency Management Fund 1251 FY 2020-21

Emergency Management Fund O.S. Title 63 § 683.1

Revenues received from the Federal Emergency Management Agency for travel, operations, and capital items relating to the Emergency Management program.

Revenue	Actual Revenue FY 2018-19		Estimated Actual Revenues FY 2019-20		Adopted and Estimated Budget FY 2020-21	
Federal Grants-DPPE/Emergency Operation	ı					
Plan/HMPG	\$	81,793	\$	109,839	\$	98,855
EM Comm Infrastructure		45,350				
FEMA Reimb		1,010		-		-
Total Operating Revenue		128,153		109,839		98,855
Operating Transfers In		-				
Operating Transfers Out		-				
Budgetary Fund Balance		449,009		491,274		578,242
Total Revenues, Transfers and Fund Balance	\$	577,162	\$	601,113	\$	677,097

			E	stimated		
		Actual		Actual	A	Adopted
Expenditures	-	penditures 7 2018-19	•	penditures Y 2019-20		Budget 7 2020-21
51000 Salary and Wages	\$	=	\$	=	\$	-
52000 Fringe Benefits		-		-		-
53000 Travel		-		260		943
54000 Operating Expend.		12,326		9,779		228,206
55000 Capital Outlay		73,562		12,832		327,081
Total Expenditures	\$	85,888	\$	22,870	\$	556,230
Ending Fund Balance	\$	491,274	\$	578,242	\$	120,868



Court Services Fund 1260 FY 2020-21

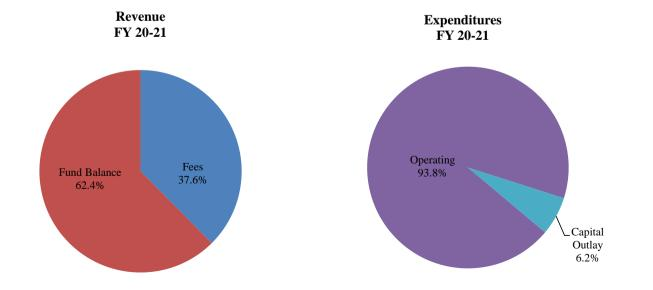
Community Service Fee Fund O.S. Title 22 § 991a-4.1

Ending Fund Balance

Program established to provide an alternative to incarceration for nonviolent felony offenders Fees are paid by individuals sentenced to perform community service by the courts.

Revenue	F	Actual Revenue 7 2018-19	R	stimated Actual Revenues 7 2019-20	E	opted and stimated Budget 7 2020-21
Fees	\$	85,914	\$	72,227	\$	67,411
Total Operating Revenue		85,914		72,227		67,411
Operating Transfers In Operating Transfers Out						
		142,485		153,379		112,027
Budgetary Fund Balance	Φ.	220, 200				
Budgetary Fund Balance Total Revenues, Transfers and Fund Balance	\$	228,399	\$	225,605	\$	179,438
• •	Exp	228,399 Actual penditures 7 2018-19	E Exp	stimated Actual penditures Z 2019-20	A	Adopted Budget
Total Revenues, Transfers and Fund Balance Expenditures 51000 Salary and Wages	Exp	Actual penditures	E Exp	stimated Actual penditures	A	Adopted Budget
Total Revenues, Transfers and Fund Balance Expenditures 51000 Salary and Wages 52000 Fringe Benefits	Ex _I FY	Actual penditures	E Exp FY	stimated Actual penditures	FY	Adopted Budget
Total Revenues, Transfers and Fund Balance Expenditures 51000 Salary and Wages 52000 Fringe Benefits 53000 Travel	Ex _I FY	Actual penditures 7 2018-19 - -	E Exp FY	stimated Actual penditures 7 2019-20	FY	Adopted Budget
Expenditures 51000 Salary and Wages 52000 Fringe Benefits 53000 Travel 54000 Operating Expend.	Ex _I FY	Actual penditures	E Exp FY	stimated Actual penditures 7 2019-20	FY	Adopted Budget 7 2020-21 - - 166,300
Total Revenues, Transfers and Fund Balance Expenditures 51000 Salary and Wages 52000 Fringe Benefits 53000 Travel	Ex _I FY	Actual penditures 7 2018-19 - -	E Exp FY	stimated Actual penditures 7 2019-20	FY	Adopted Budget 7 2020-21 - - -

\$



153,379

\$

2,167

112,027

Community Sentencing Fund 1270 FY 2020-21


Community Sentencing Fund O.S. Title 22 § 988.6

Program established to provide an alternative to incarceration for nonviolent felony offenders.

Fees are paid by individuals sentenced to perform community service by the courts.

Revenue	R	Actual Revenue 7 2018-19	F	stimated Actual Revenues Y 2019-20	E	opted and stimated Budget 7 2020-21
Offender Fees	\$	510	\$	-	\$	-
State DOC Reimb.				_		-
Total Operating Revenue		510		-		-
Operating Transfers In						
Operating Transfers Out						
Budgetary Fund Balance		283,720		264,448		264,448
	\$	284,230	\$	264,448	\$	264,448
Total Revenues, Transfers and Fund Balance	Ψ	,				
Total Revenues, Transfers and Fund Balance Expenditures	Exp	Actual penditures 2018-19	Ex	stimated Actual penditures Y 2019-20		Adopted Budget 7 2020-21
	Exp	Actual penditures	Ex	Actual penditures		Budget
Expenditures 51000 Salary and Wages 52000 Fringe Benefits	Exp FY	Actual penditures	Exp	Actual penditures	FY	Budget
Expenditures 51000 Salary and Wages 52000 Fringe Benefits 53000 Travel	Exp FY	Actual penditures 2018-19	Exp	Actual penditures	FY	Budget
Expenditures 51000 Salary and Wages 52000 Fringe Benefits 53000 Travel 54000 Operating Expend.	Exp FY	Actual penditures	Exp	Actual penditures	FY	Budget
Expenditures 51000 Salary and Wages 52000 Fringe Benefits 53000 Travel 54000 Operating Expend. 55000 Capital Outlay	Exp FY \$	Actual penditures 7 2018-19	Ex; FY \$	Actual penditures	FY	Budget
Expenditures 51000 Salary and Wages 52000 Fringe Benefits 53000 Travel 54000 Operating Expend.	Exp FY	Actual penditures 2018-19	Exp	Actual penditures	FY	Budget



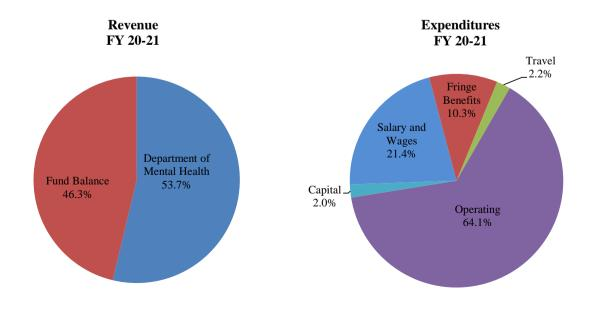


Drug Court Fund O.S. Title 22 § 471.1

Established to account for funds received from the Department of Mental Health for the purpose of administering a drug-court program.

Revenue	F	Actual Revenue Y 2018-19	F	stimated Actual Revenues Y 2019-20	E	opted and stimated Budget Y 2020-21
Department of Mental Health	\$	441,666	\$	395,958	\$	356,362
Total Operating Revenue		441,666		395,958		356,362
Operating Transfers In						
Operating Transfers Out						
Budgetary Fund Balance		296,435		506,510		306,831
Total Revenues, Transfers and Fund Balance	\$	738,101	\$	902,468	\$	663,194

			E	stimated	
Expenditures	Exp	Actual penditures Y 2018-19		Actual penditures Y 2019-20	Adopted Budget Y 2020-21
51000 Salary and Wages	\$	95,744	\$	104,531	\$ 101,700
52000 Fringe Benefits		44,756		53,061	49,024
53000 Travel				5,290	10,000
54000 Operating Expend.		89,219		430,941	304,322
55000 Capital Outlay		1,872		1,813	9,400
Total Expenditures	\$	231,591	\$	595,637	\$ 474,446
Ending Fund Balance	\$	506,510	\$	306,831	\$ 188,748



Drug Court User Fee Fund 1281 FY 2020-21

Drug Court User Fee Fund O.S. Title 22 § 471.1

Ending Fund Balance

Established to account for user fees and other fees paid by offenders and donations collected in conjunction with the Drug Court program.

Revenue	F	Actual Revenue 7 2018-19	R	stimated Actual Revenues Y 2019-20	E	opted and stimated Budget Z 2020-21
Fees	\$	94,466	\$	97,756	\$	87,980
Total Operating Revenue		94,466		97,756		87,980
Operating Transfers In Operating Transfers Out						
Budgetary Fund Balance		64,020		50,072		43,193
Total Revenues, Transfers and Fund Balance	\$	158,486	\$	147,828	\$	131,174
Expenditures	Exp	Actual penditures 7 2018-19	Ex	stimated Actual penditures Y 2019-20]	Adopted Budget 7 2020-21
51000 Salary and Wages	Exp	oenditures	Ex	Actual penditures]	Budget
51000 Salary and Wages 52000 Fringe Benefits	Exp FY	oenditures	Ex _j	Actual penditures	FY	Budget
51000 Salary and Wages	Exp FY	oenditures	Ex _j	Actual penditures	FY	Budget
51000 Salary and Wages 52000 Fringe Benefits	Exp FY	oenditures	Ex _j	Actual penditures	FY	Budget
51000 Salary and Wages 52000 Fringe Benefits 53000 Travel	Exp FY \$	2 2018-19 - - - - - - - - - - - - - - - -	Ex ₁ FY	Actual penditures Y 2019-20 104,635	FY	Budget 7 2020-21
51000 Salary and Wages 52000 Fringe Benefits 53000 Travel 54000 Operating Expend.	Exp FY	enditures 7 2018-19	Ex _j	Actual penditures Y 2019-20	FY	Budget 7 2020-21 - -

\$

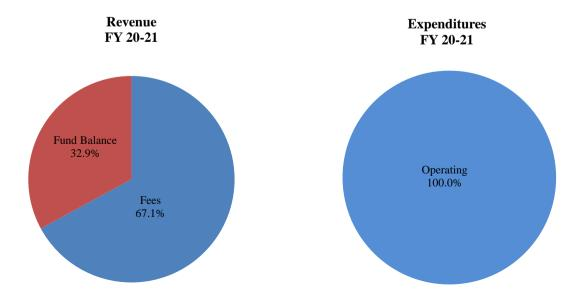
50,072

\$

43,193

\$

16,174



Mental Health Court Fund 1282 FY 2020-21

Mental Health Court Fund O.S. Title 22 § 472

54000 Operating Expend.

55000 Capital Outlay

Total Expenditures

Ending Fund Balance

Established to account for funds received from the Department of Mental Health for the purpose of administering a mental health program in accordance with T. 22 O.S. §472.

Revenue	Actual Revenue Y 2018-19	R	stimated Actual Revenues Y 2019-20	E	opted and stimated Budget 7 2020-21
Department of Mental Health	\$ 147,372	\$	184,497	\$	166,047
Total Operating Revenue	147,372		184,497		166,047
Operating Transfers In Operating Transfers Out	_		_		_
Budgetary Fund Balance	135,132		181,697		297,862
Total Revenues, Transfers and Fund Balance	\$ 282,504	\$	366,194	\$	463,910
Expenditures	Actual penditures Y 2018-19	Exp	stimated Actual penditures 7 2019-20		Adopted Budget 7 2020-21
51000 Salary and Wages	\$ -	\$	-	\$	-
52000 Fringe Benefits	-		-		-
53000 Travel	-		-		-

\$

\$

96,591

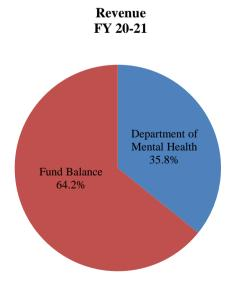
100,807

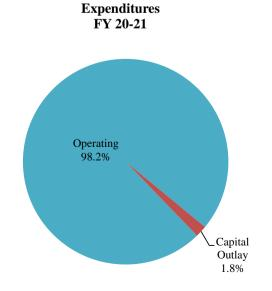
181,697

4,216

\$

\$





66,692

68,331

297,862

\$

\$

1,639

97,001

1,800

98,801

365,109

Shine Program Fund 1290 FY 2020-21

SHINE Program Fund O.S. Title 19 § 339.7

Program established to remove graffiti, overgrowth of weeds and grass, and the pickup and hauling of trash and debris from public areas in Oklahoma County and to aid in all SHINE related expenses of this program related to the expense of county employees who are tasked with supervising low level offenders who have been court ordered and sentenced to perform community service for the SHINE program.

Revenue	F	Actual Revenue 7 2018-19	R	stimated Actual evenues 7 2019-20	Est B	pted and imated udget 2020-21
Shine Court Fees	\$	792	\$	414	\$	373
City and Other County Reimbursements		94,605		7,383		-
Donations		-		4,863		-
Total Operating Revenue		95,397		12,660		373
Operating Transfers In		-				
Operating Transfers Out						
Budgetary Fund Balance		22,359		28,445		824
Total Revenues, Transfers and Fund Balance	\$	117,756	\$	41,105	\$	1,196

Expenditures	Exp	Actual penditures 7 2018-19	Exp	stimated Actual senditures 2019-20	В	dopted Budget 2020-21
51000 Salary and Wages	\$	46,017			\$	-
52000 Fringe Benefits		20,911				-
53000 Travel				-		-
54000 Operating Expend.		22,382		40,281		-
55000 Capital Outlay				-		_
Total Expenditures	\$	89,310	\$	40,281	\$	-
Ending Fund Balance	\$	28,445	\$	824	\$	1,196

Revenue FY 20-21

Fund Balance 68.9%

Shine Court Fees 31.1%

Expenditures FY 20-21

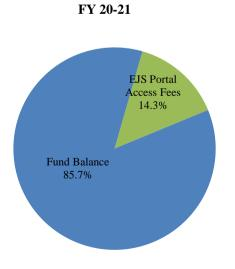
MIS Special Revenue Fund Fund 1300 FY 2020-21

MIS Special Revenue Fund

Program established to collect funds for EJS Portal Access.

Revenue	F	Actual Revenue 7 2018-19	R	stimated Actual evenues ' 2019-20	Es 1	opted and stimated Budget 2020-21
EJS Portal Access Fees	\$	3,050	\$	3,960	\$	3,564
Total Operating Revenue		3,050		3,960		3,564
Operating Transfers In		-				
Operating Transfers Out						
Budgetary Fund Balance		22,396		17,354		21,314
Total Revenues, Transfers and Fund Balance	\$	25,446	\$	21,314	\$	24,878
		Actual penditures		stimated Actual penditures		.dopted Budget
Expenditures	_	2018-19	-	2019-20		2020-21

		Estimated		
	Actual	Actual	Ado	pted
	Expenditures	Expenditures	Bud	lget
Expenditures	FY 2018-19	FY 2019-20	FY 20	20-21
51000 Salary and Wages	-	-	\$	-
52000 Fringe Benefits	-	-		-
53000 Travel	-	-		-
54000 Operating Expend.	8,092	-		-
55000 Capital Outlay	-	-		-
Total Expenditures	\$ 8,092	\$ -	\$	
Ending Fund Balance	\$ 17,354	\$ 21,314	\$	24,878



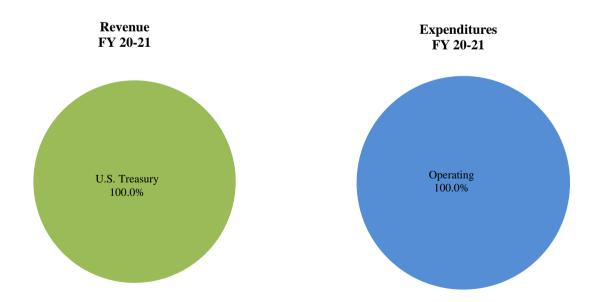
Revenue

Expenditures FY 20-21

Special Projects Fund Fund 1400-Coronavirus Relief Fund FY 2020-21


This fund was established to account for the funds received from the Coronavirus Relief Fund established by the Coronavirus Aid, Relief, and Economic Security Act (CARES Act). The payments received from the fund may only be used to cover costs that are necessary expenditures incurred due to the public health emergency with respect to the Coronavirus Disease 2019 (COVID-19).

Revenue	Actual Revenue FY 2018-	-	Estimated Actual Revenues FY 2019-20		Adopted and Estimated Budget FY 2020-21
U.S. Treasury	\$	- \$		- \$	47,291,598
Total Operating Revenue		-		-	47,291,598
Operating Transfers In		-			
Operating Transfers Out					
Budgetary Fund Balance		<u>-</u>		<u> </u>	_
Total Revenues, Transfers and Fund Balance	\$	<u>-</u> \$		<u> </u>	47,291,598
Expenditures	Actual Expenditu FY 2018-		Estimated Actual Expenditures FY 2019-20	1	Adopted Budget FY 2020-21
Expenditures 51000 Salary and Wages	Expenditu		Actual Expenditures	<u>1</u> - \$	Budget
	Expenditu		Actual Expenditures	_	Budget
51000 Salary and Wages 52000 Fringe Benefits 53000 Travel	Expenditu		Actual Expenditures	_	Budget FY 2020-21
51000 Salary and Wages52000 Fringe Benefits53000 Travel54000 Operating Expend.	Expenditu		Actual Expenditures	_	Budget
51000 Salary and Wages52000 Fringe Benefits53000 Travel54000 Operating Expend.55000 Capital Outlay	Expenditu FY 2018-	19 - - - - -	Actual Expenditures	- \$ - - -	Budget FY 2020-21 - - 47,291,598
51000 Salary and Wages52000 Fringe Benefits53000 Travel54000 Operating Expend.	Expenditu		Actual Expenditures	_	Budget FY 2020-21



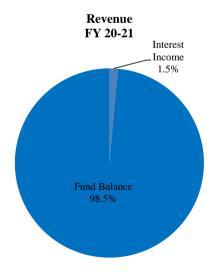
Capital Projects

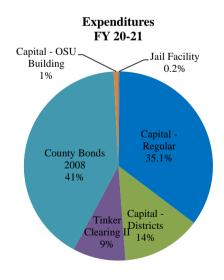




Capital Projects Budget Summary FY 2020-21

	1	Actual FY 2018-19		Estimated Actual FY 2019-20		Adopted and Estimated FY 2020-21	
Beginning Fund Balance	\$	8,058,048	\$	7,329,778	\$	5,813,765	
Revenue							
Oklahoma Department of Commerce	\$	-	\$	-	\$	-	
TIF Reimbursements		416,519		680,268		1,238,554	
Miscellaneous Revenue		40,762		405,925		-	
Interest Income		123,857		95,208		85,687	
Total Revenue	\$	581,137	\$	2,177,584	\$	1,324,241	
Total Transfers (Net)		2,835,000		1,913,466		1,228,466	
Total Resources	\$	11,474,185	\$	11,420,828	\$	8,366,472	
Expenditures							
Capital - Regular	\$	3,628,711	\$	5,144,447	\$	1,228,466	
Capital - Districts		-		-		474,489	
Tinker Clearing I		7,500		-		716,908	
Tinker Clearing II		1,250		-		316,584	
County Bonds 2008		506,946		442,981		1,449,259	
Jail Facility		-		19,635		7,511	
Capital - OSU Building		-		-		27,983	
Total Expenditures	\$	4,144,407	\$	5,607,063	\$	4,221,199	
Ending Fund Balance	\$	7,329,778	\$	5,813,765	\$	4,145,273	





Capital Projects-Regular Fund 2010

Capital Project-Regular Fund O.S. Title 19 § 1409 **FY 2020-21**

Major capital improvements financed by general obligation bonds, capital grants or contributions shall use a capital projects fund budget.

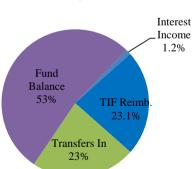
All capital improvement projects to County owned buildings are budgeted and paid from the Capital Project-Regular fund.

Revenue		Actual Revenue 2018-19]	Estimated Revenues 2019-20	Adopted and Estimated Budget 2020-21		
Interest Income	\$	82,063	\$	70,443	\$	63,398	
TIF Reimbursements		416,519		680,268		1,238,554	
Misc Reimb		27,092		337,615			
Total Operating Revenue		525,674		1,088,326		1,301,952	
Operating Transfers In		2,835,000		1,913,466		1,228,466	
Operating Transfers Out		-		-		-	
Budgetary Fund Balance		5,235,367		4,967,330		2,824,675	
Total Revenues, Transfers and Fund Balance	\$	8,596,041	\$	7,969,122	\$	5,355,093	
Expenditures	Ex	Actual Expenditures 2018-19		Estimated Expenditures 2019-20		dopted and Estimated Budget 2020-21	
Facilities	_						
Capital Projects-as needed					\$	1,228,466	
Annex:							
Courtyards east/west landscaping, sidewalk							
replacement, bench replacement and other			Φ.	50 00 c			
repairs			\$	57,376		-	
5th Floor Annex DA Civil HVAC		202 020		507 141		-	
Annex Temporary 6th Floor Relocation Annex roof drain repair		382,830		507,141 31,855			
Annex & courthouse snack area		32,144		24,010			
Jail Facility:		32,144		24,010			
Jail Hydronic Pipe Repair		1,145,766		1,054,234			
Jail mold remediation-Kitchen/HVAC		234,844		1,034,234			
Jail mold remediation-Upper floors		177,170		123,250			
Jail Wall Repair		1,7,170		192,050			
Jail Ventilation Repair				33,950			
Jail Fire Pump Replacement				38,247			
Jail-Steam Pipe repair				34,200			
r · · · r · ·				- ,			

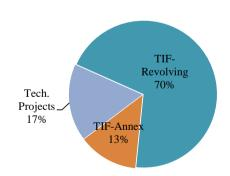
Capital Projects-Regular Fund 2010 FY 2020-21

Juvenile:	F 1 2020	-41		
Smoke detector sensors		21,631		
Shower light fixture replacements		4,455		
Roof/Drain repairs		2,990		
Replace cell doors in dayroom			42,031	
Kitchen Air Unit			14,994	
Brick Tuck and Window Seal			84,720	
Cell Doors			65,523	
Repair North Atrium			6,515	
Juvenile Referee Courtroom			6,144	
Cameras in stairwells			14,406	
Sally port garage door repair			1,903	
Courthouse:				
8th floor remodel			30,308	-
Carpet			24,525	-
Elevator drives upgrade		11,800		
Jail elevator			22,099	
OG&E Vault			45,000	
Damaged Elevator "A" Doors			8,000	
Courthouse Elevators Concrete Ledge Cover			 130,000	
Total Facilities Projects	\$	2,013,631	\$ 2,592,480	\$ 1,228,466
Techology Projects		273,774	982,985	-
TIF - County Annex		211,674	798,209	
TIF - Revolving		1,129,633	770,773	
Total Expenditures	\$	3,628,711	\$ 5,144,447	\$ 1,228,466
Ending Fund Balance	\$	4,967,330	\$ 2,824,675	\$ 4,126,627





Expenditures 20-21



Capital Projects Budget Detail FY 2020-2021

Facilities	<u>Requested</u>	Adopted <u>Budget</u>		
Capital Projects - as needed	\$ 300,000	\$ 1,228,466		
Courthouse				
Seating	50,000			
Carpet	50,000			
Elevator upgrade	1,000,000			
Elevator ledges	100,000			
County Office Building -Annex				
6th floor restoration	100,000			
Annex carpet	50,000			
Jail				
Engineering cost/HVAC exhaust system	200,000			
Exhaust system repair	1,500,000			
Insurance deductible and depreciation	150,000			
Grand Total Facilities	\$ 3,500,000	\$ 1,228,466		
Technology				
Server Host Upgrade	150,000			
Total Technology	\$ 150,000	\$ -		
Grand Total Capital Projects	\$ 3,650,000	\$ 1,228,466		

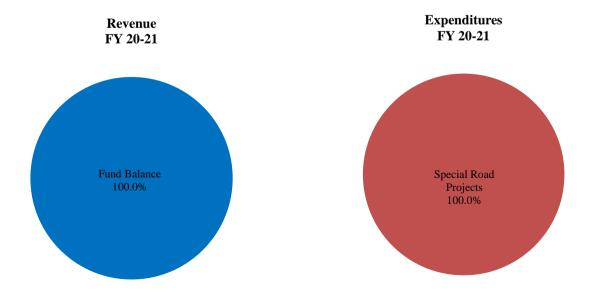
Capital Projects-Districts Fund 2020 FY 2020-21

Capital Project-Districts Fund O.S. Title 19 § 1409

Major capital improvements financed by general obligation bonds, capital grants or contributions shall use a capital projects fund budget.

Fund established to account for highway capital projects.

Revenue	_	Actual Revenue 2018-19	R	stimated Actual Sevenues 2019-20	Adopted and Estimated Budget 2020-21	
Miscellaneous Revenue	\$ - \$ -		-	\$	-	
Federal Reimb - Bridge Project						-
Total Operating Revenue		-		-		-
Operating Transfers In		<u>-</u>				
Operating Transfers Out		_				
Budgetary Fund Balance		474,489		474,489		474,489
Total Revenues, Transfers and Fund Balance	\$	474,489	\$	474,489	\$	474,489
Expenditures		Actual penditures 2018-19	Exj	stimated Actual penditures 2019-20	E	opted and stimated Budget 2020-21
Special Road Projects	\$	-	\$	-	\$	474,489
Total Expenditures	\$	-	\$	-	\$	474,489
Ending Fund Balance	\$	474,489	\$	474,489	\$	-

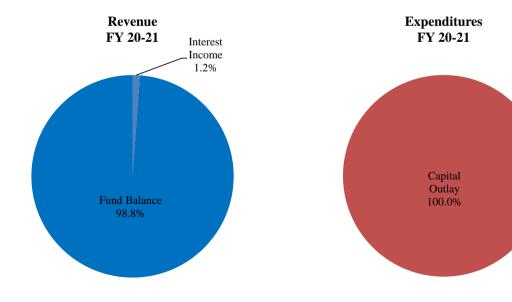


Capital Projects Tinker Clearing I Fund 2030 FY 2020-21

Capital Project-Tinker Clearing O.S. Title 62 Chapter 2 § 351-359

This fund was established to account for the collection and expenditures of two Airport Hazard bonds issued in 1973 and 1975 authorized by voters in a special election for the acquisition and clearing of land surrounding Tinker Air Force Base.

Revenue	I	Actual Actual Revenue Revenue 2018-19 2019-20			al Estimated ues Budget			
Interest Income	\$ 13,072		\$ 13,072		\$	9,278	\$	8,350
Miscellaneous		400		68,310		=		
Total Operating Revenue		13,472		77,588		8,350		
Operating Transfers In								
Operating Transfers Out								
Budgetary Fund Balance		624,997		630,970		708,558		
Total Revenues, Transfers and Fund Balance	\$	638,470	\$	708,558	\$	716,908		
Expenditures	Exp	Actual penditures 2018-19	Exp	stimated Actual penditures 2019-20	E	opted and stimated Budget 2020-21		
55000 Capital Outlay	\$	7,500	\$	-	\$	716,908		
Total Expenditures	\$	7,500	\$	-	\$	716,908		
Ending Fund Balance	\$	630,970	\$	708,558	\$	-		

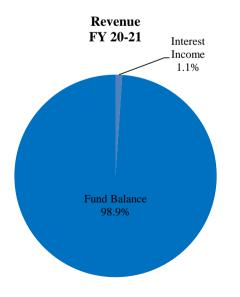


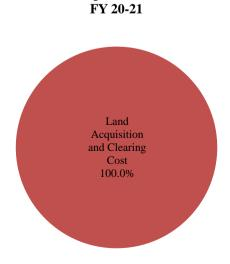
Capital Projects Tinker Clearing II Fund 2031 FY 2020-21

Capital Project-Tinker Clearing II O.S. Title 62 Chapter 2 § 351-359

Established to account for the collection and expenditures of \$20,000,000 of General Obligation Bonds issued in 2002 & 2003. The bonds were issued for the purpose of acquiring property in the vicinity of Tinker Air Force Base in order to provide for the safety of those citizens and provide for the continued assurance of the economic well being of Oklahoma County.

Revenue	· -	Actual Revenue 2018-19	F	stimated Actual Revenues 2019-20	Adopted and Estimated Budget 2020-21		
Interest Income	\$	5,952	\$	3,749	\$	3,374	
Miscellaneous		13,000		-		-	
Total Operating Revenue		18,952		3,749		3,374	
Operating Transfers In							
Operating Transfers Out							
Budgetary Fund Balance		291,759		309,461		313,210	
Total Revenues, Transfers and Fund Balance	\$	310,711	\$	313,210	\$	316,584	
Expenditures		Actual penditures 2018-19	Ex	stimated Actual penditures 2019-20	E	opted and stimated Budget 2020-21	
Administrative Cost	\$	1,250	\$	-	\$	-	
Land Acquisition and Clearing Cost		_				316,584	
Total Expenditures	\$	1,250	\$	<u>-</u>	\$	316,584	
Ending Fund Balance	\$	309,461	\$	313,210	\$	-	





Expenditures

Capital Projects County Bonds 2008 Fund 2032 FY 2020-21

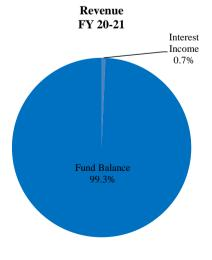
Capital Project-County Bonds 2008 O.S. Title 62 Chapter 2 § 351-359

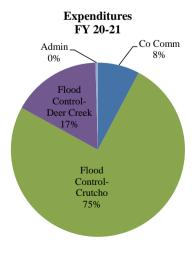
Established to account for the collection and expenditures of \$61,500,000 of General Obligation Bonds issued in 2008. The bonds were issued to provide funds for 1.) the acquisition of the General Motors plant and land located near the Tinker Air Force Base. 2.) Natural hazard mitigation and flooding control at Crutcho Creek and Deer Creek flood plains and surrounding areas which facilitate the construction of infrastructure and acquisition of real property.

3.)To provide funds for the purpose of providing capital improvements for the Oklahoma County Courthouse and Annex buildings including utility systems replacement, such as plumbing, electrical, sewer, HVAC and fire suppression systems.

Revenue	Actual Revenue 2018-19]	Estimated Actual Revenues 2019-20	Adopted and Estimated Budget 2020-21
Oklahoma Department of Commerce	\$ -	\$	-	-
FEMA	-		996,183	-
Interest Income	22,089		11,251	10,126
Total Revenue	22,089		1,007,434	10,126
Operating Transfers In	-		-	-
Operating Transfers Out	-		-	-
Budgetary Fund Balance	1,370,071		885,214	1,449,667
Total Revenues, Transfers and Fund Balance	\$ 1,392,160	\$	1,892,648	1,459,793

Expenditures	Actual Expenditures Exp 2018-19 2			Adopted and Estimated Budget 2020-21	
Flood Control-Crutcho	\$ 506,946	\$	431,875	1,078,402	
Flood Control-Deer Creek	-		11,106	221,721	
County Building Projects				-	
Sale of Material-GM Plant	-		-	-	
County Bonds/Admin	_			149,136	
Total Expenditures	\$ 506,946	\$	442,981	1,449,259	
Ending Fund Balance	\$ 885,214	\$	1,449,667	10,534	



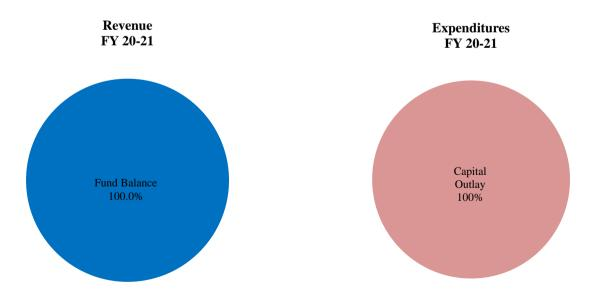


Jail Facility Fund 2040 FY 2020-21

Jail Facility Fund

Established to account for the collection and expenditures of a temporary 1 cent sales tax in 1988 for the construction of the Oklahoma County Jail Facility built in 1992. Revenue received today is from unpaid sales taxes that are paid from property tax liens when the property is sold.

Revenue		Actual Revenue 2018-19	R	stimated Actual evenues 019-20	Adopted and Estimated Budget 2020-21	
Sales Tax	\$ 269		\$	-	\$	_
Total Operating Revenue		269		-		-
Operating Transfers In						
Operating Transfers Out						
Budgetary Fund Balance		26,876		27,146		7,511
Total Revenues, Transfers and Fund Balance	\$	27,146	\$	27,146	\$	7,511
Expenditures	Exp	Actual penditures 2018-19	Exp	stimated Actual enditures 019-20	Es B	pted and timated Sudget 020-21
Capital Outlay	\$		\$	19,635	\$	7,511
Total Expenditures	\$	-	\$	19,635	\$	7,511
Ending Fund Balance	\$	27,146	\$	7,511	\$	-

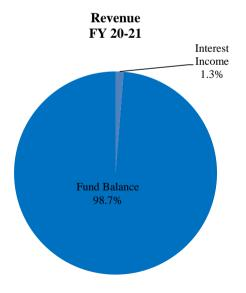


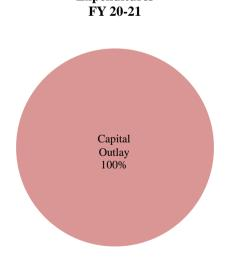
Sale of Property Fund 2050 FY 2020-21

Capital Project-Sale of Property Fund O.S. Title 19 § 339.3

Established to account for all funds received from the sale of land, sites or structures to be used for the purchase or construction of facilities for use by the county.

Revenue	R	Actual evenue 018-19	Estimated Actual Revenues 2019-20		Adopted and Estimated Budget 2020-21	
Interest Income	\$	162	\$	116	\$	105
Miscellaneous Revenue		=_		=_		
Total Operating Revenue		162		116		105
Operating Transfers In		-		-		-
Operating Transfers Out		-		-		-
Budgetary Fund Balance		7,730		7,892		8,008
Total Revenues, Transfers and Fund Balance	\$	7,892	\$	8,008	\$	8,113
Expenditures	Actual Expenditures 2018-19		Estimated Actual Expenditures 2019-20		Adopted and Estimated Budget 2020-21	
Capital Outlay	\$		\$		\$	
Total Expenditures	\$	-	\$	-	\$	-
Ending Fund Balance	\$	7,892	\$	8,008	\$	8,113





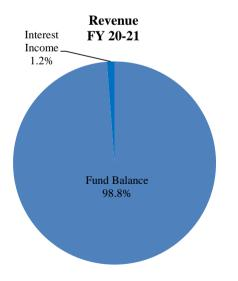
Expenditures


Sale of Land - OSU Building **Fund 2060** FY 2020-21

Capital Project-OSU Building - Sale of Land Fund O.S. Title 19 § 339.3

Established to account for the funds received from the sale of property where there is currently located a building housing the Oklahoma County Extension Service. A portion of the proceeds is to be used for the purpose of providing a suitable replacement facility for the Oklahoma County Extension Service.

Revenue	F	Actual Revenue 2018-19	R	stimated Actual evenues 019-20	Adopted and Estimated Budget 2020-21		
Interest Income	\$	518	\$	371	\$	334	
Sale of Land		-		-		-	
Total Operating Revenue		518		371		334	
Operating Transfers In		_		_		-	
Operating Transfers Out		-		-		_	
Budgetary Fund Balance		26,759		27,277		27,648	
Total Revenues, Transfers and Fund Balance	\$	27,277	\$	27,648	\$	27,983	
Expenditures	Exp	Actual penditures 2018-19	Exp	stimated Actual senditures 019-20	Es 1	opted and stimated Budget 020-21	
Capital Outlay	\$	-	\$	-	\$	27,983	
Total Expenditures	\$	-	\$	-	\$	27,983	
Ending Fund Balance	\$	27,277	\$	27,648	\$	-	






Expenditures

Debt Service






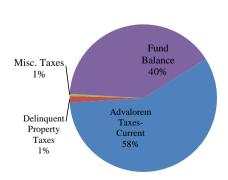
Debt Service Fund 3010 FY 2020-21

Debt Service Fund O.S. Title 62 O.S. § 431

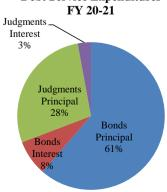
Fund established to account for ad valorem taxes levied for the payment of outstanding bonds and judgments against Oklahoma County.

				Estimated	Adopted and		
		Actual		Actual	Estimated Budget		
		Revenue		Revenues			
Revenue		2018-19		2019-20		2020-21	
Ad Valorem Tax - Current	\$	9,525,603	\$	8,773,317	\$	6,106,642	
Ad Valorem Tax - Prior		231,818		269,962		242,965	
Miscellaneous Property Taxes		78,594		86,408		77,767	
Total Property Taxes		9,836,015		9,129,687		6,427,375	
Interest Income		72,930		97,241		87,517	
Total Operating Revenue		9,908,946		9,226,928		6,514,891	
Operating Transfers In		-		-		-	
Operating Transfers Out		-		-		-	
Budgetary Fund Balance		6,605,165		6,457,151		6,279,603	
Total Revenues, Transfers and Fund Balance	\$	16,514,110	\$	15,684,079	\$	12,794,494	
				Estimated			
		Actual		Actual		Adopted	
	E	xpenditures	E	xpenditures		Budget	
Expenditures		2018-19		2019-20		2020-21	
Bonds							
Principal	\$	5,640,000	\$	5,530,000	\$	5,480,000	
Interest		1,023,613		852,100		699,450	
Total Bond Payments		6,663,613		6,382,100		6,179,450	
Judgments							
Principal		2,769,996		2,657,396		2,488,563	
Interest		623,350		364,980		259,008	
Total Judgment Payments		3,393,346		3,022,376		2,747,570	
Total Expenditures	\$	10,056,959	\$	9,404,476	\$	8,927,020	
Ending Fund Balance	\$	6,457,151	\$	6,279,603	\$	3,867,473	





Debt Service Expenditures FY 20-21



OKLAHOMA COUNTY BNSF BONDS General Obligation Limited Tax Bonds 2014 BNSF Rail Yard acquisition

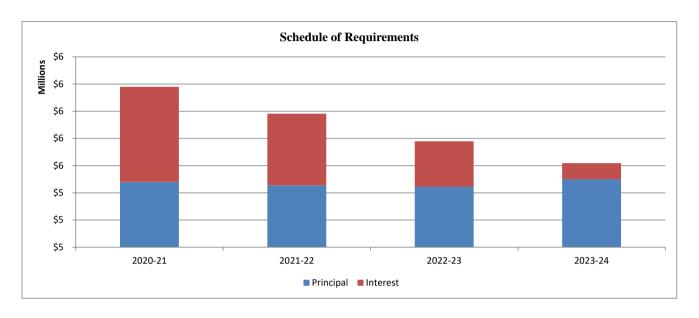
Payment			Debt		
<u>Date</u>	Principal	Interest	Service	FY Total	
03/01/16	\$ -	\$ 300,000.00	\$ 300,000.00	\$ 300,000.00	15-16
09/01/16	1,250,000.00	100,000.00	1,350,000.00		
03/01/17		87,500.00	87,500.00	1,437,500.00	16-17
09/01/17	1,250,000.00	87,500.00	1,337,500.00		
03/01/18		75,000.00	75,000.00	1,412,500.00	17-18
09/01/18	1,250,000.00	75,000.00	1,325,000.00		
03/01/19		62,500.00	62,500.00	1,387,500.00	18-19
09/01/19	1,250,000.00	62,500.00	1,312,500.00		
03/01/20		50,000.00	50,000.00	1,362,500.00	19-20
09/01/20	1,250,000.00	50,000.00	1,300,000.00		
03/01/21		37,500.00	37,500.00	1,337,500.00	20-21
09/01/21	1,250,000.00	37,500.00	1,287,500.00		
03/01/22		25,000.00	25,000.00	1,312,500.00	21-22
09/01/22	1,250,000.00	25,000.00	1,275,000.00		
03/01/23		12,500.00	12,500.00	1,287,500.00	22-23
09/01/23	1,250,000.00	12,500.00	1,262,500.00	1,262,500.00	
TOTALS	\$ 10,000,000.00	\$ 1,100,000.00	\$ 11,100,000.00	11,100,000.00	

OKLAHOMA COUNTY 2008 BONDS GM Plant Acquisition Crutcho & Deer Creek Flood Mitigation County Building Projects

Payment			Debt		
Date	Principal	<u>Interest</u>	Service	FY Total	
02/01/10	\$ -	\$ 3,657,075.00 \$	3,657,075.00	\$ 3,657,075.00	09-1
08/01/10	4,390,000.00	1,219,025.00	5,609,025.00		
02/01/11		1,142,200.00	1,142,200.00	6,751,225.00	10-1
08/01/11	4,390,000.00	1,142,200.00	5,532,200.00		
02/01/12		1,070,862.50	1,070,862.50	6,603,062.50	11-1
08/01/12	4,390,000.00	1,070,862.50	5,460,862.50		
02/01/13		999,525.00	999,525.00	6,460,387.50	12-
08/01/13	4,390,000.00	999,525.00	5,389,525.00		
02/01/14		889,775.00	889,775.00	6,279,300.00	13-
08/01/14	4,390,000.00	889,775.00	5,279,775.00		
02/01/15		818,437.50	818,437.50	6,098,212.50	14-
08/01/15	4,390,000.00	818,437.50	5,208,437.50		
02/01/16		708,687.50	708,687.50	5,917,125.00	15-
08/01/16	4,390,000.00	708,687.50	5,098,687.50		
02/01/17		631,862.50	631,862.50	5,730,550.00	16-
08/01/17	4,390,000.00	417,573.06	4,807,573.06		
02/01/18		484,212.50	484,212.50	5,291,785.56	17-
08/01/18	4,390,000.00	484,212.50	4,874,212.50		
02/01/19		401,900.00	401,900.00	5,276,112.50	18-
08/01/19	4,280,000.00	401,900.00	4,681,900.00		
02/01/20		337,700.00	337,700.00	5,019,600.00	19-
08/01/20	4,230,000.00	337,700.00	4,567,700.00		
02/01/21		274,250.00	274,250.00	4,841,950.00	20-
08/01/21	4,205,000.00	274,250.00	4,479,250.00		
02/01/22		190,150.00	190,150.00	4,669,400.00	21-
08/01/22	4,195,000.00	190,150.00	4,385,150.00		
02/01/23		106,250.00	106,250.00	4,491,400.00	22-
08/01/23	4,250,000.00	106,250.00	4,356,250.00	4,356,250.00	23-
ALS	\$ 60,670,000.00	\$ 20,773,435.56 \$		81,443,435.56	


Bond Schedule - All Bonds Combined

		GO Bond		GOLT Bond					
	2008 - GM Plant			201	14 - BNSF Bor	nds	Total Requirements		
Fiscal Year	Principal	Interest	Total	Principal	Interest	Total	Principal	Interest	Total
2020-21	4,230,000	611,950	4,841,950	1,250,000	87,500	1,337,500	5,480,000	699,450	6,179,450
2021-22	4,205,000	464,400	4,669,400	1,250,000	62,500	1,312,500	5,455,000	526,900	5,981,900
2022-23	4,195,000	296,400	4,491,400	1,250,000	37,500	1,287,500	5,445,000	333,900	5,778,900
2023-24	4,250,000	106,250	4,356,250	1,250,000	12,500	1,262,500	5,500,000	118,750	5,618,750
Total	\$16,880,000	\$ 1,479,000	\$18,359,000	\$ 5,000,000	\$ 200,000	\$ 5,200,000	\$21,880,000	\$ 1,679,000	\$23,559,000



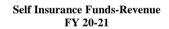
Internal Service

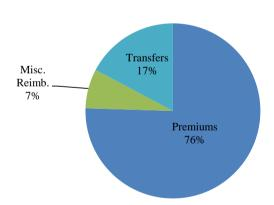




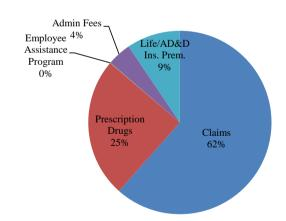
Internal Service Funds Budget Summary FY 2020-21

	Actual 2018-19	Estimated Actual 2019-20		Adopted and Estimated 2020-21	
Revenue	 				
Premiums	\$ 19,104,684	\$ 20,147,427	\$	18,686,493	
Stop Loss Coverage	462,785	121,257		-	
Misc. Reimb.	1,921,896	1,730,923		1,800,934	
Interest Income	6	10		9	
Transfers	5,111,000	3,965,000		4,270,000	
Fund Balance	1,079,533	1,802,240		1,404,436	
Total Revenue	\$ 27,679,904	\$ 27,766,857	\$	26,161,871	
Expenditures					
Claims	\$ 16,180,260	\$ 16,657,528	\$	15,921,895	
Prescription Drugs	6,216,360	6,092,894		6,374,984	
Employee Assistance Program	20,320	19,946		20,028	
Admin Fees	1,054,940	1,121,946		1,092,978	
Life/AD&D Ins. Prem.	2,405,788	2,470,109		2,448,006	
Total Expenditures	\$ 25,877,669	\$ 26,362,423	\$	25,857,891	
Ending Fund Balance	\$ 1,802,235	\$ 1,404,434	\$	303,981	





Self Insurance Funds-Expenditures FY 20-21

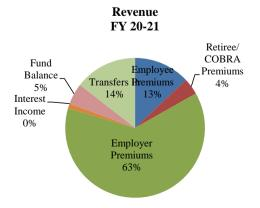


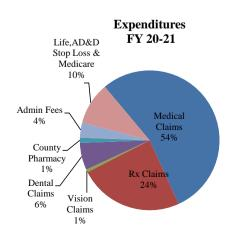
Employee Benefits Fund 4010 FY 2020-21

Oklahoma County provides medical, dental, vision and prescription coverage to all employees and retirees. All claims are paid by Oklahoma County and administration fees are paid to vendors to administer the plans. Employees participating in the plan pay a monthly premium determined by an actuary study and based on coverage type.

Revenue		Actual Revenue 2018-19	Estimated Actual Revenues 2019-20	Adopted and Estimated Budget 2020-21		
Employee Premiums	\$	3,407,433	\$ 3,295,515	\$	3,053,226	
Retiree/COBRA Premiums		997,180	855,335		897,771	
Employer Premiums		14,700,072	15,996,576		14,735,496	
Stop Loss Coverage Reimb		462,785	121,257		-	
Prescription Rebates		1,280,777	1,434,079		1,500,000	
Miscellaneous Reimbursements		600,960	256,917		265,000	
Interest Income		6	5		5	
Total Operating Revenue		21,449,212	 21,959,685		20,451,497	
Operating Transfers In		4,500,000	3,400,000		3,400,000	
Operating Transfers Out		-	-		-	
Budgetary Fund Balance		395,976	1,308,158		1,149,981	
Total Revenues, Transfers and Fund Balance	\$	26,345,188	\$ 26,667,844	\$	25,001,478	

				Estimated		Estimated	
	Actual			Actual	Actual		
F 19		xpenditures	E	xpenditures	Expenditures		
Expenditures	<u>itures</u> <u>2018-19</u>		2019-20			2020-21	
Medical Claims	\$	13,984,799	\$	14,355,868	\$	13,577,678	
Prescription Drug Claims		5,922,524		5,836,523		6,069,984	
Vision Claims		167,315		162,752		165,193	
Dental Claims		1,423,085		1,538,713		1,569,487	
County Pharmacy Reimbursement		293,836		256,371		305,000	
Employee Assistance Program		20,320		19,946		20,028	
Administration Fees/Refunds/Other		819,362		877,583		846,102	
Life/AD&D, Stop Loss & Medicare Premiums		2,405,788		2,470,109		2,448,006	
Total Expenditures	\$	25,037,030	\$	25,517,863	\$	25,001,478	
Ending Fund Balance	\$	1,308,158	\$	1,149,981	\$	0	



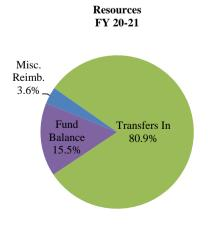


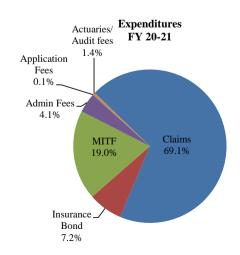
Workers Compensation Fund 4020 FY 2020-21

Workers Compensation Fund T.85 O.S. Ch.1 Section 2b-B.1 Oklahoma County is self insured to cover the risk against liablility for workers compensation.

Revenue		Actual Revenue 2018-19	F	stimated Actual Revenues 2019-20	Adopted and Estimated Budget 2020-21	
Miscellaneous Reimbursements & Excess WC Ins	\$	40,159	\$	39,927	\$	35,934
Interest Income		-		5		4
Total Operating Revenue		40,159		39,932		35,938
Operating Transfers In		500,000		555,000		810,000
Operating Transfers Out		5		-		-
Budgetary Fund Balance		605,020		344,066		154,768
Total Revenues, Transfers and Fund Balance	\$	1,145,184	\$	938,998	\$	1,000,706

Expenditures	Exp	Actual penditures 2018-19	Ex	stimated Actual penditures 2019-20	Estimated Actual Expenditures 2020-21		
Administration Fees	\$	57,600	\$	52,500	\$	57,600	
Insurance Bond		149,426		151,613		151,613	
Multiple Injury Trust Fund (MITF) Assessments		25,052		35,750		33,162	
Application Fee-Workers Comp Court				1,000		1,000	
Actuaries/Audit fees		3,500		3,500		3,500	
Claims		565,540		539,867		552,703	
Total Expenditures	\$	801,118	\$	784,230	\$	799,579	
Ending Fund Balance	\$	344,066	\$	154,768	\$	201,128	





Self Insurance Fund 4030 FY 2020-21

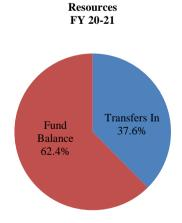
Self Insurance Fund T.51 O.S. Ch.5 Section 169

The County is self insured under the Tort Claims Act against all or any part of any liability it may incur for death, injury or disability of any person or for damage to property, either real or personal.

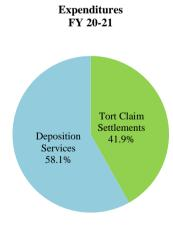
F	Revenue	R	Actual levenues	Adopted and Estimated Budget 2020-21		
\$	-	\$	-	\$	-	
	_					
	-		-		-	
	111,000		10,000		60,000	
	78,537		150,016		99,687	
\$	189,537	\$	160,016	\$	159,687	
		E	stimated			
	Actual		Actual	A	Adopted	
Exp	oenditures	Exp	penditures]	Budget	
2	2018-19		2019-20	2	2020-21	
\$	18,103	\$	52,031	\$	23,789	
	21,418		8,298		33,045	
\$	39,521	\$	60,329	\$	56,834	
	\$ Exp	78,537 \$ 189,537 Actual Expenditures 2018-19 \$ 18,103 21,418	Actual Revenue 2018-19 \$ - \$ 111,000 78,537 \$ 189,537 \$ E Actual Expenditures 2018-19 \$ 18,103 21,418	Revenue 2018-19 Revenues 2019-20 \$ - \$ - - -	Actual Revenue 2018-19 Actual Revenues 2019-20 Example 2019-20 \$ - \$ \$ - \$ \$ - \$ \$ - \$ \$ - \$ \$ - \$ \$ - \$ \$ - \$ \$ \$ - \$ \$ \$ - \$ \$ \$ \$ \$ - \$	

\$

150,016



Ending Fund Balance




\$

102,853

99,687

Departmental Summaries



Larry Stein, Oklahoma County Assessor

Mission:

The Oklahoma County Assessor is a public office created by statute by the Oklahoma Constitution to determine the fair market value of all property in Oklahoma County each year. The officer is elected every four years. The assessor's task each year is to discover all the property, list information about each property and set the market value for all property. The assessor's office is required to physically visit every parcel of property during a four year cycle.



Each year the assessor is required by law to set the market value, process, mail, maintain and manage all of the property records of more than 350,000 parcels, or units, of property in the 720 square miles that make up Oklahoma County.

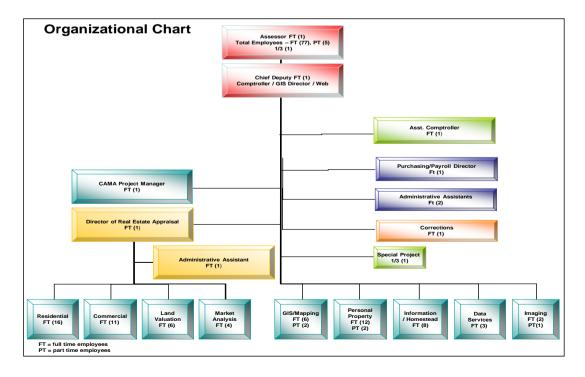
The Oklahoma Tax Commission requires that assessors meet accreditation standards (Title 68 § 2816). Currently 63 of the 78 assessor employees have obtained advanced accreditation. If those standards are not met by the assessor and staff involved in the assessing process, they may not serve in an elected or appointed position. The average length of employment in the assessor's office is 17 years with 67 percent of the employees having more than 10 years experience in the county assessor's office.

The assessor certifies the tax roll to the appropriate taxing authority. The taxes collected based on the assessor information are used to support law enforcement, local public schools, local technology centers and colleges, cities and towns, city/county libraries and county health departments. Out of each ad valorem property tax dollar, Oklahoma County currently receives approximately 9.8¢.

The Oklahoma County Assessor's Office has earned international awards for its website www.oklahomacounty.org/assessor where more than 13.6 million visitors a year can look up the most accurate property records available for free and link to other computer programs and county offices to get information about mortgages or tax obligations and payments. The Environmental Systems Research Institute (ESRI) awarded the Oklahoma County Website one of the best in the world out of more than 440,000 competitors around the world. These records help citizens understand the complicated process of assessing market value and how mill levies from cities, towns and schools impact the property taxes they are obliged to pay.

The nine departments in the Oklahoma County Assessor's office utilize state-of-the-art technology to perform their duties of assessing market-value on all properties and the performance of the office is carefully monitored to ensure statutory compliance with regular and surprise performance audits by the Auditor and Inspector's office and the Oklahoma Tax Commission (OTC). Each year the OTC executes a Performance Audit on every one of Oklahoma's 77 counties. During the past two years Oklahoma County has been one of the few counties earning a perfect score on the Performance Audit. Oklahoma County has worked closely with assessors around Oklahoma and the OTC to make improvements to better analyze the performance of all assessors. The Oklahoma County Staff has been involved in writing legislation and educating lawmakers to pass new laws to help citizens and property owners better understand information about their property and the requirements and duties of assessors. The Oklahoma County Assessor's office currently has approximately 78 full time and part-time employees, 50 employees fewer than the OTC indicates the minimum number of employees required for the workload in a county this size. Based on a cost per employee of approximately \$75,000 for salary and benefits, the Oklahoma County Assessor's office is operating at a savings to the taxpayers of nearly \$4 million a year.

The 2019 assessed value of all property in Oklahoma County is over \$7.92 billion, more than triple the assessed value of \$2.3 billion in 1990 and more than five times the \$1.4 Billion of assessed value in 1980. That value is determined by market forces and growth for demand for real estate in Oklahoma County. Oklahoma County has the most desirable commercial and residential real estate locations and properties in the state of Oklahoma and enjoys one of the fastest growing real estate markets in the southwest.



Leonard Sullivan, Oklahoma County Assessor

Funding Sources and Restrictions:

Visual Inspection O.S. Title 68 § 2820, 2822-2823

Although this is a general fund cost center, the nature of the fund is similar to a special revenue fund used for specific functions and can only be used for the visual inspection of property, not operations of other separate office functions. The County Assessor has a visual inspection plan to inspect all property within the county at least once every four years. The cost is shared by all local school districts and jurisdictions collecting an ad valorem levy. Each jurisdiction's share is proportional to its total levy the prior year. This results in the County funding approximately 9% of the Visual Inspection budget. Amounts billed but not collected from the previous year are taken in consideration as a reduction to the following year's budget appropriations.

Assessor Fee Revolving Fund O.S. Title 68 § 2829.1

Consists of fees collected by the Assessor for furnishing all records available for copying and for furnishing standard maps. Monies deposited to the fund shall be expended by the County Assessor and shall not be transferred to any other account for a purpose other that 1) For maintenance, replacement and upgrade of computer hardware and software associated with County Assessor databases and geographic information systems; and 2) To provide products and services generated from the databases and geographic information system to both public and private parties.

Statistical Information:	Actual Activity		Current Activity		Projections for
		FY 18/19	FY 19/20		FY 20/21
Full-time employees		74	80		80
Part-time employees		3	5		5
Total Numbers of Parcels		348,265	353,806		355,000
Residential/Ag Parcels		278,626	283,720		284,000
Commercial Parcels		21,218	21,686		22,000
Personal Property Accounts		32,109	32,740		33,500
Homestead Exemptions		111,269	107,147		107,500
Additional Homestead		6,027	5,114		5,000
Senior Freeze		20,366	24,646		25,500
100% Disabled Veterans		3,108	4,084		4,200
				A	dopted and
Financial Information:		Actual	Projected]	Estimated
		FY 18/19	FY 19/20		FY 20/21
Sources:					
General Fund	\$	2,894,955	\$ 3,008,635	\$	3,008,635
General Fund - Visual Inspection		4,751,958	5,283,888		5,283,888
Assessor's Revolving Fund		139,466	104,035		57,559
Total Sources:	\$	7,786,379	\$ 8,396,558	\$	8,350,082
Expenditures:					
Salaries		4,464,549	4,695,094		4,795,094
Benefits		2,026,903	2,158,018		2,283,018
Travel		100,815	129,775		154,775
M&O		728,507	1,008,486		1,008,486
Capital		267,270	113,067		107,602
Total Expenditures	\$	7,588,044	\$ 8,104,440	\$	8,348,975
Lapsed Funds		111,456	250,000		-
Restricted Fund Balance:					
Assessor's Revolving Fund		86,878	42,118		1,107
Total Expenditures, Lapse and Fund Balance	\$	7,786,379	\$ 8,396,558	\$	8,350,082

Forrest "Butch" Freeman, Oklahoma County Treasurer

Mission:

Together, employees of the Oklahoma County Treasurer's office will perform the duties prescribed by law and entrusted to us by the citizens of Oklahoma County with the highest level of integrity and accountability. We will accurately collect and remit taxes, administer all county monies and provide friendly and efficient professional service to those we serve.



The County Treasurer is an elected constitutional officer with a four-year term whose primary function is to collect property taxes certified by the County Assessor from the assessment valuations placed on real estate, personal property, and public utilities in the County.

After collection, the Treasurer disburses the monies to the county, cities, towns and schools. The County Treasurer is the official custodian of all funds for the County and Treasurer for schools and career technology institutions that do not have their own treasurer.

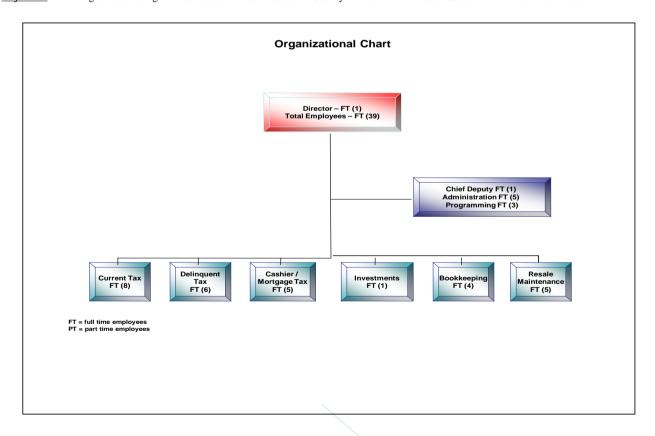
All checks and vouchers for all county departments are registered and maintained through the Treasurer's office. The Treasurer's office is also responsible for the investment of all county funds.

A majority of the tax collections are made by mail through an automated system that allows a faster and more accurate processing of payment and provides a daily balance and audit record. Tax collections are balanced on a daily, monthly, and year-to-date basis, which allows the investment of funds to be made with more accuracy. All special assessments, such as sewer, water, weed, cleaning, paving, and nuisance abatement taxes that are originally assessed by cities and towns in the county are certified to the County Treasurer for collection after they have become delinquent. They are placed as a lien on the real estate property account of the taxpayer.

The Treasurer's office manages County-owned property acquired at the annual sale of real estate for delinquent taxes. The Treasurer may sell these pieces of property, upon approval of the Board of County Commissioners.

Accomplishments: Our office is now accepting Delinquent Tax Payments to be paid with credit cards and e-checks. This is an added convenience for our customers to pay taxes.

Objectives: Working towards being more automated on our Resale and County owned. This will be an added convenience for our customers.



Forrest "Butch" Freeman, Oklahoma County Treasurer

Funding Sources and Restrictions:

Resale Property Fund

O.S. Title 68 § 3137 (a) & (b)

All penalties, interest and forfeitures which may accrue on delinquent ad valorem taxes; the proceeds of sale or management, control and operation of property acquired by the county at resale. The funds are authorized to be expended for the following purposes: 1) purchase of records, printing, supplies and equipment, and the employment of necessary clerical personnel, in connection with delinquent, delinquent real estate tax lists 2) payment of the cost of advertising or publication, or posting 3) reimbursement of the purchaser at resale or at commissioners' sale of any parcel of real estate, against which no tax was due 4) all rebates allowed under statutes upon taxes found to have been illegally or erroneously collected.

Resale Property - Budgeted

O.S. Title 68 § 3137 (d)

Appropriations from the Resale Property Fund for salary and fringe benefit expenditures.

Treasurer Mortgage Fee Fund

O.S. Title 68 § 1904 (b)

A fee of \$5.00 is collected by the Treasurer on each mortgage presented for certification. Monies from this account shall be expended by the County Treasurer in the lawful operation of the Treasurer's office.

Note 1: Per O.S. Title 68 § 3137(e)&(f) on the 15th of June each year the County Treasurer shall file a financial statement of the resale property fund with the County Clerk for the approval of the Board of County Commissioners setting forth the necessary reserves for expenditures. Any balance remaining on hand over and above the necessary reserves shall be apportioned by the County Treasurer 1/3 to the County, 1/3 to cities and towns of such county, and 1/3 to the various school districts of the county.

	Actu	ıal	Current		Projections
Statistical Information:	Activ	vity	Activity		for
	FY 18	8/19	FY 19/20		FY 20/21
Full-time Employees		38		39	41
Current Tax Accounts	3	350,865	356,	465	362,065
Delinquent Statements Mailed		78,232	78,	500	81,350
Redemptions		3		0	1
Mortgages Certified		24,733	25,	800	28,000
Special Assessments Certified		3,115	2,	611	2,700
Checks Registered		40,303	55,	239	58,000
Amount of Deposits	\$ 276,7	57,619	\$ 1,083,106,8	96 \$	1,137,262,241
Investment Income	\$ 1	56,955	\$ 640,0	000 \$	200,000

Financial Information:		Actual FY 18/19	Projected FY 19/20		Actual Projected Estimate			Adopted and Estimated FY 20/21
Sources:								
General Fund	\$	793,044	\$	880,937	\$	880,937		
Resale Property Budgeted		8,444,222		12,152,070		14,860,304		
Mortgage Tax Fee	<u></u>	276,514		297,293		227,304		
Total Sources:	\$	9,513,780	\$	13,330,300	\$	15,968,546		
Expenditures:								
Salaries		1,996,085		2,191,436		2,554,084		
Benefits		951,291		1,109,803		1,110,524		
Travel		16,094		20,435		24,050		
M&O		1,254,239		1,578,966		1,907,471		
Capital	<u></u>	57,467		288,347		535,200		
Total Expenditures	\$	4,275,175.2	\$	5,188,986.4	\$	6,131,329.3		
Lapsed Funds		118,598		36,221		-		
Fund Balance:								
Resale Property Budgeted		4,965,873		8,010,957		9,813,894		
Mortgage Tax Fee		154,134		94,136		23,322		
Total Expenditures, Lapse and Fund Balance	\$	9,513,780	\$	13,330,300	\$	15,968,546		

Rick Warren, Oklahoma County Court Clerk

Mission

To provide efficient, accurate and open records maintenance; and information management and fiscal services to the public, the District Court, and the Bar. As a partner in the efficient administration of justice, our greatest satisfaction is in the services we deliver.



The constitutionally created office of Court Clerk is elected by countywide vote every four years.

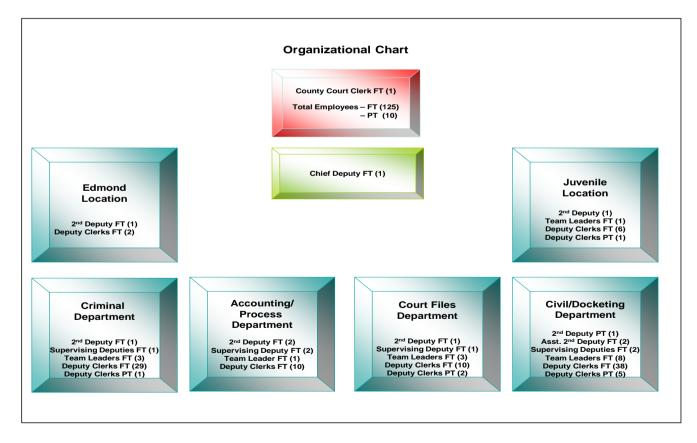
The Court Clerk is one of three members of the Court Fund Governing Board, together with the Presiding Administrative Judge and the Associate District Judge.

The primary responsibilities of the Court Clerk are to record, file and maintain the records of the civil and criminal proceedings before the District Court, and to collect and account for all fines, costs and assessments required by statute. Other responsibilities include: providing staff for 34 state judges and maintaining court schedules, called dockets, summoning, processing, and paying more than 17,000 jurors annually; issuing subpoena and civil process, processing United States passport applications; issuing marriage licenses, private process server licenses and certain other licenses; and providing case data to the Oklahoma Supreme Court.

Filing fees and other costs collected by the Court Clerk are deposited into the Court Fund to pay for all maintenance and operation costs of the District Court. Court equipment, courthouse maintenance, courthouse security, Sheriff's funds, Law Library, the Public Defender's office, the District Attorney's office and court staff are all supported by the Court Fund. Total revenue/receipts exceed \$65 million annually.

The Oklahoma County Court Clerk's office initiated the first computerized jury processing system; the first criminal cost collection department; and the first digital document retention program, all at no expense to the county's General Fund.

Funds collected, audited and accounted for by the Court Clerk's office support more than 30 state, county and municipal agencies, including approximately \$2 million annually to the Oklahoma County Sheriff's office.



Rick Warren, Oklahoma County Court Clerk

Funding Sources and Restrictions:

Court Clerk Revolving Fund Reimbursement - appropriated through General Fund:

Funds transferred from the Court Clerk Revolving Fund (Voucher Account described below) to supplement payroll costs.

Court Clerk Revolving Fund (Voucher Account, not a special revenue fund; not appropriated through General Fund) Expended for the lawful operation of the Court Clerk's office.

Court Fund

Statistical Information:

Total Expenditures, Lapse and Fund Balance

Revenues received at the District Court level, used for local operational expenses. Funds may only be spent as budgeted and approved by the Chief Justice of the Supreme Court. Funds in excess of expenses are submitted to the State Judicial Fund to support the Courts.

Actual

Activity

7,890,334

Actual

Activity

8,600,627

Projections

for

8,600,628

Court funds are not considered part of the County's financial reporting structure. Nonetheless, these funds are reflected in the attached documents and clearly marked to provide a full picture of the total cost to operate the Oklahoma County

	110011103		110011103		-0-
	CY 2018		CY 2019		CY 2020
Full-Time Employees	 123		125		125
Small Claim Cases Filed	25,760		24,784		25,188
Traffic Cases Filed	16,027		16,283		21,935
Civil Cases Filed	32,182		32,901		32,516
Felony Cases Filed	5,866		5,111		7,162
Misdemeanors Filed	4,590		3,971		4,088
					dopted and
Financial Information:	Actual Pro		Projected	1 Estimated	
	 FY 18/19		FY 19/20		FY 20/21
Sources:					
General Fund	\$ 7,890,334	\$	8,600,627	\$	8,600,628
Expenditures:					
Salaries	5,105,384		5,645,987		5,704,936
Benefits	2,398,864		2,698,384		2,667,773
Travel	6,780		7,720		10,000
M&O	165,809		167,684		167,919
Capital	708		-		50,000
Total Expenditures	\$ 7,677,546	\$	8,519,776	\$	8,600,628
Lapsed Funds	212,788		80,851		
		_		_	

David B. Hooten, Oklahoma County Clerk

Mission:

The mission of the Oklahoma County Clerk's office is simple: put the citizens first. We accomplish this by: Being respectful to customers; using our resources wisely; following our Constitutional and Statutory obligations; promoting cooperation with other areas of government; achieving efficiencies in the services we provide; being professional; and leveraging the latest technological advances. These core values enable the County Clerk's office to continuously improve and provide a better experience to the taxpayers of Oklahoma County.



The County Clerk's office is created by the State Constitution. It is an elective public office where every four years the voters elect the County Clerk during a county-wide election. The County Clerk is the principal record keeper for the county and all of the duties are prescribed by the state legislature. Those duties include:

Registrar of Deeds: All documents related to Oklahoma County property (real estate) interests, such as deeds, mortgages, liens and mineral interests, from 1890 to the present are filed and permanently kept by the County Clerk.

<u>Uniform Commercial Code (UCC)</u>: The Oklahoma County Clerk's office is the Central Filing Office for all financing statements within the State of Oklahoma. Anyone who claims a security interest in a transaction involving real or personal property can file a UCC.

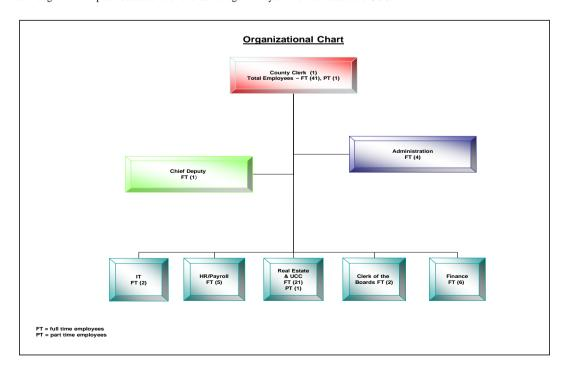
Secretary to the Boards: By law the County Clerk serves as the secretary to numerous county boards, including the Board of County Commissioners, Excise/Equalization, Tax Roll Correction, Budget Evaluation Team, Retirement, Public Improvements & Infrastructure Committee, Policy and Governance Committee, Handbook Committee and the Jail Trust Committee. As such, the County Clerk is the official custodian of all county board records.

<u>Finance and Administration</u>: The County Clerk handles the county's accounts payable, payroll, inventory and budget. The Clerk is the encumbering officer for the county. Administration within the County Clerk's office would include office-wide information technology and human resources.

Spotlight on the Arts has since inception, beginning with its pilot, reached a total of 300 area students, in 9 different events, these students from 5 different inner city high schools, 1 inner city middle school and 1 inner city elementary school, with return visits from 2 of these high schools so far. Youth and Government since inception, beginning with their pilots, reached a total of 750 students in 19 different events, these students coming from 11 different area schools, including 9 different inner city high schools, 1 inner city elementary school and 1 suburban high school. The Oklahoma City Public School district is the largest public school district in Oklahoma, and consists of 9 different high schools, 100% of which have now been reached by Mr. Hooten's innovative youth civic engagement programming.

Accomplishments: Implemented agenda and minutes management software to compile official meeting content into a highly searchable repository. Implemented a countywide timekeeping system to accurately account for time worked and to address a multi year audit finding. Developed an alert system to notify registrants when a document, such as a lien, is filed with their name. This comes at no charge to the registrant.

Objectives: Complete the electronic voting portion of the meeting management system to automatically generated meeting minutes. Refresh aged server and desktop infrastructure with latest version technologies. Revamp disaster recovery initiatives while reducing overall costs. Tighten up business continuity plans for instant failover and the ability to be fully operating within 24 hours. Complete the process to send all vendor payments through EFT. Replace outdated land records management system for real estate and UCC.



David B. Hooten, Oklahoma County Clerk

Funding Sources and Restrictions:

Lien Fee Fund O.S. Title 19 § 245 and § 265

The fee of \$8.00 plus postage for preparing and mailing the notice of mechanic and materialmen's liens is deposited into this account. A fee of \$1.00 per page is collected for furnishing photographic copies. A fee of \$.25 per page for up to 3,500 images, and up to \$.15 per page for requested images over 3,500. The County Clerk may use funds from this account for the lawful operation of the office.

UCC Fund O.S. Title 12A § 1-9-525.1

Fees collected for filing, indexing, recording and copying documents collected pursuant to Section 1-9-525. Monies in this account shall be expended in the following amounts for the following purposes: 1) of the fees collected pursuant to paragraphs 1 and 2 of subsection (1) of Section 1-9-525, \$5 shall be paid monthly to the general fund as a liquidated fee for capital and other expenses associated with operation of the filing office; and 2) all other fees or parts of fees and any interest accruing to this account shall be expended by the county clerk for the lawful operation of the filing office.

Records Preservation O.S. Title 28 § 32

A \$10 fee collected for each instrument recorded with the Registrar of Deeds. Monies accruing to the fund are to be expended by the clerk and not transferred to any other fund. For the purpose of preserving, maintaining, and archiving recorded instruments including, but not limited to, records management, records preservation, automation, modernization, and related lawful expenditures. Revenue collections started in fiscal year 01/02 and are being used to preserve over one-hundred years of county records maintained by the County Clerk's Office.

Statistical Information:	Actual Activity FY 18/19	Current Activity FY 19/20	Projections for FY 20/21
Full-time employees	40	42	42
Part-time employees	3	1	1
Real Estate Documents Filed and Indexed	178,733	154,457	180,000
UCC Documents Filed and indexed	130,812	106,252	130,000
Percentage of UCC Documents Filed Electronically	70%	73%	75%
Percentage of Real Estate Documents Filed Electronically	70%	70%	75%
County Clerk Fees Deposited to General Fund	\$ 5,011,928	\$ 5,178,338	\$ 4,919,420.86
Accounts payable checks processed annually	41,070	42,545	43,000
Number of Agendas/Minutes	356	368	371

Financial Information:	Actual FY 18/19	Projected FY 19/20	Adopted and Estimated FY 20/21
Sources:			
General Fund	\$ 2,683,029	\$ 2,491,229	\$ 2,491,229
Lien Fee Fund	245,762	535,335	396,352
UCC Fund	1,093,412	1,159,067	1,014,547
Records Preservation Fund	1,606,553	2,313,900	2,129,960
Total Sources:	\$ 5,628,756	\$ 6,499,531	\$ 6,032,089
Expenditures:			
Salaries	2,356,402	2,601,053	2,599,773
Benefits	971,836	1,094,243	1,072,245
Travel	19,536	28,541	45,290
M&O	513,611	627,090	625,826
Capital	67,133	720,115	65,328
Total Expenditures	\$ 3,928,518	\$ 5,071,043	\$ 4,408,463
Lapsed Funds	45,918	6,212	-
Fund Balance:			
Lien Fee	205,532	99,529	162,672
UCC	451,884	378,083	479,703
Records Preservation	996,905	944,664	981,251
Total Expenditures, Lapse and Fund Balances	\$ 5,628,756	\$ 6,499,531	\$ 6,032,089

P.D. Taylor, Oklahoma County Sheriff

Mission

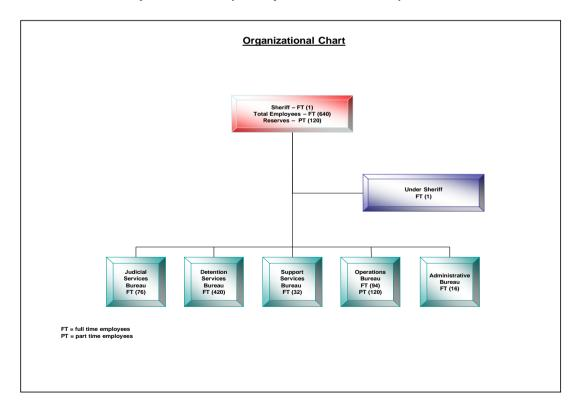
To provide professional and quality law enforcement, custodial, and court related services to all persons within Oklahoma County and to effectively perform all duties mandated to us by the Constitution and the laws of the United States of America and of the State of Oklahoma in a professional, ethical, and cost efficient manner.



The office of the County Sheriff is a public office created by the State Constitution with the principal officer being elected every four years. As the chief law officer for the county, the Sheriff is responsible for preserving the peace and protecting life and property in the county. The office achieves its mission through:

Effective utilization of human and organizational resources for improved cooperation, teamwork, and leadership skills building; creative motivation of individual employees to increase productivity and continuing development of personal and professional skills; positive involvement in community activities for enhanced interpersonal communications; active participation of all employees in organizational development and processing for improved internal communications; responsive interaction with all criminal justice agencies for increased exchange of information and growth of statewide networks; innovative application of available technology for crime prevention, detention, reporting, apprehension, and incarceration of criminals and objective analysis of planned activities for achieving targeted objectives assuring proper expenditures of limited funding resources.

We strive to mirror the diverse population within our county to whom we provide law enforcement services by providing an open and equal opportunity in personnel recruiting and selection. We strive for kind, understanding, and courageous professional services in delivery of community-oriented law enforcement. We work as partners with our citizens, sharing our plans and strategies, and providing ongoing honesty and candor in communications. We recognize the badge of the Oklahoma County Sheriff's Office as a symbol of public trust and expect exemplary behavior from our employees both in the performance of their duties and in their personal lives. We monitor adherence to rules and standards to insure the highest level of law enforcement services and respect of the community. We require individual accountability.



P.D. Taylor, Oklahoma County Sheriff

Funding Sources and Restrictions:

Sheriff Service Fee Fund O.S. 19 §514, 514.1 and 514.3

Funds from Civil and Criminal process and miscellaneous fees to include finger printing. Monies from the account shall be expended by the Sheriff in the lawful operation of his office.

Sheriff Special Revenue Fund O.S. 19 180.43

Established to account for the collection and expenditures of prisoner boarding fees, for the operation of the jail commissary, housing of federal prisoners, drug enforcement, travel activities and training activities of the Sheriff's department, and monies received from state and federal granting agencies.

Statistical Information:

	Actual	Projected	Projected
	Activity	Activity	Activity
	CY 2019	CY 2020	CY 2021
Full-time Employees	718	660	655
Reserves	175	133	133
Civil Process Received	14,101	14,313	14,352
Civil Process Served	12,843	13,036	13,073
Warrants/Records Warrants Received	58,274	59,148	59,722
Warrants/Records Warrants Cleared	47,371	48,082	48,544
Document Scanning	1,198,895	1,216,878	1,225,275
Dispatch Total Calls for Service All Agencies	80,090	81,291	82,307
Patrol Calls for Service	42,352	42,987	43,331
Patrol Mental Health Calls	999	1,014	1,027
Patrol Miles Patrolled	861,641	784,093	786,053
Inmates Booked	50,534	50,913	51,168
Inmates Released	50,650	51,030	51,204
Inmate Meals Served	2,890,529	2,912,208	2,923,857
Bibles Distributed to Inmates	5,229	5,268	5,285
Chaplain Counseling Inmates	13,414	13,515	13,601
Inmate Medical Services	65,034	65,522	65,817
Jail Visitors Inmate Visitation	22,977	23,149	23,216
Triad Presentations/Community Service Events	285	316	319
Reserve Hours Worked	39,886	40,284	40,687

Financial Information:	Actual Projected 18/19 19/20		Projected		Projected E		dopted and Estimated 20/21
Sources:							
		Budget		Sources	Βι	ıdget	
General Fund Detention	\$	37,486,517	\$	30,218,508	\$	30,218,508	
General Fund Law Enforcement				10,149,214		10,149,214	
Sheriff Service Fee Fund		5,537,011		5,498,955		6,489,053	
Sheriff Special Revenue Fund		7,706,910		6,674,450		6,017,140	
Sheriff Grant Fund		1,031,293		887,914		589,465	
Total Sources:	\$	51,761,731	\$	53,429,041	\$	53,463,380	
Expenditures:							
Salaries		21,164,900		20,987,483		22,294,919	
Benefits		10,208,422		10,639,564		12,337,107	
Travel		23,179		38,645		33,850	
M&O		13,224,398		13,965,899		14,444,526	
Capital		1,988,495		1,442,037		579,940	
Total Expenditures	\$	46,609,394	\$	47,073,628	\$	49,690,342	
Lapsed Funds		1,027,167		1,905,774		-	
Special Revenue Fund Balances:							
Sheriff Service Fee Fund		719,083		1,563,126		1,039,237	
Sheriff Special Revenue Fund		2,716,481		2,482,870		2,433,721	
Sheriff Grant Fund		689,605		403,642		300,081	
Total Expenditures, Lapse and Fund Balance	\$	51,761,731	\$	53,429,041	\$	53,463,380	
SR Total Fund Balances		4,125,169		4,449,639		3,773,038	

Carrie Blumert, Oklahoma County Commissioner - District 1

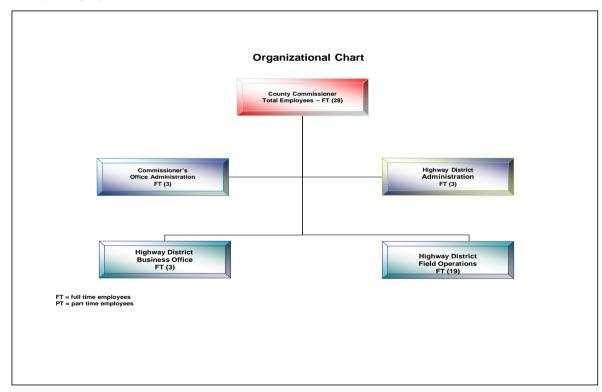
Mission: To improve Oklahoma County District One services and infrastructure for the benefit of our citizens.



Oklahoma County Highway District 1 exists to perform certain public works functions associated with the 238.43 miles of public roads within District 1 boundaries as defined after the 2000 Census. The mileage in District 1 represents 40% of the total road miles in Oklahoma County's total inventory of 595.98 road miles.

Road crews routinely perform road rehabilitation and reconstruction as well as drainage improvements, right of way maintenance and de-icing activities. Attention is primarily focused on maintenance of County section-line roads within the unincorporated areas of the county. Additionally, crews perform road maintenance and certain improvements within incorporated boundaries of cities with populations of less than 5,000. In addition to having more road miles than any other Highway District, more incorporated cities with population under 5,000 fall within the boundaries of District One. These include; Arcadia, Forest Park, Jones, Lake Aluma, Luther, Nicoma Park and Spencer.

District One operates within a balanced budget and is committed to limiting expenses associated with human capital at less than 50% of the total operataing costs. Efficiency and cost effectiveness are the focus for Commissioner Johnson's administration. She is proud that this budget represents the fifth consective year that pledge to District One constituents has been achieved.



Carrie Blumert, Oklahoma County Commissioner - District 1

Funding Sources and Restrictions:

Highway Cash Fund O.S. Title 68 \S 500.7, 500.6, 704 (A), 1004 and Title 47 \S 1104 E.1, F.1, G.1

Accounts for state, local and miscellaneous revenues and expenditures for the purpose of constructing and maintaining County roads and bridges. Derived from percentages of state motor fuel and motor vehicle taxes that are apportioned on formulas using population, road mileage and land area, with funds from gross production taxes to counties with oil and gas and mineral production.

Statistical Information:	A	Actual Activity FY 18/19		Activity		Activity		ent vity 9/20	Proje fo FY 2	_
Full-time employees		34		29		32				
Part-time employees		-		1		-				
Number of road miles constructed		8		3		5				
Number of road miles reconstructed		8		9		10				
Number of road miles preserved/maintained		10		15		15				
Number of bridge reconstruction/replacement		4		2		2				
Number of special project constructions		12		4		6				
Number of road miles right of way maintained (mowed)		1,800		1,600		1,620				
Number of road miles mowed reimbursed		-		-		0				
Number of road miles mowed OKC		721		542		600				
Number of parks and non-roads maintained		35		24		24				
Number of miles of roads and parks boom axed		225		175		175				
Number of miles boom axed reimbursed		-		-		-				
Number of miles boom axed OKC		80		73		80				
Number of linear feet culvert pipe installed		1,700		990		1,200				
Number of tons repair material applied (patching)		1,500		2,300		2,400				
Number of incidents responded w/FEMA declaration		3		-		2				
Amount of FEMA reimbursements	\$	5,933.19	\$	-	\$	-				

Financial Information:		Actual Projected Estin			dopted and Estimated FY 20/21	
Sources:						
General Fund	\$	495,283	\$	568,613	\$	568,613
Highway Cash		8,932,107		9,626,990		9,460,062
Total Sources:	\$	9,427,390	\$	10,195,603	\$	10,028,675
Expenditures:						
Salaries		1,670,633		1,656,107		2,030,699
Benefits		835,932		859,735		966,998
Travel		5,864		11,624		16,300
M&O		2,150,743		1,918,846		1,807,924
Capital		777,002		947,478		407,000
Total Expenditures	\$	5,440,174	\$	5,393,790	\$	5,228,921
Lapsed Funds		22,428		5,549		_
Restricted Fund Balance:						
Highway Cash Fund		3,964,788		4,796,264		4,799,753
Total Expenditures, Lapse and Fund Balance	\$	9,427,390	\$	10,195,603	\$	10,028,675

Brian Maughan, Oklahoma County Commissioner - District 2

Mission:

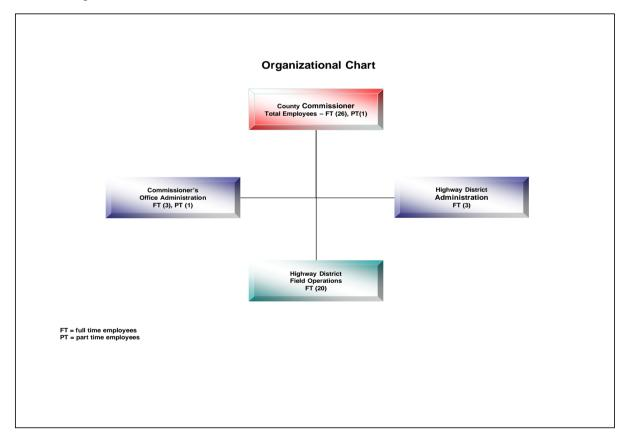
To improve Oklahoma County Highway District 2 through effective and conservative government, expanding economic development opportunities and delivering needed county services for its constituents.



Oklahoma County Highway District 2 is responsible for 177.51 miles of roads and 58 bridges. District 2's road crews maintain and rehabilitate roads and bridges within the unincorporated areas of the county. In addition, our crews perform right-of-way maintenance, road clearing activities and drainage improvement. District 2 road crews also work in conjunction with the cities and municipalities within the district on construction and maintenance of roads.

Oklahoma County is also called upon to provide debris removal following natural disasters, including flooding, fires, ice storms and tornados.

District 2 operates within a balanced budget and is committed to fiscal responsibility. Efficiency and cost effectiveness are the goals of Commissioner Maughan.



Brian Maughan, Oklahoma County Commissioner - District 2

Funding Sources and Restrictions:

Highway Cash Fund O.S. Title 68 § 500.7, 500.6, 704 (A), 1004 and Title 47 § 1104 E.1, F.1, G.1

Accounts for state, local and miscellaneous revenues and expenditures for the purpose of constructing and maintaining County roads and bridges. Derived from percentages of state motor fuel and motor vehicle taxes that are apportioned on formulas using population, road mileage and land area, with funds from gross production taxes to counties with oil and gas and mineral production.

Statistical Information:	Actual Activity FY 18/19	Current Activity FY 19/20	Projections for FY 20/21
Full-time employees	27	26	30
Part-time employees	3		1
Number of road miles constructed	4.75	-	4
Number of road miles rehabilitated	1.25		3
Number of bridge reconstruction/replacement	2		2
Number of special construction projects	4		3
Number of ROW mile maintained (trash, debris & mowing)	1,000	134	500
Number of miles of roads and parks boom axed	20	14	25
Number of LF of culvert pipe installed	1,530	1,420	1,600
Number of tons of road patching material applied	12	75	50
Financial Information:	Actual FY 18/19	Projected FY 19/20	Adopted and Estimated FY 20/21
Sources:			
General Fund	\$ 368,994	\$ 394,936	\$ 394,936
Highway Cash	10,423,608	11,834,739	10,197,861
Total Sources:	\$ 10,792,602	\$ 12,229,675	\$ 10,592,797
Expenditures:			
Salaries	1,171,831	1,425,778	1,857,433
Benefits	525,718	696,902	1,034,927
Travel	50	-	2,500
M&O	1,547,248	3,148,567	2,989,900
Capital	212,823	485,247	969,000
Total Expenditures	\$ 3,457,670	\$ 5,756,494	\$ 6,853,760
Lapsed Funds	96,244	76,777	-
Restricted Fund Balance:			
Highway Cash Fund	7,238,687	6,396,404	3,739,037
Total Exp., Lapsed and Fund Balance	\$ 10,792,602	\$ 12,229,675	\$ 10,592,797

Kevin Calvey, Oklahoma County Commissioner - District 3

Mission:

District 3 seeks to provide our constituents with quality, safe, paved roads and bridges, deliver needed county services, ensure the effective and efficient management of county operations, and share timely and accurate information with constituents, municipalities, and others regarding county projects and activities.

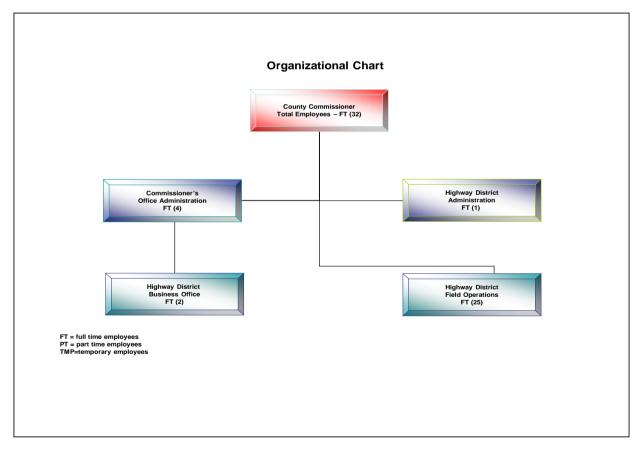


Oklahoma County Highway District 3 exists to construct and maintain the 180.6 miles of public roads within District 3's boundaries. The mileage in District 3 represents 30.2% of the road miles in Oklahoma County's total inventory of 597.51 road miles.

Road crews routinely perform road rehabilitation and reconstruction as well as drainage improvements, right of way maintenance and road-clearing activities. Attention is primarily focused on the maintenance of County section-line roads within the unincorporated areas of the county.

The County may also donate labor and equipment toward improvements on school grounds, which has resulted in a high number of requests for the construction of playgrounds, walking trails and parking lots on public school property within the District.

County road crews are also called upon to provide clean-up after natural disasters such as ice storms, tornados, and flooding within the District. Under the direction of County Commissioner Kevin Calvey and District Superintendent Ron Cardwell, the District 3 Highway Office operates within a balanced budget while limiting expenses associated with human capital at less than 35% of the total operating budget.



Kevin Calvey, Oklahoma County Commissioner - District 3

Funding Sources and Restrictions:

Highway Cash Fund O.S. Title 68 § 500.7, 500.6, 704 (A), 1004 and Title 47 § 1104 E.1, F.1, G.1

Accounts for state, local and miscellaneous revenues and expenditures for the purpose of constructing and maintaining County roads and bridges. Derived from percentages of state motor fuel and motor vehicle taxes that are apportioned on formulas using population, road mileage and land area, with funds from gross production taxes to counties with oil and gas and mineral production.

Statistical Information:	Actual	Current	Projections		
	Activity FY 18/19	Activity FY 19/20	for FY 20/21		
Full-time employees	32	31	32		
Part-time employees	1	1	0		
Number of road miles reconstructed	3	5	5		
Number of road miles resurfaced	1	3	2		
Number of bridge reconstruction/replacement	2	0	1		
Number of special project constructions	2	7	2		
Number of road miles right of way maintained (mowed)	560	560	560		
Number of linear feet culvert pipe installed	2,128	926	500		
Number of tons repair material applied (patching)	701	1,106	1,000		

Financial Information:			Projected FY 19/20		Adopted and Estimated FY 20/21		
Sources:							
General Fund	\$ 341,758	\$	418,140	\$	418,140		
Highway Cash	7,431,004		7,703,514		6,728,628		
Total Sources:	\$ 7,772,762	\$	8,121,654	\$	7,146,768		
Expenditures:							
Salaries	1,719,791		1,757,158		1,768,237		
Benefits	836,210		897,303		876,323		
Travel	2,917		4,832		5,950		
M&O	2,527,289		2,760,600		2,689,215		
Capital	376,843		797,738		355,500		
Total Expenditures	\$ 5,463,050	\$	6,217,631	\$	5,695,224		
Lapsed Funds	4,097		558		-		
Restricted Fund Balance:							
Highway Cash Fund	2,305,615		1,903,465		1,451,544		
Total Expenditures, Lapse and Fund Balance	\$ 7,772,762	\$	8,121,654	\$	7,146,768		

General Government

As the name indicates, General Government is a cost center established to fund expenditures that pertain to the operation of the government as a whole. This includes but is not limited to utilities of the Annex, Courthouse and Investor's Capital Building, property insurance, lease-purchase debt, county memberships and legal services. It is simply a cost center, not a department or a program. Requisitioning ability is under the control of the Board of County Commissioners.

Financial Information:	Actual FY 18/19				I	lopted and Estimated FY 20/21
Sources:						
General Fund	\$	8,100,060	\$	7,655,071	\$	7,655,071
Expenditures:						
Salaries		600		1,200		1,200
Benefits		4,438	4,438 4,692			4,692
Travel		-		-		-
M&O		5,780,012		7,105,023		7,647,751
Capital		1,428		1,428		1,428
Total Expenditures	\$	5,786,478	\$	7,112,343	\$	7,655,071
Lapsed Funds		2,313,582		542,728		
Total Expenditures, Lapse and Fund Balance	\$	8,100,060	\$	7,655,071	\$	7,655,071

Oklahoma County Commissioners

Mission: To provide effective and efficient administrative services for Oklahoma County.

The Board of County Commissioners is the administrative body for the county, exercising duty and authority to issue orders and authorizations, to supervise the financial affairs of the county, to furnish suitable and adequate space, to inspect and approve county programs and facilities, to review and approve all bids and all claims against the county, and other responsibilities authorized by law.

Oklahoma County Commissioners

Statistical Information:

	A	Actual Activity 'Y 18/19	A	Current Activity TY 19/20		for Y 20/21
Full-time Employees		3		3		3
Financial Information:		Actual Projecte FY 18/19 FY 19/2			Adopted and Estimated FY 20/21	
Sources:						
General Fund	\$	441,527	\$	447,279	\$	447,529
Expenditures:						
Salaries		316,189		315,788		315,788
Benefits		100,359		105,331		105,581
Travel		21,600		24,000		24,000
M&O		2,203		2,160		2,160
Capital		-		-		-
Total Expenditures	\$	440,351	\$	447,279	\$	447,529
Lapsed Funds		1,176		-		
Total Expenditures, Lapse and Fund Balance	\$	441,527	\$	447,279	\$	447,529

County Audit

The Oklahoma State Auditor and Inspector is responsible for auditing county financial records, prescribing a system of bookkeeping, and advising county officers on procedural and technical matters relating to accounting and budget. Various statutes speak to these responsibilities as outlined below:

O.S. Title 74 \S 214 Uniform system of bookkeeping - Alternate accounting systems - Instructions to state and county officers - Detailed examinations - Reports:

The State Auditor and Inspector (SAI) shall prescribe a uniform system of bookkeeping for the use of all county officials to afford a suitable check upon their mutual acts and ensure a thorough inspection, and to ensure the safety of the state and county funds. He shall have full authority to prescribe a system of bookkeeping for all county officers which shall be in accordance with generally accepted accounting principles, as applied to governmental units, and when necessary instruct or cause to be instructed the state and county officers in the proper mode of keeping the accounts. Provided however, when a conflict with Oklahoma Statutes arises concerning accounting systems for those counties utilizing electronic data processing, the county may request in writing that the SAI approve an alternate accounting procedures. He shall make a thorough examination of the books, accounts and vouchers of such officers, ascertaining in detail the various items of receipts and expenditures.

O.S. Title 74 § 212.1 Advising county officers of procedural and technical accounting and budget procedures - Duty of county officers

The SAI, or his designee, shall advise county officers on procedural and technical matters relating to accounting and budget procedures. It shall be the duty of the county officers with notice of such advice to follow the instructions or advice of the SAI until relieved of such duty by a court of competent jurisdiction or until the Supreme Court shall hold otherwise.

O.S. Title 74 § 212 D. Duties and Powers - County Treasurer -

The SAI shall examine without notice all books and accounts of each county treasurer of the state twice each year.

O.S. 74 § 212 I. Duties and Powers - County Officers by Request -

Upon request of the county commissioners of any county or the Governor, the SAI shall examine the books and accounts of all or any of the officers or custodians of the various funds of the county; and payment for such examination shall be made by the county so examined.

Funding Sources and Restrictions:

O.S. Title 19 § 177.2 Use of ad valorem levy for county audit - lapse and cancellation of unexpended balance

The net proceeds of the one tenth mill annual ad valorem levy upon the net total assessed valuation in any county for any year authorized and mandatorily required to be appropriated and dedicated to county audit by section or paragraph 331 of Title 62 shall henceforth be restricted to and used only for audit survey and reporting receipt, disbursement and management of county affairs financed by county ad valorem taxation accruing to the general fund of such county, whether such audit be in the performance of duties charged to the SAI and instigated at his own inititative and directive, or on request of the Board of County Commissioenrs of such county or order of the Governor as provided by section or paragraph 212 of Title 74.

Financial Information:	Actual FY 18/19		Projected FY 19/20		Adopted and Estimated FY 20/21	
Sources:						
General Fund	\$	718,920	\$	726,992	\$	726,992
Expenditures:						
Salaries		-		-		-
Benefits		-		-		-
Travel		-		-		-
M&O		541,689		537,196		720,392
Capital		1,590		1,590		6,600
Total Expenditures	\$	543,279	\$	538,786	\$	726,992
Lapsed Funds		175,641		188,206		-
Total Expenditures, Lapse and Fund Balance	\$	718,920	\$	726,992	\$	726,992

^{*}Includes carry-over of prior year lapsed county audit appropriations.

District Attorney

O.S. Title 19 § 213.36 Board of County Commissioners to provide certain facilities and services

It shall be the duty of the Board of County Commissioners of each county in each district attorney's district to provide sufficient office space in the county courthouse, and the costs of utility services for power, lighting, heat, cooling, appropriate janitorial service, and costs of maintenance, upkeep, and repair of such space, for the personnel and programs of the office of the district attorney; a sufficient law library and subscriptions to legal publications necessary for the performance of the duties of the district attorney, the same to remain an asset and property of the county; Sufficient funds for the costs and necessary expenses of investigation, prosecution or defense of any action, whether contemplated or actual, wherein the county officers, county appointees, or employees, while acting in their official capacity may be party plaintiffs, defendants or interveners.

Counties with a population of 300,000 or more shall furnish sufficient equipment and personnel for equipment operation for such computer services and microfilming as the district attorney deems necessary.

Funding Sources and Restrictions:

District Attorney State This general fund cost center is fully reimbursed by the State.

District Attorney County This cost center is used to keep separate the general fund appropriations allotted to

fulfill the County's responsibility to provide for office supplies and equipment.

Financial Information:	Actual FY 18/19		Projected FY 19/20		E	opted and stimated TY 20/21
Sources:						
District Attorney State	\$	150,000	\$	150,000	\$	150,000
District Attorney County		72,398		72,398		72,398
Total Sources:	\$	222,398	\$	222,398	\$	222,398
Expenditures:						
Salaries		-		-		-
Benefits		-		-		-
Travel		203		306		1,000
M&O		171,739		176,643		179,913
Capital		35,180		40,183		41,485
Total Expenditures	\$	207,122	\$	217,132	\$	222,398
Lapsed Funds		15,276		5,266		-
Total Expenditures, Lapse and Fund Balance	\$	222,398	\$	222,398	\$	222,398

Public Defender

O.S. Title 19 § 138.1a Office created - Office space and equipment - Tort Liability

In each county with a population of over 300,000, there is hereby created the office of public defender, and such office shall be charged upon the order of any judge of a court of record of such county, with the protection of the rights of any defendant to a criminal action. The Board of County Commissioners of such county shall provide for necessary office supplies and equipment and arrange for sufficient office space in the county building, used by the courts of record of such county, to permit the efficient and effective operation of the office of public defender. For purposes of liability under the Government Tort Claims Act, any public defender or his employee shall be deemed a state employee.

Funding Sources and Restrictions:

General fund appropriations are allotted to fulfill the County's responsibility to provide for office supplies and equipment. Other expenditures necessary to operate the office of the Public Defender are paid by the Court Fund. See Court Clerk Section for more information on the Court Fund.

Financial Information:		Actual Y 18/19	rojected Y 19/20	Es	opted and stimated Y 20/21
Sources:					
General Fund	\$	59,720	\$ 59,720	\$	59,720
Total Sources:	<u></u>				
Expenditures:					
Salaries		-	-		-
Benefits		-	-		-
Travel		4,500	5,000		5,000
M&O		43,158	43,720		43,720
Capital		5,706	11,000		11,000
Total Expenditures	\$	53,364	\$ 59,720	\$	59,720
Lapsed Funds		6,356	-		-
Total Expenditures, Lapse and Fund Balance	\$	59,720	\$ 59,720	\$	59,720

Oklahoma County Free Fair

The Oklahoma County Free Fair Association is responsible for the organization and operation of the Oklahoma County Free Fair held in August, the Livestock Show held in September and the Spring Livestock Show which is held each year in either February or March. The Oklahoma County Free Fair Association consist of board of directors which are composed of nine (9) members, who shall be written ballot elected for a term of three (3) years. Three members shall be elected annually, one from each county commissioner's district of the county, at a public meeting or convention of the qualified electors of each commissioner's district in the county. There are no county employees dedicated to the Free Fair program.

The Oklahoma County Free Fair and the Oklahoma County Spring Livestock show are financed by general fund appropriations. No admission charge is made and no entry fee is required for participants.

Funds are used to pay premium awards, judges, superintendents, ribbons, plaques, and supplies required to operate the Free Fair and Livestock Shows.

Funding Sources and Restrictions: This program is fully funded by general fund appropriations.

Financial Information:		Actual FY 17/18		Actual FY 17/18		Projected FY 18/19		Projected		Projected		Projected		•		•		•		Adopted and Estimated FY 19/20	
General Fund Appropriations	\$	62,245	\$	62,245	\$	62,245															
Expenditures:																					
Salaries		5,510		7,950		7,950															
Benefits		422		608		608															
Travel		-		-		-															
M&O		56,122		53,572		53,687															
Capital		-		-		-															
Total Expenditures	\$	62,054	\$	62,130	\$	62,245															
Lapsed Funds		191		115																	
Total Expenditures, Lapse and Fund Balance	\$	62,245	\$	62,245	\$	62,245															

Oklahoma County Purchasing Department

Mission: Our mission is to enhance Oklahoma County procurement, promote fair and open competition and maintain

the trust of the public by providing quality service, expertise, and leadership for both our internal and

external customers.

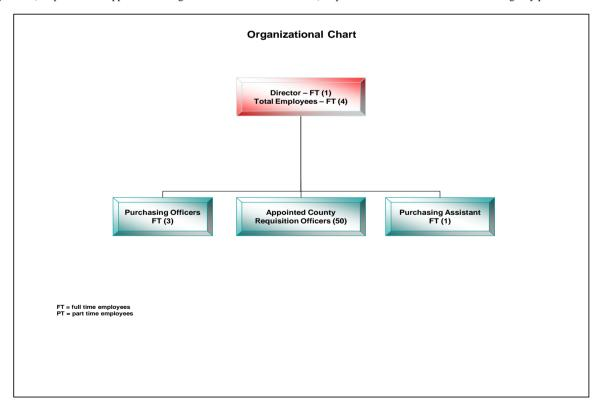
All county purchasing is centralized in the Purchasing Department and has statutory authority under Title 19 § 1500 - County Purchasing Act to develop, implement and promote policies and procedures that allow the procurement of materials, equipment and services through contracts that are flexible, value based and are in the best interests of the state and its political subdivisions. The Purchasing Department provides services to all countywide departments by researching vendors, finding the most efficient products, placing orders and making all purchases that are paid for with county funds. The department strives to ensure that all purchases made by the county are the best buy for the taxpayer's dollar. A well-organized purchasing system ensures that good business practices are followed when goods and services are purchased, leased or lease/purchased, or obtained by any other method that is in the best interest of the county.

Beginning January 1, 1983, each county purchasing agent may acquire electronic data processing equipment by purchase, lease or transfer, and may provide for the operation, maintenance, repair and utilization of such electronic data processing equipment as shall be necessary to conduct the county's business, or may enter into a contract for computer services with a capable data processing company, to provide systems designs and analysis for all county officials upon approval of the board of County Commissioners.

The county purchasing agent shall determine the most effective manner of handling the county's data processing needs, either by outright purchase or lease of equipment or entering into a conract for computer services, and shall offer data processing advisory service to all county elected officials.

County purchasing practices are regulated by the County Purchasing Act as defined in the Oklahoma Statutes, Title 19, Chapter 33, "County Purchasing Procedures." The legislature has revised these statutes each year since the original laws were written to keep them current and beneficial.

2020-21 Objectives: 1) Continue to support the Munis ERP system as it relates to County Purchasing. 2) Hold periodic training and retraining for Requisitioners and Receivers in the Munis ERP system. 3) Rebuild our vendor data base in the Oklahoma BidNetDirect system. 4) Explore better opportunities to grow our network of vendors. 5) Implement Federal Procurement and Emergency procedures.



Oklahoma County Purchasing Department

Funding Sources and Restrictions: This department is fully funded with general fund appropriations.

Statistical Information:

	Actual Activity FY 18/19	Current Activity FY 19/20	Projections for FY 20/21
Full-time employees	4	5	5
Purchase orders issued	6,380	7,172	7,000
Countywide bids issued	41	38	40
Individual bids issued	6	7	10
Vendors registered	2,656	3,500	N/A
Construction projects bid	10	15	10
Fuel quotes	20	20	30
Other quotes	48	35	50
cial Information:	Actual	Projected	Adopted and Estimated

Financial Information:		Actual FY 18/19		J		•		opted and stimated Y 20/21
Sources:								
General Fund		345,055	\$	435,937	\$	435,937		
Total Sources:								
Expenditures:								
Salaries		192,610		254,558		254,558		
Benefits		104,890		147,170		159,769		
Travel		36		1,450		1,450		
M&O		10,322		14,660		14,660		
Capital		1,501		5,500		5,500		
Total Expenditures	\$	309,360	\$	423,338	\$	435,937		
Lapsed Funds		35,695		12,599		-		
Total Expenditures, Lapse and Fund Balance	\$	345,055	\$	435,937	\$	435,937		

Oklahoma County Election Board

 $\textbf{Mission:} \quad \textit{To maintain voter registration records and supervise federal, state, and county municipal and school}$

election district elections in Oklahoma County.

The Election Board is a statutory agency with an administrative officer appointed by the State Election Board. The main administrative duties include:

Administration and Finance: Supervise and oversee all office functions and duties related to conducting elections and voter registrations.

Voter Registration: Receive, process and maintain voter registration and voter activity records.

Absentee Voting: Conduct mail-in, in -person and nursing home absentee voting activities.

Ballots: Proof, process, distribute, secure and maintain regular and absentee ballots for statutory retention cycles.

Election Set-up: Program elections and produce ballot style combinations and precinct allocation information for each jurisdiction; tally and verify election returns.

Mapping and Street Guide: Produce jurisdictional maps and add street guide segments to precincts.

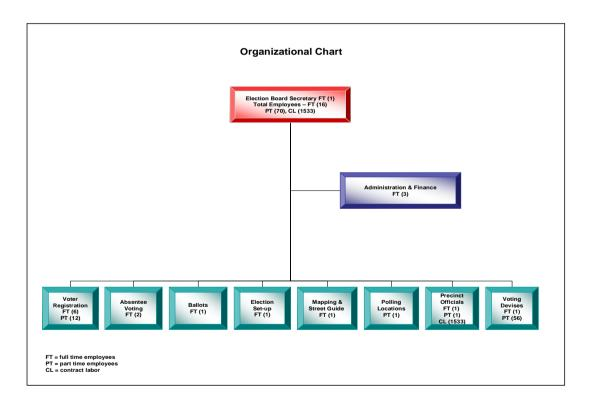
Polling Locations: Locate, survey and designate sites for elections and maintain precinct accessibility records.

Precinct Officials: Recruit, train and assign precinct officials and prepare precinct supplies for each election.

Voting Devices: Maintain, test and deliver voting devices and other election hardware and monitor election day usage.

Accomplishments: In 2019-20, the Election Board successfully met statutory obligations related to voter registration and election administration.

Objectives for 2020-21: Continue to meet statutory obligations related to voter registration and election administration and increase public data access availability.



Oklahoma County Election Board

Funding Sources and Restrictions:

General Fund:

The funding source for salaries and operations is the County General Fund. The County does receive reimbursement of the Election Board Secretary's salary and benefits from the State Election Board (O.S. Title 26 § 2-118). Additionally, the election board is reimbursed for overtime and other expenses in connection with elections for a school, municipality or other entity.

These reimbursements are deposited to the general fund and supplemental appropriations are made to the election board.

State Election Board:

The Election Board receives support from the State Election Board in the way of equipment, maintenance, supplies and technical support. This support is estimated to be around \$500,000 a year in value, although it is not in the form of funding.

Statistical Information:

	Actual	Current	Projections
	Activity FY 18/19	Activity FY 19/20	for FY 20/21
Full-time employees	16	16	16
Part-time employees	70	70	70
Ballots distributed and retained	145,372	1,410,730	851,318
Registered voters	397,971	414,159	420,000
Voter registrations processed	83,982	69,915	80,000
Voter registration cards mailed	85,531	155,297	200,000
Voter history credit given	359,270	182,130	410,000
Street guide adjustments	2,700	1,800	2,500
Absentee ballot applications processed	51,571	21,180	101,500
Voting devices tested	1,847	2,311	1,710

Financial Information:	Actual FY 18/19		Projected FY 19/20		lopted and Estimated FY 20/21
Sources:					
General Fund	\$ 1,575,862	\$	1,617,353	\$	1,690,169
Expenditures:					
Salaries	983,181		992,387		1,005,093
Benefits	330,624		367,995		373,195
Travel	7,532		31,381		38,106
M&O	226,078		160,301		260,200
Capital	5,377		12,447		13,575
Total Expenditures	\$ 1,552,792	\$	1,564,511	\$	1,690,169
Lapsed Funds	 23,070		52,842		
Total Expenditures, Lapse and Fund Balance	\$ 1,575,862	\$	1,617,353	\$	1,690,169

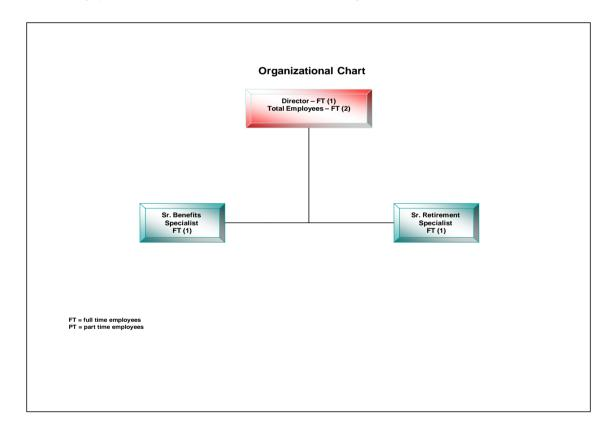
Oklahoma County Benefits and Retirement Department

Mission

Our mission is to provide excellent service to active employees, retirees and their families as it relates to their benefits and retirement. We strive to be pro-active in the administration of all benefit plans, producing high quality low cost options that help remove barriers from care. As a national trend setter in self-insured public health plans, we have created multiple programs to counteract adverse population health. In the always increasing realm of health care costs, we constantly strive to produce savings for members and the County without cutting benefit offerings or sacrificing quality. The ultimate goal is to make quality care afforadable and easily attainable - improving members health and the long term reduction of of health care cost increases over time.

Benefits and Retirement is a department of the Board of County Commissioners. The office provides the following services:

This office was established by the Board of County Commissioners (BOCC) to provide the administration of all active employee and retiree benefit programs. We handle the day to day administration of the Oklahoma County health benefit plan, prescription plan, dental plan, vision plan, wellness initiatives, annual health risk assessment testing, COBRA administration, retiree benefits, retirement process, maintain all benefit deductions, retiree billing and premium collections, retirement plan administration, new employee benefit orientations, annual enrollment meetings, reporting to various boards, health plan reporting, acturial reporting, voluntary benefit offerings, benefit contracting, negotiations and renewals. On a daily basis, our staff communicates with employees, retirees, their families, benefit vendors and other medical partners in the community.



Oklahoma County Benefits and Retirement Department

Funding Sources and Restrictions: This department is fully funded by general fund appropriations.

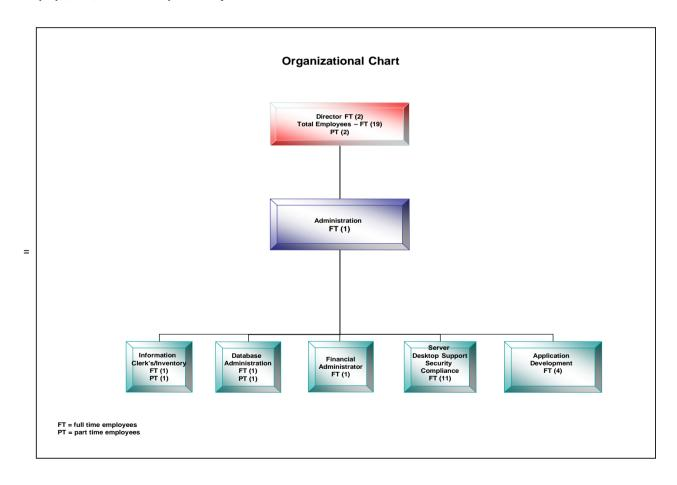
Statistical Information:	Ac	Actual Activity for FY 18/19		Current Activity for FY 19/20		ections For 20/21		
Full-time employees	<u> </u>	3		3		3		
Employees & Retirees on Benefit Plan		1,582		1,599		1,620		
Benefit Options/Vendors Managed		24		25		25		
Financial Information:		Actual FY 18/19				Projected FY 19/20	Esti	ted and mated 20/21
Sources:	<u> </u>							
General Fund	\$	348,778	\$	355,328	\$	355,328		
Expenditures:								
Salaries		217,369		223,478		223,611		
Benefits		106,000		109,858		111,560		
Travel		876		3,000		6,000		
M&O		8,283		11,900		11,900		
Capital		3,032		2,257		2,257		
Total Expenditures	\$	335,561	\$	350,493	\$	355,328		
Lapsed Funds		13,217		4,835				
Total Expenditures, Lapse and Fund Balance	\$	348,778	\$	355,328	\$	355,328		

Oklahoma County Information Technologies (IT)

Mission: To provide critical information systems and services of the highest quality at an affordable cost and to assure availability of accurate, reliable, and timely information necessary for the support and operation of the county.

The IT Department can be divided into two main functional areas, application development and operations. We currently employ ten staff members in operations who are responsible for maintaining the county infrastructure, end user support, server and desktop maintenance, backup and disaster recovery processes, data security, and 3rd party application support. Applications and development are responsible for the creation and coding of 50 custom applications, 90 databases, and the county website both internal and external. The county infrastructure spans

We also currently maintain and support over 10 physical servers, 110 virtual servers, 1,800 desktop computers, 75 virtual desktop computers, 25 laptop computers, 1,900 email accounts, 2,300 user accounts, 1,345 network shares, and around 370TB (370,000 GB) of data spread across several storage devices. In addition we support 14 PRI's (336 digital phone lines), 58 analog lines, 700 voice mailboxes, and 1,200 phone sets. On the application development side, we currently employ two application administrators, one web developer, part time DBA, and a compliance officer. Our DBA supports 161 databases spanning Oracle and SQL backends, our two application administrators support/maintain/provide training and reporting for 53 custom applications, our web developer and our EJS administrator supports the EJS application that is used by Sheriff's Office, DA, Public Defenders, Community Sentencing and Court Services. She also supports 186 custom reports and data interfaces from EJS to the OSBI Livescan, OSBI Automated Data Reporting System, Victim Information and Notification Everyday (VINE), Oklahoma City Police Department, DA Council, and Administrative Office of the Courts.



Oklahoma County Information Technologies (IT)

Funding Sources and Restrictions: This department is fully funded by general fund appropriations.

Statistical Information:	Actual Activity FY 18/19	Current Activity FY 19/20	Projections for FY 20/21
Full-time employees	19	21	21
Part-time employees	2	2	2

Financial Information:	Actual FY 18/19				Projected FY 19/20		•		•		•		I	dopted and Estimated FY 20/21
Sources:														
General Fund	\$	3,728,063	\$	4,226,993	\$	4,226,993								
MIS Special Revenue Fund		25,446		21,314		24,878								
Total Sources:	\$	3,753,509	\$	4,248,307	\$	4,251,871								
Expenditures:														
Salaries		1,206,110		1,292,718		1,295,011								
Benefits		530,247		581,076		584,033								
Travel		4,967		7,628		11,500								
M&O		1,636,105		1,993,771		1,997,038								
Capital		161,513		333,404		339,411								
Total Expenditures	\$	3,538,942	\$	4,208,597	\$	4,226,993								
Lapsed Funds		197,213		18,396		-								
SR Fund Balance:														
MIS Special Revenue Funds		17,354		21,314		24,878								
Total Expenditures, Lapse and Fund Balance	\$	3,753,509	\$	4,248,307	\$	4,251,871								

Oklahoma County Facilities Management

Mission:

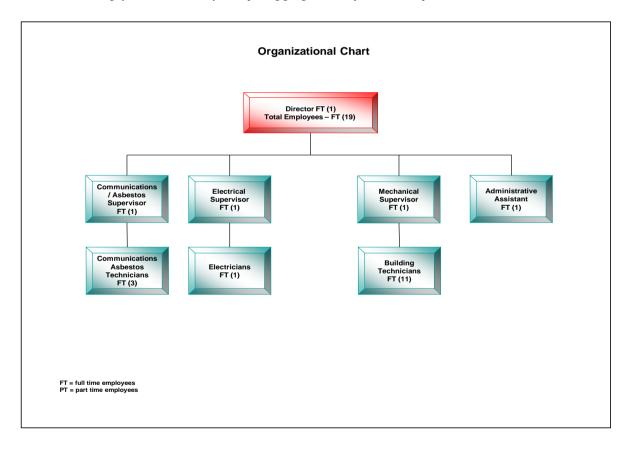
To provide the employees of Oklahoma County, the elected officials, the public and the Board of County Commissioners a safe, clean and functional operating environment within all County and PBA owned buildings so that they may conduct the businesses of a governmental entity for the people of Oklahoma County. The department will strive to increase the efficiencies of facilities operations, capital improvement projects and the income/expense functions for the County and the Pubic Building Authority.

The Facilities Management Department is a department of the Board of County Commissioners.

<u>Facilities Management Operations</u>: This area is critical to the success of the department because this is where all the County and PBA buildings are made functionally operable for County employees to be able to work without any disruptions to their respective functions. The heating and air conditioning, indoor air quality, public safety, plumbing, lighting, etc. all must be properly maintained so that the employees of Oklahoma County can operate the government of the County.

<u>Facilities Management Administration</u>: Administration will function within all departments of Property Management. They will act as a liaison between facilities management and the various offices of Oklahoma County as well as handling some of the accounting functions of the PBA and act as a support for the Director with capital improvement projects.

<u>Capital Improvements</u>: This area is involved heavily with other departments within the County such as Civil Engineering, Purchasing, Security (Sheriff), etc. Capital Improvements are critical to the County as a whole because these projects are what allow the County to continue to operate. New roofs, air-conditioning systems, mechanical systems, parking garages, etc. are just a few examples.



Oklahoma County Facilities Management

Funding Sources and Restrictions:

Prior to July 1, 2005, this department was fully funded by general fund appropriations. In an effort to better account for expenses of the Public Buildings Authority (PBA) properties, the PBA Board of Trustees amended the management agreement with the County effective July 1, 2005, which required the revenues and expenses of the properties to be accounted for in an Enterprise Fund. Prior to this, the expenses were paid out of multiple general fund cost centers.

Statistical Information:	Actual Activity FY 18/19	Current Activity FY 19/20	Projections for FY 20/21
Full-time Employees	16	16	22
Full-time Employees - PBA	4	7	7
Part-time Employees		1	1
• •			Adopted and
Financial Information:	Actual	Projected	Estimated
	FY 18/19	FY 19/20	FY 20/21
Sources:			
General Fund-Maintenance-280	\$ 1,578,754	\$ 1,690,845	\$ 1,690,845
General Fund Custodial-285	266,709	270,209	270,209
Total Sources:	\$ 1,845,463	\$ 1,961,054	\$ 1,961,054
Expenditures:			
Salaries	779,372	890,416	890,416
Benefits	347,450	437,401	437,401
Travel	-	3,000	3,000
M&O	532,187	566,469	566,469
Capital	102,084	63,768	63,768
Total Expenditures	\$ 1,761,093	\$ 1,961,054	\$ 1,961,054
Lapsed Funds	84,371		=
Total Expenditures, Lapse and Fund Balances	\$ 1,845,463	\$ 1,961,054	\$ 1,961,054

Oklahoma County Planning Department

Mission:

To provide a strategy that will allow Oklahoma County to grow and prosper while preserving and enhancing existing infrastructure and promote positive future development within the unincorporated areas of Oklahoma County.

Our mission is to become the best planning organization in the State through dedication, organization, technology, and communication. The Planning Department is responsible for planning, subdivision, zoning, and floodplain services in Oklahoma County.

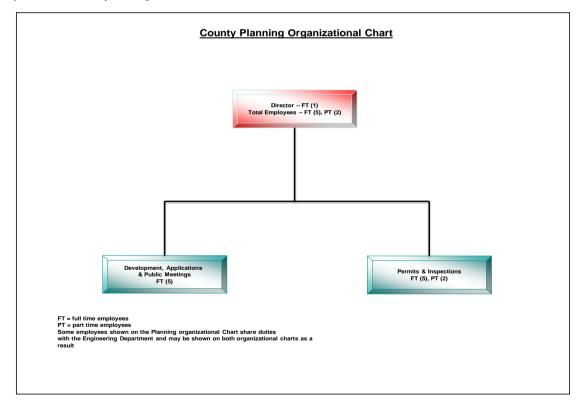
The department provides professional planning support to the County Commissioners, Planning Commission and the general public for the development and implementation of O.S. Title 19 § 868.1, County policies and other land use plans. It also manages and administers the county's subdivision regulations, floodplain regulations, and a variety of zoning district regulations; reviews and reports to decision making bodies on subdivision proposals and zoning applications, including special use permits, PUD's and amendments to the zoning and subdivision regulations and, provides information to the public about regulations, procedures and land use patterns.

<u>Planning Operations:</u> Standardize Subdivision Development to ensure that all subdivision designs and roadways meet County Standards. Ensure that all public meetings preparations, reviews, documents, publications and staff reports are completed accurately and in a timely manner for the Planning Commission, Board of Adjustment, and Floodplain Management meetings as well as the board of County Commissioners meeting.

Assure that all applications for Building Permits for residential and commercial structures within the unincorporated areas of Oklahoma County are thoroughly reviewed for content and compliance with applicable regulations and codes in a timely manner. Ensure that all phases of construction meet applicable adopted codes through an aggressive inspection program that is enforced by licensed and trained inspectors.

Accomplishments: Improved Web Page to allow citizen access to Zoning Maps and Subdivision Regulations.

Objectives: Continue implementing "Master Plan" recommendations.



Oklahoma County Planning Department

Funding Sources and Restrictions:

Planning Commission Fee Fund:

Fees collected for permits and hearings before the Planning Commission, Floodplain Management Board and Board of Adjustment O.S. Title 19 § 868.4. The funds shall be expended by the planning commission for salaries of the staff, for mailing cost to potentially affected members of the public concerning notice of petitions for amendment to zoning regulations, for books, records, supplies, fixtures and other necessary expenses incurred in the operation of the Planning Commission.

Statistical Information:

	Actual Activity		
	FY 18/19	FY 19/20	FY 20/21
Full-time employees	5	5	5
Part-time employees	2	2	2
Building Permits	352	236	339
Lot Splits	16	16	16
Code Inspections	2,408	1,783	2,487
Trade Registrations	423	406	411
Board of Adjustments	9	8	7
Development Stages	24	13	17

Financial Information:	Actual FY 18/19		Projected FY 19/20		Adopted an Estimated FY 20/21	
Sources:						
General Fund	\$	-	\$	187,140	\$	187,140
Planning Comm Fee Fund		615,460		468,523		284,908
Total Sources:	\$	615,460	\$	655,663	\$	472,048
Expenditures:						
Salary		300,692		311,245		146,504
Benefits		121,608		133,758		40,735
Travel		24,287		30,321		49,300
M&O		27,277		26,078		39,260
Capital		6,821		1,221		1,000
Total Expenditures	\$	480,686	\$	502,622	\$	276,799
Lapsed Funds		-		3,621		-
Restricted Fund Balance:						
Planning Comm Fee Fund		134,775		149,419		195,249
Total Expenditures, Lapse and Fund Balance	\$	615,460	\$	655,663	\$	472,048

Oklahoma County Court Services Unit

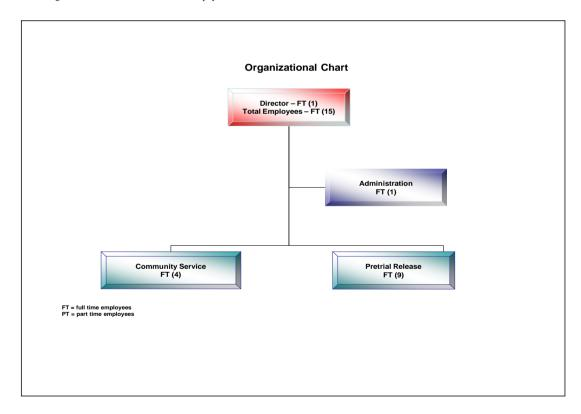
Mission: Unit personnel are responsible for gathering information about an accused person to assist in making a determination to pre-trial release the individual from custody.

Oklahoma County Court Services comprises the Pretrial Release unit, and Community Services unit. O.S. Title 22 § 1105.1 established the Pretrial Release Act, while O.S. Title 22 Chapter 16 § 991a-4.1 established the Community Service Sentencing Program. Unit personnel are responsible for gathering and reviewing neutral and validated information about an accused person to assist the courts in making an effective determination on an individuals pretrial release.

Pretrial Release was organized to alleviate jail overcrowding. Furthermore, the Pretrial Release Program is an alternative program with the mission of protecting the public's safety and interest, while providing alternative resources for the Courts, the District Attorney's Office, the City, the County and the public at large. To meet our goals, our program has to assure the key components of safety and security. We offer an alternative to incarceration for those defendants unable to post a bond or secure their own release from custody due to a lack for resources. As a condition of release, the defendant will agree to be supervised and accept treatment recommendations. An important by-product of the program is the cost savings to the taxpayers of Oklahoma County. The program enables a client to be released and to prepare for trial as one who has means. In 2018, Court Services case managers completed 13,848 investigations on defendants in jail. The number of defendants released was 2,016. Based on a minimal stay of 60 days in the County Jail at a cost of \$47.99 a day, the savings to the jail was \$5,804,870.40 in 2018.

The purpose of the Community Service program is to place at the appropriate non-profit Agencies persons who have been sentenced by the Courts to complete a set amount of Community Service hours in lieu of jail time. Agencies supervise and verify the hours worked by each client. Community Service personnel then report to the Court's, District Attorney and Probation Officer when the client completes or fails to complete his/her Community Service. In 2018, Community Service opened 2,243 new client cases.

One additional positive factor to consider is the number of Community Service hours worked by those who are released. From January to December 2018 there were in excess of 52,452 hours worked by these clients at various non-profit and government agencies. Based on the minimum wage of \$7.25 those hours saved the taxpayers an additional amount of \$380,277.



Oklahoma County Court Services Unit

Funding Sources and Restrictions:

Community Service Fee Fund:

Fees paid by persons sentenced to perform community service by the court O.S. Title 22 Chapter 16 § 991 a-4.1 The funds are used for maintenance and operation of the Community Services program.

Statistical Information:	Actual Activity FY 18/19			Current Activity FY 19/20		Activity		Projections for FY 20/21
Full-time employees		14		15		15		
OR Bond - Clients Investigated		10,683		7,458		12,000		
OR Bond - Clients Released		1,016		597		1,200		
Conditional Bond - Clients Investigated		1,782		1,312		1,800		
Conditional Bond - Clients Released		831		569		850		
Community Service - New Files Opened		1,829		1,038		1,800		
Financial Information:		Actual	1	Projected		Adopted and Estimated		
		FY 18/19		FY 19/20		FY 20/21		
Sources:								
General Fund	\$	845,197	\$	974,098	\$	974,098		
1260 Court Services		228,399		225,605		179,438		
Total Sources:	\$	1,073,596	\$	1,199,703	\$	1,153,536		
Expenditures:								
Salaries		537,901		593,498		593,158		
Benefits		304,353		333,728		379,500		
Travel		-		112		-		
M&O		70,744		107,175		167,740		
Capital		5,716		7,732		10,972		
Total Expenditures	\$	918,715	\$	1,042,244	\$	1,151,370		
Lapsed Funds		1,503		45,432		-		
Restricted Fund Balance:								
1260 Court Services		153,379		112,027		2,167		
Total Expenditures, Lapse and Fund Balance	\$	1,073,596	\$	1,199,703	\$	1,153,536		

Oklahoma County Community Sentencing

Mission: To enhance public safety by supervising offenders sentenced to court-ordered probation, while

 $providing\ access\ to\ treatment\ and\ services,\ and\ using\ evidence\ based\ practices,\ to\ increase\ pro-social$

behavior and reduce criminogenic needs.

The Office of Community Sentencing continues through our private provider TEEM (The Educational and Employment Ministry), to overssee a combined caseload of over 650 offenders on a daily basis. As an alternative to incarceration, Oklahoma County judges utilize this sentencing mechanism as a method to provide supervision for compliance of individualized probation plans. Case managers supervise offenders and coordinate all individualized treatment plans, as well as provide access to other beneficial programs and services. For non-compliance, including ongoing illegal use of substances, failure to report, failure to attend classes and lack of payment for required fees, offenders pose a greater risk to the public's safety, and may be sanctioned by the court in a number of ways, including jail time or sentencing to the Oklahoma Department of Corrections.

Offender profiles continue to evolve. National current thinking emphasizes special management strategies for supervising violent offenders, those suffering from chronic mental illness (CMI), female offenders, and other groups. To that end, Community Sentencing has expanded its approach in providing programs with the development of a Cognitive Education program and revising Substance Abuse Treatment. The Female Opportunity Group (FOG) appears to be an on-going success. A similar group for men is being considered. In 2013, an Employment Specialist was hired to assist eligible offenders with pre-employment and referral services. All these objectives require robust staff training.

Oklahoma County Community Sentencing Planning Council has vigorously supported the program's new goals, and its ongoing partnership with the Oklahoma Department of Corrections symbolizes one team, with one mission.

Oklahoma County Community Sentencing

Funding Sources and Restrictions:

Community Sentencing Fund:

Funded by legislative appropriations through the Department of Corrections O.S. Title 22 \S 988.16.

Statistical Information:	Actual Activity FY 18/19		Current Activity FY 19/20			rojections for Y 20/21	
Full-time employees		-		-		-	
Part-time employees		-		-		-	
Financial Information: Sources:	Actual FY 18/19			· · · · · · · · · · · · · · · · · · ·		Adopted and Estimated FY 20/21	
Community Sentencing Fund	\$	283,720	\$	264,448	\$	264,448	
Expenditures:							
Salaries		-		-		-	
Benefits		-		-		-	
Travel		-		-			
M&O		19,783		-		264,448	
Capital		-		-		 _	
Total Expenditures	\$	19,783	\$	-	\$	264,448	
Lapsed Funds		-		-		-	
Fund Balance:							
Special Revenue 1270		264,448		264,448			
Total Expenditures, Lapse and Fund Balances	\$	284,230	\$	264,448	\$	264,448	

Oklahoma County Excise and Equalization Board

The County Excise Board and County Equalization Board are comprised of three members, appointed in the following manner:

One member appointed by the Oklahoma Tax Commission, one member appointed by the Board of County Commissioners, and one member appointed by the District Judge(s). The tenure of the members must be coterminous with that of the first and third County Commissioners' districts. Not more than one member can live in one County Commissioner's district.

Equalization Board: The County Board of Equalization's primary duty is equalization. Each year this board goes into session to equalize that year's assessment roll to ensure the following items: that all non-agricultural real property is appraised at its fair cash value according to its use; that all agricultural real property is valued at its use value, and; that all personal property is listed at its fair cash value. Use value is the appraisal of property in its actual use. The role of the County Board of Equalization is to maintain equity in the county's property tax structure.

Excise Board: The County Excise Board shall examine the county budgets and has the responsibility to require adequate and accurate reporting of revenues and expenditures for all budget and supplemental purposes as well as require adequate provisions for the performance of mandatory, constitutional and statutory governmental functions within the available revenues. If the budget is within the income and revenues lawfully available, the excise board shall approve the budget and compute the levy required. (See O.S. Title 19 § 1414 for more information)

Funding Sources and Restrictions: These boards are fully funded by general fund appropriations.

Statistical Information:

	Actual Activity FY 18/19	Activity Activity		
Board Members	3	3	3	
Petitions filed	142	122	200	
Petition Values Adjusted	33	25	40	
Equalization Board Meeting Days	50	25	35	
Excise Board Meeting Days	14	13	13	
Resolutions Received/Approved	10	9	10	
Temporary Cash Transfers Approved	2	3	4	
Temporary Appropriations Set	30	29	30	
Municipality Budgets Set/Received	58	62	60	
Municipality Other Documents Acted On	17	18	18	

Financial Information:	Actual Projected FY 18/19 FY 19/20				Es	opted and stimated Y 20/21
Sources:	<u></u>	44.707	ф	10.576	Φ.	10.576
General Fund	\$	44,707	\$	42,576	\$	42,576
Expenditures:						
Salaries		13,575		16,800		29,025
Benefits		1,039		1,285		2,221
Travel		2,945		3,485		6,550
M&O		658		1,500		2,780
Capital		-		· -		2,000
Total Expenditures	\$	18,217	\$	23,070	\$	42,576
Lapsed Funds		26,490		19,506		-
Total Expenditures, Lapse and Fund Balance	\$	44,707	\$	42,576	\$	42,576

Oklahoma County Juvenile Bureau

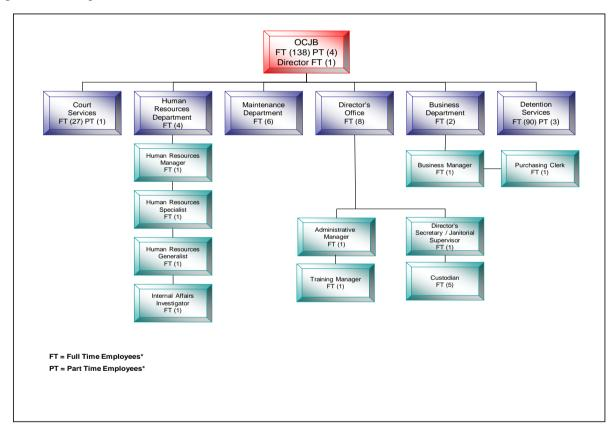
Mission: The Oklahoma County Juvenile Bureau exists to enhance public safety by reducing juvenile delinquency.

The Oklahoma County Juvenile Bureau (OCJB) directly facilitates the efforts of the court by providing support and follow-through services required by law. OCJB is responsible for receiving, evaluating, and determining appropriate action pertaining to persons under the age of eighteen (18) year found within Oklahoma County and alleged to be delinquent or in need of supervision. Additionally, OCJB carries out orders of the Juvenile Division of the District Court and serves all processes regarding juvenile matters. The primary services are:

Intake Services - receives all complaints regarding juveniles from law enforcement agencies, determines jurisdictional questions and necessary appropriate action in reference to possible detention, in addition to the filing and preparation of juvenile charges.

Detention Services - 80 bed facility with the capability of housing all types of juvenile offenders. The average stay is sixteen (16) days, but some juveniles stay longer.

Probation Services - provides probationary counseling and supervision as directed by the Juvenile Division of the District Court for juveniles adjudicated as delinquent and in need of supervision. OCJB also operates a Volunteer Services Program and Student Intern Program for graduate and undergraduate students from around the state and from out of state.



Oklahoma County Juvenile Bureau

Funding Sources and Restrictions:

Juvenile Probation Fee Fund O.S. 10A. § 2-2-503

If the child is placed on probation, the court may impose a probation fee of no more than \$25 per month, if the court finds that the child or parent or legal guardian of the child has ability to pay the fee. Fees collected shall be used to purchase needed services for Bureau clients such as sanctions, sex offenders' services, counseling, and psychological counseling.

Juvenile Work Restitution Fund O.S. 10A. § 2-2-503

The court can order the child to pay the fine which would have been imposed had such a child been convicted of such crime as an adult. Any such fine collected shall be used to allow children otherwise unable to pay restitution to work in community service projects in the private or public sector to earn money to compensate their victims.

Juvenile Grant Fund

Established to account for collections and expenditures of grants received from federal and state agencies.

Statistical Information:	Actual Activity for FY 18/19	Current Activity FY 19/20	Projections for FY 20/21
Full-time Employees	136	138	139
Part-time Employees	4	4	4
Deferred Filing Caseload	170	214	264
Juveniles Referred to Intake	515	784	1000
Dispositions by Probation	652	508	368
Re-referrals to Probation	16	19	16
Probation Closed Successfully	168	127	117
Admissions to Detention	601	536	466
Average Daily Population	59	45	35

Financial Information:	 Actual FY 18/19	Projected FY 19/20	Requested/ Projected FY 20/21
Sources:			
General Fund Detention	\$ 7,417,092	\$ 5,300,019	\$ 5,300,019
General Fund Bureau	-	2,301,653	2,301,653
Juvenile Probation Fee	141,356	125,198	94,187
Juvenile Work Restitution	88,874	88,974	88,564
Juvenile Grant Fund	473,367	503,218	488,996
Total Sources:	\$ 8,120,689	\$ 8,319,063	\$ 8,273,418

				A	dopted and
	Actu	al	Projected]	Estimated
Expenditures:	FY 18/	19	FY 19/20		FY 20/21
Salaries	4,458	,894	4,580,961		4,735,404
Benefits	2,172	,197	2,326,265	;	2,203,427
Travel	17	,910	13,989)	26,000
M&O	684	,091	875,484		933,446
Capital	50	,673	102,095		100,095
Total Expenditures	\$ 7,383	,764 \$	\$ 7,898,794	. \$	7,998,372
Lapsed Funds	347	,547	43,733	i	-
Fund Balance:					
Juvenile Probation Fee	113	,296	83,475		1,487
Juvenile Work Restitution	88	,874	88,474		87,564
Juvenile Grant Fund	187	,208	204,586	·	185,996
Total Expenditures, Lapse and Fund Balances	\$ 8,120	,689 \$	\$ 8,319,063	\$	8,273,418

Oklahoma County Emergency Management

Mission: To set a standard of excellence in providing progressive and professional planning,

and cooperative and efficient service to the citizens of Oklahoma County, before,

during and after a major emergency or disaster.

Emergency Management is a department of the Board of County Commissioners. Oklahoma State Statutes pertaining to the implementation and operation of the county Office of Emergency Management include O.S. Title 63 § 683.2, 3, 11, 12, 17.

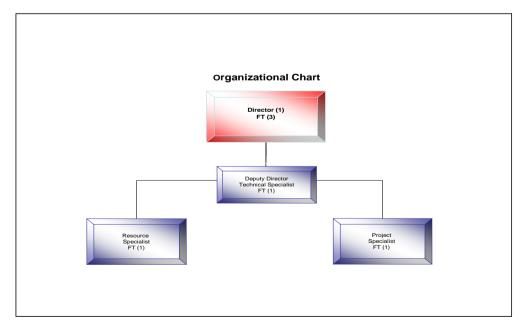
Emergency Management operations focus on four main aspects, those being mitigation, preparedness, response and recovery. While somewhat broad in scope, these areas actually require multiple specific tasks and operations. Striving to prevent or lessen the impact of a potentially disastrous event is the focus of mitigation, such as with the Crutcho Creek, Triple XXX, and Wilshire Bridge Projects. Preparedness efforts include detailed planning, education and exercise activities. Information is provided through the distribution of printed materials and multiple public education presentations and training sessions for a variety of groups and organizations. All individuals and groups are encouraged to plan and are assisted in the development of emergency plans to be utilized whether at home, work, or elsewhere. Oklahoma County Emergency Management also develops and maintains the comprehensive Oklahoma County Emergency Operation Plan, Hazard Mitigation Plan, and multiple other critical operations-related guides, and works to insure they are periodically reviewed and updated.

Response activities dictate 24-hour "readiness" and may require the use of specialized equipment and/or skills. Mobile communications units, weather monitoring capabilities and other resources are available at all times in support of any jurisdiction within the county and region. We additionally provide severe weather monitoring and warning capabilities both through the staffing of the Emergency Operation Center and by utilizing the Citizen Volunteer Team, trained to provide several essential services. Many county-owned fire department emergency response units, provided and partially maintained through the budgeting process by the County Commissioners, are also maintained within the county and coordinated by the Office of Emergency Management.

Recovery activities include working closely with FEMA, the Federal Small Business Administration and the Oklahoma Department of Emergency Management to secure reimbursement and other forms of assistance before, during and following a "declared" disaster. Additional recovery assistance is provided by helping citizens register for available benefits and through the coordination of post-disaster cleanup and restoration activities.

Accomplishments: Continued operations at the Regional Multi-Agency Coordination Center (4600 Martin Luther King) and at the Backup Emergency Operations Center (County Annex Bldg.), assisted with updating and coordination of multiple local and regional planning documents, support of multiple OK County Fire/Rescue Departments and associated emergency response activities. Continued enhancement and support of emergency communications capabilities for multiple departments and the region. Delivered and participated in multiple public education opportunities, work groups, local and regional committees, planning projects and exercises. Provided support and assistance at multiple emergency incidents and continue to coordinate the monthly Eastern Oklahoma County Fire Chiefs Meetings.

Objectives: Continued application of Hazard Mitigation planning and implementation strategies, continue to pursue opportunities to develop and implement Automatic Aid emergency procedures in eastern OK County. Continued enhancement of OK County Fire Task Force and Strike Team activities. Continued participation in multiple committees, workgroups, etc., both locally and throughout the state.



Oklahoma County Emergency Management

Funding Sources and Restrictions:

Emergency Management Fund O.S. Title 63 § 683.1

Revenues received from the Federal Emergency Management Agency for travel, operations, and capital items relating to the Emergency Management program.

Local Emergency Planning Committee HMEP Grant O.S. Title 27A § 4-2-103

Grant funds received from the U.S. Department of Transportation through the Oklahoma Department of Civil Emergency Management. Restricted for the LEPC for Hazardous Materials Emergency Planning activities.

Emergency Management Fund

O.S. Title 63 § 683.2, 3, 11, 12, 17

FEMA funds distributed through the Oklahoma Dept of Emergency Management to provide support to local Emergency Management programs under the FEMA Emergency Preparedness Grant Program

Statistical Section*:	Actual Activity FY 18/19	Current Activity FY 19/20	Projections for FY 20/21
Full-time employees	3	4	4
Part-time employees	1	0	0
Public education presentations	10	23	15
Staff training hours	394	244	275
Planning hours	300	350	250
Regional coordination hours	140	312	320

^{*}Planning & Coordination hours are approximations based on multiple meetings, sessions, etc.

					A	dopted and
Financial Information:	Actual		Projected	F	Estimated	
		FY 18/19	FY 19/20			FY 20/21
Sources:						
General Fund	\$	537,711	\$	563,140	\$	563,140
LEPC		9,618		9,618		9,618
Emergency Management Fund		577,162		601,113		677,097
Total Sources:	\$	1,124,491	\$	1,173,871	\$	1,249,856
Expenditures:	<u> </u>					
Salaries		200,574		242,406		242,406
Benefits		77,596		112,625		112,624
Travel		2,241		260		2,443
M&O		58,713		107,059		329,478
Capital		137,635		122,699		442,037
Total Expenditures	\$	476,758	\$	585,048	\$	1,128,988
Lapsed Funds		146,841		962		-
Restricted Fund Balance:						
LEPC		9,618		9,618		-
Emergency Management Fund		491,274		578,242		120,868
Total Expenditures, Lapse and Fund Balance	\$	1,124,491	\$	1,173,871	\$	1,249,856

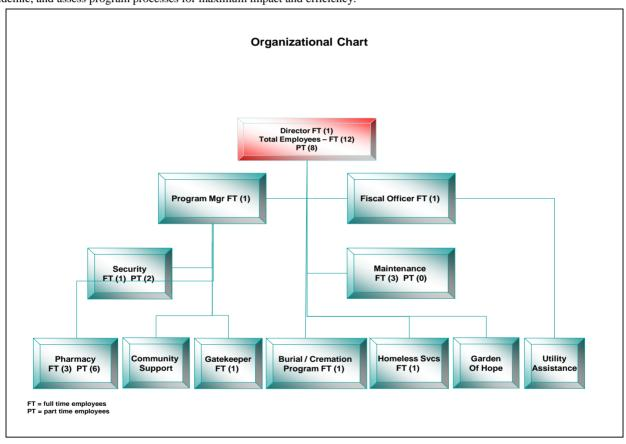
Social Services

Mission: Working toward a healthy, stable, and senior-friendly county.

Oklahoma County Social Services provides assistance to indigent, homeless, and older persons in Oklahoma County. We provide burial/cremation services under specific circumstances and have two pharmacies that provide prescription medications at no charge. The pharmacy also provides prescription medications to employees and retirees as a part of Oklahoma County's fringe benefits package. The department is involved in broad initiatives for seniors, homeless, and overall social service delivery methodology, and works with other agencies in the county to address identified needs for targeted populations.

Accomplishments - In 19-20, we continued partnership building in the social and senior services field and expanded our reach with homeless services, continued working on collective strategies for serving increased numbers of people in need, increased our pharmacy availability, and further strengthened the overall network of services through collaboration. We made adjustments to many processes to continue service delivery through the pandemic and will continue to asses and build on systematic strengths.

Objectives - In FY 20-21, we will continue building on the accomplishments of FY 19-20, and will change the delivery mechanism and scope of services previously provided under the Community Support program. We will capitalize on the efficiencies learned through the 2020 pandemic, and assess program processes for maximum impact and efficiency.



Social Services

Funding Sources and Restrictions:

Social Services will receive a grant from the Health Alliance for the Uninsured to provide pharmacy services to the free clinics in the downtown area.

Statistical Information:	Actual Activity FY 18/19		Current Activity FY 19/20		rojections for FY 20/21
Full-time Employees	12		13		17
Part-time Employees	17		8		9
Prescriptions Filled	11,666		9,278		12,000
Burial/Cremation Services	134		123		135
Utility Assistance	1,154		861		0
Community Support - Meals Served	218,000		135,053		tbd
Community Support - Rides Provided	80,100		16,445		tbd
Community Support - Emergency Shelter	67		68		tbd
Community Support - Total Care Visits	5,600		0		tbd
Community Support- Court Advocacy - Abused Children	1,200		464		tbd
Community Support-(Clothing Assistance - Foster Children	688		541	541 t	
Community Support-Neglected Kids Kept in School	150		333	tbd	
Community Support-Meals for Homeless Children	464		322	322	
Community Support-Domestic Shelter	549		427		tbd
	 FY 18/19]	FY 19/20		FY 20/21
Sources:					
General Fund	\$ 2,095,177	\$	2,291,649	\$	2,291,649
Expenditures:					
Salaries	696,822		803,999		807,386
Benefits	246,707		336,170		339,009
Travel	1,758		3,000		3,000
M&O	1,086,792		1,129,688		1,132,254
Capital	 7,603		10,000		10,000
Total Expenditures	\$ 2,039,682	\$	2,282,858	\$	2,291,649
Lapsed Funds	55,495		8,791		
Total Expenditures, Lapse and Fund Balances	\$ 2,095,177	\$	2,291,649	\$	2,291,649

Oklahoma County Engineering Department

Mission: To provide a strategy that will allow Oklahoma County to grow and prosper while

preserving and enhancing existing infrastructure and promote positive future

development within the unincorporated ares of Oklahoma County.

The function of the Engineering Department is to provide support and guidance to the Board of County Commissioners concerning infrastructure needs and roads and bridge construction/repair and to investigate and to answer any questions as they arise. The Engineering Department monitors county building construction projects and provides information to departments and to the State Auditor, upon request, on behalf of the Board of County Commissioners.

<u>Commissioners Support</u>: Development, negotiation, and maintenance of all architectural and engineering contracts for the county to provide assurance of quality services. Monitoring performance of all architectural and engineering contracts to assure compliance with specifications, public safety and to preserve the county's investment. Prepares, updates, and maintains master road and bridge long-range plans that may be required by other agencies to maximize the county's benefit of state and federal funds. Upon request, consults with Districts concerning roads and bridges to ensure that all roads and bridges are in good working order and meet state and county engineering standards.

Engineering Internal Departmental Support: Responsible for overall and general operations and conditions of all county operated property to lower operating costs and ensure a safe and pleasant work environment for employees and for the general public. Maintains and collects information relative to repair and construction of county property and assures a history and aids in future planning for expenditures.

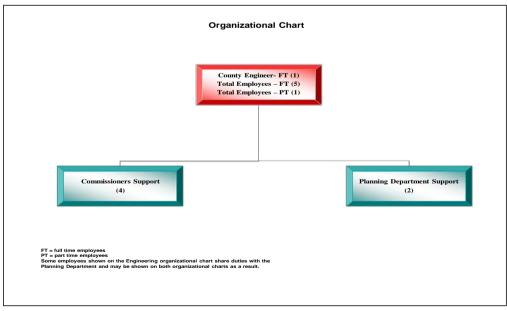
<u>Planning Department Support</u>: Responsible by Statute to provide professional engineering expertise and enforcement of regulations and codes for assurance of uniform growth of the county and in concert with the County Master Plan.

<u>Interface with Other Agencies</u>: Primary contact for consulting engineers, construction project engineers and professional and technical groups for assurance of uniform application of engineering principles. Co-ordinate with city, county, state, and federal agencies to assure the county is well informed of matters in which each entity is responsible.

Common Activity within all "Activities": Remain available to Commissioners, other Elected Officials, district road superintendents, Planning Department and the general public to address a myriad of subjects to assure satisfactory response to the citizenry.

Accomplishments 2019-2020: Crutcho Park Acquisition Program FEMA Phase 6 complete; FEMA Phase 7 underway; Multi-Jurisdictional Hazard Mitigation Plan Update continues; Dry Weather Screening of Waterways and Water Quality Testing of Chisolm Creek, Assist and advise County Capital Projects (Annex Space Utilization & TIF Funding, County Courthouse, Krowse Building, Jail Repairs, Juvenile Justice Repairs, Extension Building, etc.); Twenty-Seven active county road and bridge projects in design or construction (Waterloo Road Corridor Project; Luther Road Corridor Project, Covell Road Corridor Project); Various Bridge Replacement Projects located on Harrah Rd., Luther Rd., Waterloo Rd., and Hiwassee; etc.). Working with OTA to construct frontage roads along the new Northeast Oklahoma County Loop Turnpike. Working with FEMA for Hazard Mitigation Funds to reconstruct and stabilize Triple X Road and Wilshire Blvd.


Objectives 2020-2021: Involve major engineering initiatives which include but are not limited to - planning, organizing, implementing, directing and managing the efforts of the Engineering/Planning team that provides a complex variety of services which include roads and bridges, enforcement of planning procedures, and ensuring environmental compliance on county projects. Ongoing activities resulting from goal pursuit require enhancing customer service, open and clear communication with all participating departments, and organization of all current and upcoming projects.



Oklahoma County Engineering Department


Funding Sources and Restrictions: This department is fully funded by general fund appropriations.

		Actual	(Current	Pr	ojections
Statistical Information:	A	Activity	Activity			for
	F	Y 18/19	F	Y 19/20	F	Y 20/21
Full-time employees		4		5		5
Part-time employees		1		1		1
					Ad	opted and
Financial Information:		Actual	P	rojected	E	stimated
	F	Y 18/19	F	FY 19/20		Y 20/21
Sources:						
General Fund	\$	571,958	\$	607,364	\$	607,364
Expenditures:						
Salaries		344,996		375,064		375,064
Benefits		153,675		147,032		185,540
Travel		5,197		8,000		8,000
M&O		26,965		32,260		32,260
Capital		12,464		6,500		6,500
Total Expenditures	\$	543,298	\$	568,856	\$	607,364
Lapsed Funds		28,660		38,508		-
Total Expenditures, Lapse and Fund Balance	\$	571,958	\$	607,364	\$	607,364



Appendix





FUND LISTING Fiscal Year 2020-2021

GOVERNMENTAL FUNDS

General General Fund 1001 Special Revenue County Clerk's Lien Fee Fund 1150 Emergency Management Fund 1251
Court Services Fund 1260 Drug Court Fund. 1280 Drug Court Contribution Fund. 1281 Capital Projects **Debt Service** INTERNAL SERVICE FUNDS Worker's Compensation 4020

DEPARTMENT LISTING Fiscal Year 2020-2021

GENERAL FUND

General Government	.110
Commissioners	120
Assessor	130
Assessor Visual Inspection	140
Treasurer	150
Court Clerk	160
County Clerk	170
Excise & Equalization	180
County Audit	190
District Attorney – State	200
District Attorney – County	210
District Attorney – County Public Defender	230
Purchasing	240
Election Board	.250
Centralized HR/Health & Safety	.260
Employee Benefits Dept.	.265
TT	.270
Facilities Management	.280
Facilities Management – Custodial	.285
Planning Commission	.300
Court Services	.301
Coronavirus Relief (CARES Act)	
Sheriff Detention	.517
Sheriff Law Enforcement	.518
Juvenile Justice Detention	.525
Juvenile Justice Bureau	
Emergency Management	
Social Services	610
Free Fair	
Commissioners District 1	910
Commissioners District 2	920
Commissioners District 3	930
Engineer Economic Development	950
Leonomie Development	.,,,,

Summary Budget Expenditure Accounts

Salaries and Wages	51000
Fringe Benefits	
Travel	
Maintenance and Operation	54000
Capital Outlay	

				Vans &	Motorcycles	Trucks	Heavy
	Year	Total	Autos	Buses	Scooters	(Not Pickups)	Equipment
District #1	2019	69	14	1	0	22	30
	2020	66	12	1	0	22	31
District #2	2019	80	25	3	0	17	37
	2020	78	20	3	0	19	36
District #3	2019	73	18	2	0	19	38
	2020	75	17	2	0	20	36
Election Board	2019	3	0	2	0	1	0
	2020	3	0	2	0	1	0
Emergency Mgmt	2019	36	4	0	0	36	0
	2020	42	4	0	0	38	0
Facilities	2019	16	8	1	0	1	2
	2020	12	8	1	0	1	2
Juvenile	2019	14	12	2	0	0	0
	2020	14	12	2	0	0	0
MIS	2019	2	1	1	0	0	0
	2020	2	1	1	0	0	0
Sheriff	2019	326	252	23	15	14	7
	2020	270	209	25	15	14	7
Social Services	2019	3	1	1	0	0	1
	2020	3	1	1	0	0	1
Treasurer	2019	19	8	0	0	4	7
	2020	19	8	0	0	4	7
Total	2019	641	343	36	15	114	122
Total	2020	584	292	38	15	119	120